

# **HPE Eduction**

Software Version: 11.1.0 Windows and UNIX operating systems

User Guide

Document Release Date: June 2016 Software Release Date: June 2016

## **Legal Notices**

#### Warranty

The only warranties for Hewlett Packard Enterprise Development LP products and services are set forth in the express warranty statements accompanying such products and services. Nothing herein should be construed as constituting an additional warranty. HPE shall not be liable for technical or editorial errors or omissions contained herein.

The information contained herein is subject to change without notice.

#### **Restricted Rights Legend**

Confidential computer software. Valid license from HPE required for possession, use or copying. Consistent with FAR 12.211 and 12.212, Commercial Computer Software, Computer Software Documentation, and Technical Data for Commercial Items are licensed to the U.S. Government under vendor's standard commercial license.

#### **Copyright Notice**

© Copyright 2013-2016 Hewlett Packard Enterprise Development LP

#### **Trademark Notices**

Adobe™ is a trademark of Adobe Systems Incorporated.

Microsoft® and Windows® are U.S. registered trademarks of Microsoft Corporation.

UNIX® is a registered trademark of The Open Group.

This product includes an interface of the 'zlib' general purpose compression library, which is Copyright © 1995-2002 Jean-loup Gailly and Mark Adler.

### **Documentation Updates**

HPE Big Data Support provides prompt and accurate support to help you quickly and effectively resolve any issue you may encounter while using HPE Big Data products. Support services include access to the Customer Support Site (CSS) for online answers, expertise-based service by HPE Big Data support engineers, and software maintenance to ensure you have the most up-to-date technology.

#### To access the Customer Support Site

• go to https://customers.autonomy.com

The Customer Support Site includes:

- Knowledge Base. An extensive library of end user documentation, FAQs, and technical articles that is easy to navigate and search.
- Support Cases. A central location to create, monitor, and manage all your cases that are open with technical support.
- Downloads. A location to download or request products and product updates.
- Requests. A place to request products to download or product licenses.

#### To contact HPE Big Data Customer Support by email or phone

• go to http://www.autonomy.com/work/services/customer-support

### Support

The title page of this document contains the following identifying information:

- Software Version number, which indicates the software version.
- Document Release Date, which changes each time the document is updated.
- Software Release Date, which indicates the release date of this version of the software.

To check for recent updates or to verify that you are using the most recent edition of a document, visit the Knowledge Base on the HPE Big Data Customer Support Site. To do so, go to https://customers.autonomy.com, and then click **Knowledge Base**.

The Knowledge Base contains documents in PDF and HTML format as well as collections of related documents in ZIP packages. You can view PDF and HTML documents online or download ZIP packages and open PDF documents to your computer.

## About this PDF Version of Online Help

This document is a PDF version of the online help. This PDF file is provided so you can easily print multiple topics from the help information or read the online help in PDF format. Because this content was originally created to be viewed as online help in a web browser, some topics may not be formatted properly. Some interactive topics may not be present in this PDF version. Those topics can be successfully printed from within the online help.

# Contents

Chapter 1: Introduction to Eduction	11
About Eduction	11
Eduction Architecture	11
Eduction Components	
Common Use Scenarios	16
Eduction Concepts	17
Dictionaries	17
Grammars	17
Linguistic Sentiment Analysis	18
Perform Sentiment Analysis on Short Comments	
Components	
Extraction	
Results Relevance	
Case Sensitive Matches	
Case Insensitive Match Performance	
When to Configure Case Sensitivity	
Licenses	
Display License Information	
Configure the License Server Host and Port	
Revoke a Client License	
Troubleshoot License Errors	
Chapter 2: Eduction ACI Server	
Introduction to Eduction ACI Server	27
Command-Line Options	
Configuration File Settings	
Example Configuration File	
Lua Post-Processing	
Configure Post-Processing	
Methods and Parameters	35
Configure En Masse Scripting	
Example Scripts	
Checksum Validation	
Spanish Identity Card Number Validation	
Dutch Citizen Service Number Validation	
Geographical Co-ordinate Standardization	
Date and Time Standardization	
Server Actions	
GetStatus	
EduceFromText	
Example	
EduceFromFile	

Example RedactFromText	
Example	
RedactFromFile	
Example	
Select Entities at Runtime	
Chapter 3: edktool Command-Line Tool	43
About edktool	43
Wildcard Expressions in edktool	43
edktool Syntax	
edktool Options	
Compile	
List	
Permissions	47
Generate	
Assess	
Extract	49
Redact Extraction Results	
Measure	51
Help	52
Plaintext Grammar File Format	
Command-Line Examples	52
Compile Grammars	52
List Entities	52
Extract Entities	52
Measure Accuracy	53
Run Assessments	53
Configuration Files for Eduction Settings	
Define Eduction Settings in the .CFG Configuration File	54
Modify Configuration Parameter Values	55
Enter Boolean Values	55
Enter String Values	55
Sample Configuration File	56
Define Eduction Settings in the XML Configuration File	
Eduction Parameters	60
Eduction Parameters	
	60
AllowDuplicates	
AllowDuplicates AllowMultipleResults	60
AllowDuplicates AllowMultipleResults Example	60 61
AllowDuplicates AllowMultipleResults Example AllowOverlaps	60 61 62
AllowDuplicates AllowMultipleResults Example AllowOverlaps CaseNormalization	60 61 62 62
AllowDuplicates AllowMultipleResults Example AllowOverlaps CaseNormalization CaseNormalization	60 61 62 63
AllowDuplicates AllowMultipleResults Example AllowOverlaps CaseNormalization CaseNormalization CaseSensitiveFieldName	
AllowDuplicates AllowMultipleResults Example AllowOverlaps CaseNormalization CaseSensitiveFieldName CJKNormalization	60 61 62 63 63 64

EntityAdvancedFieldN	65
EntityComponentFieldN	66
EntityFieldN	67
EntityN	67
EntityMatchRangeN	68
EntityMinScoreN	69
EntitySearchFieldsN	69
EntityZoneN	70
LanguageDirectory	71
Locale	71
MatchCase	71
MatchWholeWord	72
MaxEntityLength	72
MaxMatchesPerDoc	73
NonGreedyMatch	73
NumTasks	74
OutputScores	74
ProcessEnMasse	74
RedactedOutput	75
RedactionOutputString	76
RedactionReplacementCharacter	76
ResourceFiles	76
Script	77
SearchFields	77
SuppressMatchLogging	78
TangibleCharacters	78
TaskN	79
TokenWithPunctuation	79
ZoneEndN	80
ZoneStartN	80
Configuration Parameters Used by edktool Only	81
EnableComponents	81
OutputSimpleMatchInfo	81
Match Validity	
Order of Returned Matches	82
Chapter 4: Standard Grammars	83
File Names	
Sentiment Grammars	
Polarity Scoring	
Verb Sentiment Transitivity	
Place Name Disambiguation	
Standard Grammar – Compiled	
A	
В	
C	
D	

Ε	
G	
н	
I	
J	
L	
Μ	
N	
0	
Ρ	
S	
Τ	241
U	
Standard Grammar – Source	251
Chapter 5: Grammar Reference	257
Create and Edit Grammar Files	
Compile Grammars	
•	
Eduction Grammar Syntax	
<grammars></grammars>	
<include></include>	
<publish></publish>	
<grammar></grammar>	
<extem></extem>	
<entity></entity>	
<entry></entry>	
<headword></headword>	
<synonym></synonym>	
<pattern></pattern>	
Regular Expressions	
Operators	
Quantifiers	
Metacharacters	
Extensions	
Token Properties	
Example Grammar Files	
grammar.xml	
grammar_include.xml	
Example Grammar File to Match Months	
•	
Simplified Grammar File Containing a Dictionary of Place Names	
Simplified Grammar File Containing Patterns to Match Times of Day	
Eduction Grammar DTD	
Appendix 1: Eduction Lua Methods Reference	
addComponent	
Syntax	
Arguments	
Returns	

getComponent	276
Syntax	276
Arguments	277
Returns	277
getComponentCount	
Syntax	
Returns	
getEntityName	
Syntax	
Returns	
getMatchedText	
Syntax	
Returns	
getName	
Syntax	
Returns	
getOffset	
Syntax	
Returns	
getOffsetLength	
Syntax	
Returns	
getOutputText	
Syntax	
Returns	
getScore	
-	
Syntax	
Returns	
getText	
Syntax	
Returns	
setEntityName	
Syntax	
Arguments	
Returns	
,	
5	281
Returns	
setName	
Syntax	
Arguments	
	281
	281
Syntax	281
Arguments	281

Returns	
setOffsetLength	
Syntax	
Arguments	
Returns	
setOutputText	
Syntax	
Arguments	
Returns	
setScore	
Syntax	
Arguments	
Returns	
setText	
Syntax	
Arguments	
Returns	
Glossary	
Send Documentation Feedback	

User Guide

## Chapter 1: Introduction to Eduction

This section introduces Eduction components and concepts.

- "About Eduction"
- "Eduction Architecture"
- "Eduction Components"
- "Common Use Scenarios"
- "Eduction Concepts"

## **About Eduction**

Eduction is a tool that you can use to identify and extract an *entity* (a word, phrase, or block of information) from text, based on a *pattern* you define. The entities are contained inside *grammar* files.

Eduction includes standard grammar files, which allow you to quickly and easily extract commonly sought entities, such as social security numbers, names, telephone numbers, addresses, and so on.

Eduction also contains sentiment grammar files that enable you to identify positive or negative sentiments in text.

## **Eduction Architecture**

Figure 1 shows the basic Eduction architectural flow for extracting entities from a document when Eduction is used with IDOL. For information about the individual components for Eduction, see "Eduction Components" on page 15.

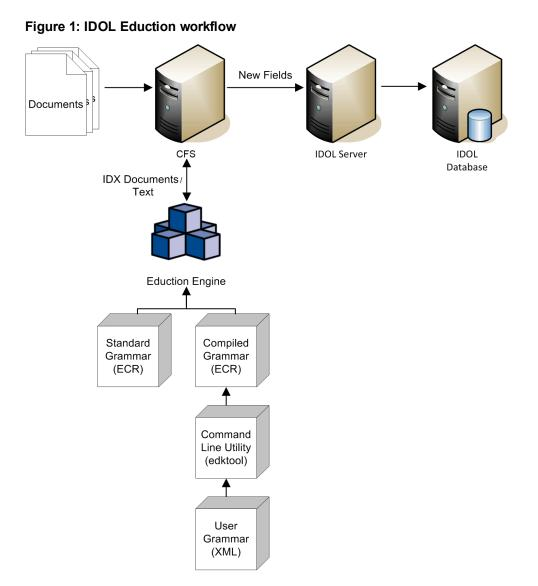


Figure 2 shows the Eduction components used when programming with the Eduction SDK. For information about the individual components for Eduction, see "Eduction Components" on page 15.

#### Figure 2: Eduction SDK workflow

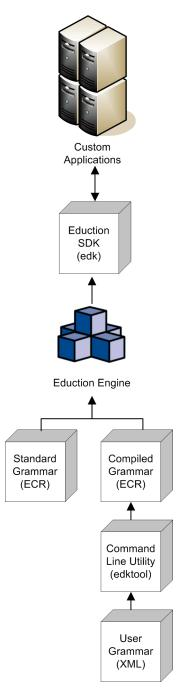


Figure 3 shows how you can perform extraction by using the Eduction grammar and the Eduction ACI server. For information about the individual components for Eduction, see "Eduction Components" on page 15.

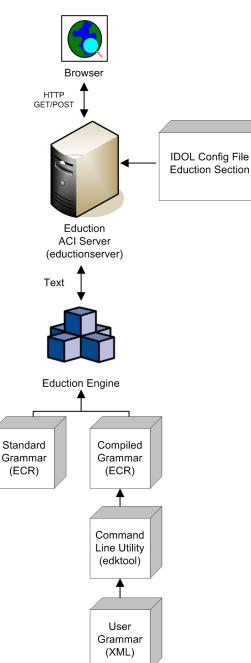
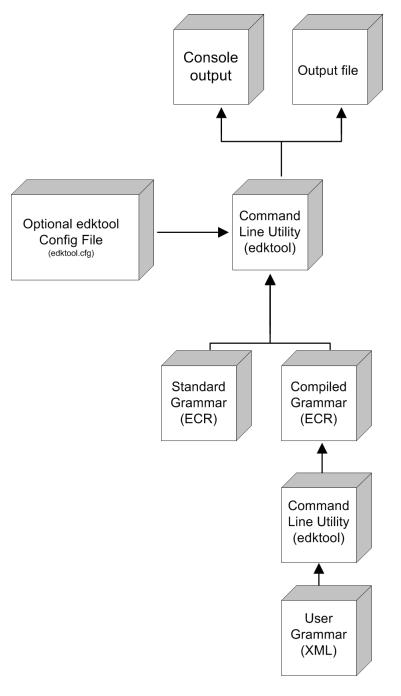


Figure 3: Extraction using the Eduction ACI Server

Figure 4 shows the workflow if you want to use the edktool command-line tool to compile and test grammar files, list entities, extract entitles, and so on. For more information see "edktool Command-Line Tool" on page 43.

#### Figure 4: edktool workflow



## **Eduction Components**

Eduction consists of the following components:

• Eduction Engine. The core logic in Eduction that supports the extraction of predefined entities from text, using Eduction grammar files compiled from XML source.

- **Command-line tool (edktool)**. edktool compiles grammar files, performs extraction from the command line, lists entities in a grammar file, and tests the accuracy of the extraction. See "edktool Command-Line Tool" on page 43. A separate edktool.cfg configuration file contains edktool settings.
- Standard grammars. A collection of ECR grammar files covering commonly sought entities such as Social Security numbers, postal addresses, telephone numbers, people names, and so on. See "Standard Grammars" on page 83.

You can license standard grammar files by category and by language, so that it is possible to be licensed for any combination of category (for example, sentiment, place, or person) and language.

The license is now required when using edktool to compile any grammar files that use the standard grammars as resources, as well as for extraction.

- User grammar. XML files created by the user that describe entities that can locate patterns in text using the Eduction grammar language. See "Grammar Reference" on page 257.
- Eduction tasks in CFS. You can use the Connector Framework Server (CFS) to manipulate and enrich documents in a variety of ways, including performing Eduction on document fields, using Lua scripts to run Eduction processing and post-processing tasks, and redacting information in documents. For more information, see the *Connector Framework Server Administration Guide*.
- Eduction SDK. This is the C and Java programming interface for Eduction.

For information on the IDOL configuration file for the ACI server, see "Eduction ACI Server" on page 27.

- Eduction ACI server (eductionserver). This component is a stand-alone Eduction server, included in the SDK and typically used with the LSA grammar to identify sentiment in passages of text. The eductionserver.cfg configuration file contains the settings for the Eduction server.
- \* Not all distributions of Eduction contain this component.

## **Common Use Scenarios**

The following scenarios describe possible use cases for Eduction:

- Use edktool to compile grammars, and test extraction on IDX, XML, or plain text documents.
- Use the Eduction ACI server from a browser to identify employee names in a document.
- Use Eduction to extract and compile a list of product names or company names from your data.
- Use Eduction as a preprocessing tool to automatically extract entities from your documents and add them as metadata to your documents before indexing.
- Use Eduction to extract common search phrases from documents before indexing, and tag the documents with this data.
- Set up an Eduction task to extract different parts of your documents to different fields. For example, if your documents are letters, you can extract the name, address, and date from each document into predefined fields.
- Use Eduction to extract information from the results of Optical Character Recognition.
- Use the redaction feature to conceal sensitive information in your output, so that you can conform to data protection standards and use your records for multiple purposes.

The Eduction architecture supports the extraction of:

- common entities, including place, personal names, and companies.
- any basic entities you define using dictionaries or grammars.
- complex entities you define (facts, events, relationships, and so on).

## **Eduction Concepts**

This section introduces some of the Eduction concepts and terminology used throughout this guide.

Dictionaries	17
Grammars	
Linguistic Sentiment Analysis	
Perform Sentiment Analysis on Short Comments	
Components	
Extraction	
Results Relevance	
Case Sensitive Matches	21
Case Insensitive Match Performance	
When to Configure Case Sensitivity	
Licenses	
Display License Information	23
Configure the License Server Host and Port	24
Revoke a Client License	24
Troubleshoot License Errors	

## **Dictionaries**

In Eduction, a *dictionary* is a file that provides a vocabulary for a simple entity, such as cities or countries. The dictionaries are organized by a list of headwords (simple or compound). Each headword can also have a set of associated words called *synonyms*. Eduction uses the dictionary to scan a document and extract the defined entities that match the search pattern.

Dictionaries are written in XML and included in a grammar file.

### Grammars

A *grammar* is a file that provides rules for complicated entities such as URLs or postal addresses. The entities can be recursively defined. Rules can refer to entities in external grammars and dictionaries. Eduction uses the grammar to scan a document and extract the defined entities that match the search pattern.

The pattern can be a dictionary of names such as people or places, or the pattern can describe what the sequence of text looks like without having to list it explicitly, for example, a telephone number, or a time.

Grammars are written in XML and the regular expression format. Eduction supports context-free grammars.

Eduction also allows you to extend existing grammars, and to author new ones, either from scratch or by referencing existing entities. For more information about how and when to extend your grammars, and how to improve the recall of your grammar files, refer to *IDOL Expert*.

## **Linguistic Sentiment Analysis**

The sentiment analysis grammar files contain dictionaries of types of word (for example, positive adjective, negative noun, neutral adverb, and so on), and patterns that describe how to combine these dictionaries to form positive and negative phrases.

For example, you could run sentiment extraction using the English sentiment grammar file (sentiment\_ eng.ecr), with the following hotel review as the input file:

The room was nice enough, with a plug in radiator, tv with an English news channel, hot shower, comfy bed. The receptionist we first dealt with was miserable and rude, and just grunted at us and rolled her eyes because we were too early for check in having just got off the morning train from Khabarovsk. Fortunately, a younger receptionist with a nice smile appeared, spoke to us helpfully suggesting a few cafes nearby to pass some time, and we tried to forget about the other woman. Breakfast is terrible. Unidentifiable cordials, gloomy porridge, bread rolls filled with things you don't expect for breakfast, like potato, egg and dill. Don't come here for the breakfast, but for the cost of the room in a city like Vladivostok, the hotel is still decent value for money.

The following is a sample of the output that this produces:

```
<?xml version="1.0" encoding="UTF-8"?>
  <MATCHLIST>
    <DOCUMENT Type="IDOL IDX" ID="Unknown">
      <FIELD Name="DRECONTENT">
        <FIELD INSTANCE Value="1">
          <MATCH EntityName="sentiment/positive/eng" Offset="7" OffsetLength="5"</pre>
          Score="1.05" NormalizedTextSize="17" NormalizedTextLength="17"
          OriginalTextSize="17" OriginalTextLength="17">
            <ORIGINAL_TEXT>The room was nice</ORIGINAL_TEXT>
            <NORMALIZED_TEXT>The room was nice</NORMALIZED_TEXT>
            <COMPONENTS>
              <COMPONENT Name="TOPIC" Text="The room" Offset="0"
              OffsetLength="0" TextSize="8" TextLength="8"/>
              <COMPONENT Name="SENTIMENT" Text="nice" Offset="13"
              OffsetLength="13" TextSize="4" TextLength="4"/>
            </COMPONENTS>
          </MATCH>
          <MATCH EntityName="sentiment/negative/eng" Offset="494"
          OffsetLength="492" Score="1.2" NormalizedTextSize="21"
          NormalizedTextLength="21" OriginalTextSize="21"
          OriginalTextLength="21">
```

```
<ORIGINAL_TEXT>Breakfast is terrible</ORIGINAL_TEXT>
<NORMALIZED_TEXT>Breakfast is terrible</NORMALIZED_TEXT>
<COMPONENTS>
<COMPONENT Name="TOPIC" Text="Breakfast" Offset="0"
OffsetLength="0" TextSize="9" TextLength="9"/>
<COMPONENT Name="SENTIMENT" Text="terrible" Offset="13"
OffsetLength="13" TextSize="8" TextLength="8"/>
</COMPONENTS>
</MATCH>
</FIELD_INSTANCE>
</MATCHLIST>
```

The following example configuration shows the recommended usage:

```
[Eduction]
ResourceFiles=grammars/sentiment_eng.ecr
// Note: replace sentiment_eng.ecr by sentiment_user_eng.ecr if using user
modification
```

```
// standard entities for all sentiment analysis in English:
Entity0=sentiment/positive/eng
Entity1=sentiment/negative/eng
EntityField0=POSITIVE_VIBE
EntityField1=NEGATIVE_VIBE
EntityComponentField0=TOPIC,SENTIMENT
EntityComponentField1=TOPIC,SENTIMENT
```

```
// some invalid matches are given very low scores so that we can filter them out:
MinScore=0.1
```

```
// for extraction of Twitter handles, hashtags and emoticons:
TangibleCharacters=@#:;
```

```
// for displaying metadata:
OutputScores=True
OutputSimpleMatchInfo=False
EnableComponents=True
```

For more information on the sentiment analysis grammar files, how to adjust the sentiment analysis by extending the grammars, and the features that the sentiment grammars support, refer to *IDOL Expert*.

#### Perform Sentiment Analysis on Short Comments

The standard sentiment analysis grammars are designed for high precision. For some sources of short comment data, such as YouTube comments, no positive or negative matches are found in some documents despite sentiment clearly being expressed.

If recall with the full sentiment\_eng.ecr grammar file is too low, and your documents are generally short comments, use sentiment\_basic\_eng.ecr to extract additional matches. This grammar

contains carefully-selected lists of positive and negative terms that help determine the sentiment of a document in which sentiment\_eng.ecr found no matches.

sentiment\_basic\_eng.ecr contains terms in title case, but research shows that for most data these impair recall, so these are given a lower score. HPE recommends that you set EntityMinScoreN to 0.4 to filter out these terms unless you need them.

sentiment\_basic\_eng.ecr does not expose TOPIC or SENTIMENT components, and does not use scores to reflect strength or reliability of polarity. The following additional example configuration shows the recommended usage:

```
[Eduction]
ResourceFiles=grammars/sentiment_eng.ecr,grammars/sentiment_basic_eng.ecr
// optional further layer of analysis for very short documents:
Entity2=sentiment/basic_positive/eng
Entity3=sentiment/basic_negative/eng
EntityField2=BASIC_POSITIVE_VIBE
EntityField3=BASIC_NEGATIVE_VIBE
// remove this setting to include basic matches in titlecase - this is not
recommended because on most data it decreases precision:
EntityMinScore2=0.4
EntityMinScore3=0.4
```

### Components

Some of the standard grammar files contain *components*, which enable you to extract attributes from matched phrases, such as topic, subject, and positive or negative sentiments. The attributes are called components because they are the components of a single match.

For example, if you used sentiment analysis to match the phrase *Their service is fantastic* as conveying positive sentiment, you can then use components to identify *service* as the subject matter, and *fantastic* as the adjective that describes the subject (note that the sentiment is not necessarily an adjective in all cases). You can also set up components when you write your own custom grammar files.

```
Note: sentiment_basic_eng.ecr does not support the TOPIC or SENTIMENT components.
```

For more information on how to configure and define components in your grammar files, and when to use them, refer to *IDOL Expert*.

#### **Related Topics**

- "Configuration Parameters Used by edktool Only" on page 81
- "EntityComponentFieldN" on page 66

### Extraction

Eduction extracts entities from documents based on the rules you have created in your dictionaries and grammars. Eduction can output files in multiple formats using edktool.

For each nominated field in a document, Eduction identifies each instance of the requested entity. Eduction returns an XML list of matches, or adds the matches to the source document as new fields. Eduction can also identify components of an entity match, such as:

- the parts of a social security number or phone number.
- a confidence score for the accuracy of the match.

## **Results Relevance**

Eduction returns entities based on the extraction rules from the grammars and dictionaries. Eduction provides a test mode to measure extraction relevance *precision* and *recall*. Precision and recall are based on the comparison between human-marked results and engine-marked results. The following terms describe result relevance as used in Eduction.

- **True Positives** (TP). Human-marked results that are also marked by the engine. These results specify that an entity returned by the engine has also been marked as true by the person marking the document.
- False Positives (FP). Engine-marked results that are not marked by a human. These results specify that an entity returned by the engine has not been marked as true by the person marking the document.
- **True Negatives** (TN). Results that are not marked either by the person marking the document, or the engine.
- False Negatives (FN). Human-marked results that are not marked by the engine. These results specify that an entity not returned by the engine has been marked as true by the person marking the document.

From these relevance terms, you can determine precision and recall as follows:

• Recall is the percentage of true relevant entities that are extracted by an extraction rule, that is,

TP / (TP + FN) \* 100

• Precision is the percentage of extracted entities that are true entities, that is,

TP / (TP + FP) \* 100

## **Case Sensitive Matches**

You can configure Eduction to match characters case sensitively or case insensitively. By default, it is case sensitive, which has better performance.

The simplest way to match case insensitively is to disable the MatchCase configuration parameter (set the parameter to False in the configuration file). Alternatively, if you are creating your own custom XML grammar files, you can configure individual grammars, entities, and entries individually to be case sensitive or insensitive. If you configure case sensitivity at a lower level, it overrides the higher level settings. Additionally, if you reference the entity in another entity, it maintains its own case sensitivity setting.

Most entities in the standard grammars do not have case sensitivity set explicitly, giving you the flexibility to use case sensitivity as required in your grammars.

Note: If you design an entity for case-insensitive matching, it is important that entries in the entity

have a consistent case style to ensure that all matches are extracted correctly. You should use all lower case, all upper case, or all initial capitals, but not a mixture. Eduction uses an optimization technique for case insensitive matching that might not extract every possible match if the entity is not defined consistently.

#### **Case Insensitive Match Performance**

Case sensitive matching generally has better performance than case insensitive matching. If you require case insensitive matching, you can use case normalization to give the same performance as case-sensitive matching.

When you want to use case normalization:

- Do not set case sensitivity explicitly in grammars and entities.
- Set the MatchCase configuration parameter to True.
- Create all entries in your entities in either all lower case, or all upper case.
- Set CaseNormalization to:
- LOWER if all your entities are lower case
- UPPER if all your entities are upper case.

Eduction normalizes the input data accordingly before the (case sensitive) matching. This process means that both your input and grammars are all in the same case, so the matching is effectively case insensitive, with the performance benefits of case sensitive matching.

#### When to Configure Case Sensitivity

HPE recommends that you always create and use Eduction grammars that allow you to do case sensitive matching, because it has better performance. Most of the standard grammars come with entities using common and appropriate case styles. Some also have different entities for different case styles. If your data uses a consistent case, it is unlikely that you need to use case insensitive matching.

#### **Related Topics**

- "CaseNormalization" on page 62
- "MatchCase " on page 71

#### Licenses

To use HPE IDOL solutions, you must have a running HPE License Server, and a valid license key file for the products that you want to use. Contact HPE Big Data Support to request a license file for your installation.

License Server controls the IDOL licenses, and assigns them to running components. License Server must run on a machine with a static, known IP address, MAC address, or host name. The license key file is tied to the IP address and ACI port of your License Server and cannot be transferred between machines. For more information about installing License Server and managing licenses, see the *License Server Administration Guide*.

When you start Eduction, it requests a license from the configured License Server. You must configure the host and port of your License Server in the Eduction configuration file.

You can revoke the license from a product at any time, for example, if you want to change the client IP address or reallocate the license.

Caution: Taking any of the following actions causes the licensed module to become inoperable.

You must not:

- Change the IP address of the machine on which a licensed module runs (if you use an IP address to lock your license).
- Change the service port of a module without first revoking the license.
- Replace the network card of a client without first revoking the license.
- Remove the contents of the license and uid directories.

All modules produce a license.log and a service.log file. If a product fails to start, check the contents of these files for common license errors. See "Troubleshoot License Errors" on page 25.

#### **Display License Information**

You can verify which modules you have licensed either by using the IDOL Admin interface, or by sending the LicenseInfo action from a web browser.

To display license information in IDOL Admin

• In the Control menu of the IDOL Admin interface for your License Server, click Licenses.

The Summary tab displays summary information for each licensed component, including:

- The component name.
- The number of seats that the component is using.
- The total number of available seats for the component.
- (Content component only) The number of documents that are currently used across all instances
  of the component.
- (Content component only) The maximum number of documents that you can have across all instances of the component.

The Seats tab displays details of individual licensed seats, and allows you to revoke licenses.

#### To display license information by sending the LicenseInfo action

• Send the following action from a web browser to the running License Server.

http://LicenseServerHost:Port/action=LicenseInfo

#### where:

*LicenseServerHost* is the IP address of the machine where License Server resides.

Port is the ACI port of License Server (specified by the Port parameter in the [Server] section of the License Server configuration file).

In response, License Server returns the requested license information. This example describes a license to run four instances of IDOL Server.

```
<?xml version="1.0" encoding="UTF-8" ?>
<autnresponse xmlns:autn="http://schemas.autonomy.com/aci/">
  <action>LICENSEINFO</action>
  <response>SUCCESS</response>
  <responsedata>
    <LicenseDiSH>
      <LICENSEINFO>
        <autn:Product>
          <autn:ProductType>IDOLSERVER</autn:ProductType>
          <autn:TotalSeats>4</autn:TotalSeats>
          <autn:SeatsInUse>0</autn:SeatsInUse>
        </autn:Product>
      </LICENSEINFO>
    </LicenseDiSH>
  </responsedata>
</autnresponse>
```

#### Configure the License Server Host and Port

Eduction is licensed through HPE License Server. In the Eduction configuration file, specify the information required to connect to the License Server.

#### To specify the license server host and port

- 1. Open your configuration file in a text editor.
- 2. In the [License] section, modify the following parameters to point to your License Server.

LicenseServerHost The host name or IP address of your License Server.

LicenseServerACIPort The ACI port of your License Server.

For example:

[License]
LicenseServerHost=licenses
LicenseServerACIPort=20000

3. Save and close the configuration file.

#### **Revoke a Client License**

After you set up licensing, you can revoke licenses at any time, for example, if you want to change the client configuration or reallocate the license. The following procedure revokes the license from a component.

#### To revoke a license

- 1. Stop the HPE solution that uses the license.
- 2. At the command prompt, run the following command:

InstallDir/ExecutableName[.exe] -revokelicense -configfile cfgFilename

This command returns the license to the License Server.

You can send the LicenseInfo action from a web browser to the running License Server to check for free licenses. In this sample output from the action, one IDOL Server license is available for allocation to a client.

```
<autn:Product>
<autn:ProductType>IDOLSERVER</autn:ProductType>
<autn:Client>
<autn:IP>192.123.51.23</autn:IP>
<autn:ServicePort>1823</autn:ServicePort>
<autn:IssueDate>1063192283</autn:IssueDate>
<autn:IssueDateText>10/09/2003 12:11:23</autn:IssueDateText>
</autn:Client>
<autn:TotalSeats>2</autn:TotalSeats>
<autn:SeatsInUse>1</autn:SeatsInUse>
</autn:Product>
```

### **Troubleshoot License Errors**

The table contains explanations for typical licensing-related error messages.

License-related error messages

Error message	Explanation
Error: Failed to update license from the license server. Your license cache details do not match the current service configuration. Shutting the service down.	The configuration of the service has been altered. Verify that the service port and IP address have not changed since the service started.
Error: License for <i>ProductName</i> is invalid. Exiting.	The license returned from the License Server is invalid. Ensure that the license has not expired.
Error: Failed to connect to license server using cached licensed details.	Cannot communicate with the License Server. The product still runs for a limited period; however, you should verify whether your License Server is still available.
Error: Failed to connect to license server. Error code is SERVICE: <i>ErrorCode</i>	Failed to retrieve a license from the License Server or from the backup cache. Ensure that your License Server can be contacted.
Error: Failed to decrypt license keys. Please contact Autonomy support. Error code is SERVICE: <i>ErrorCode</i>	Provide HPE Big Data Support with the exact error message and your license file.

License-related error messages, continued

Error message	Explanation
Error: Failed to update the license from the license server. Shutting down	Failed to retrieve a license from the License Server or from the backup cache. Ensure that your License Server can be contacted.
Error: Your license keys are invalid. Please contact Autonomy support. Error code is SERVICE: <i>ErrorCode</i>	Your license keys appear to be out of sync. Provide HPE Big Data Support with the exact error message and your license file.
Failed to revoke license: No license to revoke from server.	The License Server cannot find a license to revoke.
Failed to revoke license from server LicenseServer Host:LicenseServerPort. Error code is ErrorCode	Failed to revoke a license from the License Server. Provide HPE Big Data Support with the exact error message.
Failed to revoke license from server. An instance of this application is already running. Please stop the other instance first.	You cannot revoke a license from a running service. Stop the service and try again.
Failed to revoke license. Error code is SERVICE: <i>ErrorCod</i> e	Failed to revoke a license from the License Server. Provide HPE Big Data Support with the exact error message.
Your license keys are invalid. Please contact Autonomy Support. Error code is ACISERVER: <i>ErrorCod</i> e	Failed to retrieve a license from the License Server. Provide HPE Big Data Support with the exact error message and your license file.
Your product ID does not match the generated ID.	Your installation appears to be out of sync. Forcibly revoke the license from the License Server and rename the license and uid directories.
Your product ID does not match this configuration.	The service port for the module or the IP address for the machine appears to have changed. Check your configuration file.

## **Chapter 2: Eduction ACI Server**

This section describes the Eduction ACI Server.

- "Introduction to Eduction ACI Server"
- "Command-Line Options"
- "Configuration File Settings"
- "Lua Post-Processing"
- "Server Actions"

## Introduction to Eduction ACI Server

The Eduction ACI Server is a standalone server based upon the HPE ACI server. The Eduction Server processes UTF-8 encoded text, matching upon entities defined in Eduction grammars. Results return as XML, with tags in the HPE ACI hierarchy. You define the grammars to load and the entities to match on using a configuration file. Every time you send a query, the server creates a new engine with the grammars and entities that you specified.

You can make requests from a browser or ACI client. Browsers can make requests to process small amounts of text using an HTTP GET request, or larger amounts using an HTTP POST request.

You can specify configuration settings as query parameters to override the settings in the configuration file for individual queries. See "Select Entities at Runtime" on page 40 for more information.

## **Command-Line Options**

Options	Description	
-version	Displays the program version. This option must be the only argument. The program ends after the version information is displayed.	
directory	Sets the working directory. The Eduction ACI server starts from this directory. All other arguments used in the command line are relative to this directory.	
-configfile <i>file</i>	Sets the configuration file name. This option overrides the default configuration file name of eductionserver.cfg.	
- revokelice nse	Revokes a lock on the Eduction license from the HPE License Server.	
-install	Installs Eduction as a service (Windows only). Syntax:	
	-install [-start auto manual disabled] [-username username] [- password password]	

Usage: eductionserver [options]

Options	Description
The -start option allows you to specify the startup mode. By default, it is automatic. If you do not supply a user name and password, Eduction runs under a local account.	
-uninstall	Uninstalls the Eduction service.

**Note:** Options are case sensitive.

**Note:** On Linux, the ACI server requires the C++ library, libstdc++.so. To ensure the server can locate the required library, set the Library Path:

```
setenv LD_LIBRARY_PATH bin:$LD_LIBRARY_PATH
```

## **Configuration File Settings**

The Eduction ACI Server requires a configuration file, which identifies settings required for the server to run. The default configuration file is eductionserver.cfg. You can change the configuration file by using command-line options. See "Command-Line Options" on the previous page.

See "Eduction Parameters" on page 58 for more information.

**Note:** Some configuration settings affect extraction speed, for example MatchCase, MatchWholeWords, AllowOverlaps, and NonGreedyMatch. For more information on factors that can affect Eduction performance, refer to *IDOL Expert*.

Eduction ACI Server Configuration Parameters	
Required Parameters	
[License]	
LicenseServerHost=IP address	The IP address where the License server is running. If you use LicenseServerHost, you must also specify LicenseServerACIPort. If you do not specify these parameters, you must use Key and Holder.
LicenseServerACIPort= <i>port</i>	The port on the machine where the IDOL License server is running. If you use LicenseServerACIPort, you must also specify LicenseServerACIHost. If you do not specify these parameters, you must use Key and Holder.
Key=LicenseKey	The license key string. If you use Key, you must also set Holder. If you do not specify these parameters, you must use LicenseServerHost and LicenseServerACIPort.
Holder=LicenseKeyHolder	The holder of the license key string. This value is a multipart

Eduction ACI Server Configurat	tion Parameters
	string, which describes a group, machine, and MAC address. If you use Holder, you must also set Key. If you do not specify these parameters, you must use LicenseServerHost and LicenseServerACIPort.
[Server]	
Port= <i>Port</i>	The port on which the Eduction ACI Server listens for requests.
[Eduction]	
ResourceFiles=GrammarFile [,GrammarFile2]	The name of one or more Eduction grammar files to load. The grammar files contain the entities to use to match text.
	You can specify multiple grammar names as a comma- separated list, by using wildcard expressions, or by specifying a comma-separated list of multiple wildcard expressions. There must be no space before or after a comma.
	<b>Note:</b> Because all entities loaded to an engine must have unique names, you must not load the same grammar file more than once.
EntityN=entity	The name of an Eduction entity, contained in the loaded grammar files. When you pass text to Eduction, it matches on the entity.
	<i>N</i> must start at zero, and increase by one for each entity you list. For example, Entity0, Entity1, and so on.
	This parameter supports wildcard expressions.
	Note: All entities must have unique names.
Recommended Parameters	
[Logging]	
LogLevel=LogLevel	The level of details for logging. The options are Full, Normal, Warning, Error, and Always. The default value is Normal.
[Server]	
Threads=ACIThreads	The number of threads that can accept concurrent Eduction ACI server requests. The default value is 10.
[Eduction]	
AllowDuplicates	A list of IDOL fields in which to allow duplicate entities. You can enter multiple fields separated by a comma.

Eduction ACI Server Configuration Parameters		
AllowMultipleResults	Set this parameter to All or True to allow Eduction to return multiple matches starting at the same offset.	
	Set this parameter to No or False to allow Eduction to return only one match starting at each offset.	
	Set this parameter to OnePerEntity to allow Eduction to return up to one match starting at the same offset per entity.	
AllowOverlaps=[False True]	Whether to allow Eduction to return more than one match when multiple matches involve overlapping text.	
CaseNormalization= [Upper Lower]	Converts the case of incoming text to all uppercase or all lowercase. By default, Eduction does not perform any case conversions.	
CaseSensitiveFieldName	Whether to preserve the case sensitivity of configured field names. By default, the Eduction module converts all field names to uppercase when it produces matches. Set this parameter to True to preserve the case of the field names. This option makes field names case sensitive.	
CJKNormalization	Whether to normalize Chinese, Japanese, and Korean data before extraction. Set this parameter to one of the following:	
	• Kana	
	• OldNew	
	<ul><li>Number</li><li>HWNum</li></ul>	
	• HWAlpha	
	• SimpChi	
	• FWJamo	
	See "CJKNormalization " on page 63 for more information.	
Databases	The names of the databases to which a document belongs. Eduction runs only on documents that belong to the comma- separated list of databases. If you do not list databases, Eduction is run on documents from all databases.	
EnableComponents=[False True]	Whether to output component details in the match results, when grammars define components in an entity.	
	This parameter is used by edktool only, and is ignored by Eduction.	
EnableUniqueMatches	Whether to return only unique matches in each document. If you set this parameter to True, Eduction returns a single occurrence of a particular value. If the same value occurs	

Eduction ACI Server Configuration Parameters		
	more than once, only the first instance is returned, even if the matches occur for different entities.	
EntityAdvancedField <i>N</i>	A comma-separated list of advanced fields to return.	
	To use this option you must:	
	• set OutputSimpleMatch to False for edktool.	
	• set EnableComponents to True for edktool.	
	define components in the entity definition.	
EntityComponentFieldN	A comma-separated list of entity components that you want to return as fields.	
	To use this option you must:	
	• set OutputSimpleMatch to False for edktool.	
	• set EnableComponents to True for edktool.	
	define components in the entity definition.	
EntityMatchRangeN	A range of matching instances of the entity that are returned. The entity match range number <i>N</i> must match the corresponding Entity <i>N</i> number. The format of the range is as follows: <match>\[{-\ ,}<match>\]\[,\]*</match></match>	
EntityMinScoreN	Matches only items with scores equal to or exceeding the threshold. The entity minimum score number <i>N</i> must match the corresponding Entity <i>N</i> number.	
EntitySearchFields <i>N</i>	Specifies the IDX fields to use for an entity. Matches for an entity are returned only if they occur in one of the specified fields.	
MatchCase=[False True]	Whether matching is case-sensitive. The default value is True.	
LanguageDirectory	Enables tokenization of some languages using sentence breaking libraries. Set LanguageDirectory to the path of an IDOL Server language directory that contains the relevant sentence breaking libraries and associated data files.	
Locale	Enables tokenization of some languages using sentence breaking libraries. Set Locale to one of CHI, JPN, KOR, or THA.	
	<b>Note:</b> The standard grammar files are developed without this setting; HPE recommends that you use this parameter only when you are using custom grammar files that have been developed with the specific tokenization.	

Eduction ACI Server Configuration	
MatchWholeWord=[False True]	Whether to allow matching on parts of a word. The default value is False, which means that matching is performed only on whole words, for example, <i>part</i> does not return from <i>partake</i> .
MaxEntityLength= <i>Length</i>	The maximum number of bytes that a match can have. The default value is 256.
MaxMatchesPerDoc	The maximum number of matches to allow in each document.
NonGreedyMatch	Whether to return the shortest match. Set NonGreedyMatch to True to configure the Eduction module to return the shortest match.
	Setting this parameter to True implicitly disables the AlowOverlaps and AllowMultipleResults parameters. If you have set these parameters, NonGreedyMatch takes precedence.
OutputSimpleMatchInfo	Setting OutputSimpleMatchInfo to True generates basic match information only, such as document, entity, position, and original text.
	If OutputSimpleMatchInfo=True, the EnableComponents setting has no effect and reverts to False.
	This parameter is used by edktool only, and is ignored by Eduction.
RedactionOutputString	A string to include in the output in place of redacted text. If neither RedactionOutputString nor RedactionReplacementCharacter is set, Eduction uses the default value of [redacted].
RedactionReplacementCharacter	A character to include in the output in place of each character in a passage of redacted text.
SearchFields	A comma-separated list of IDOL fields to search for entities. You can search the following IDOL fields:
	DREREFERENCE
	• DRETITLE
	• SUMMARY
	DRECONTENT You can also add any quaternized fields present in the IDOI
	You can also add any customized fields present in the IDOL database to this list. You must specify at least one field to search, or no results return.
SuppressMatchLogging	Set this parameter to True to suppress log entries for every entity and zone pattern found in a document.

Eduction ACI Server Configuration Parameters		
	When logging is set to Full in the IDOL configuration file, Eduction makes a log entry for every entity and zone pattern found in a document. If you set this parameter to True, these log entries are suppressed. This option is useful when you want to log the performance timing information, but do not want the verbose match entries.	
	You can also set this parameter in Eduction Server. If you set logging to Full in the Eduction Server configuration file, the server records a log entry for every entity match found. You can set SuppressMatchLogging to True to suppress these log entries.	
TangibleCharacters	A list of non-alphanumeric characters to make searchable.	
TokenWithPunctuation	Whether to treat all punctuation characters as part of a word token, rather than treating them as word boundaries. Setting this parameter to True is equivalent to setting the TangibleCharacters parameter to all punctuation characters.	
[PostProcessingTasks]	·	
NumTasks	The number of post-processing tasks that you want to configure.	
TaskN	The name of the individual post-processing task that you want to configure.	
[MyPostProcessingTask]		
Entities	A list of the extracted entities that you want to use your post- processing script to modify.	
	This parameter supports wildcard expressions.	
ProcessEnMasse	Set ProcessEnMasse to True to set up an en-masse post- processing task.	
Script	The path to the script to use for your pre-processing task.	

## **Example Configuration File**

```
[License]
LicenseServerHost=127.0.0.1
LicenseServerACIPort=20000
```

[Server] Port=7075 Threads=1 [Eduction] ResourceFiles=person\_name\_engus.ecr Entity0=person/femalefirstname/engus Entity1=person/malefirstname/engus Entity2=person/lastname/engus //MinScore=0.5 //MaxEntityLength=12 //MatchCase=0 //CaseNormalization=Lower //AllowOverlaps=1 //EnableComponents=1 //MatchWholeWord=0 //RedactionOutputString=[censored]

[Logging] LogLevel=full 0=ApplicationLogStream

[ApplicationLogStream] LogFile=application.log

## Lua Post-Processing

Configure Post-Processing	
Methods and Parameters	
Configure En Masse Scripting	
Example Scripts	
Checksum Validation	
Spanish Identity Card Number Validation	
Dutch Citizen Service Number Validation	
Geographical Co-ordinate Standardization	
Date and Time Standardization	

Eduction Server, edktool, and the Eduction SDK support Lua post-processing. You can use this to carry out internal consistency checks, or to format your output. For example, if you configured an Eduction task to extract credit card numbers, you can set up a post-processing task to discard matches that do not pass checksum validation and are therefore determined to be strings of numbers rather than correctly formatted credit card numbers.

## **Configure Post-Processing**

To configure Lua post-processing tasks, you must specify the number of tasks and task names in the [PostProcessingTasks] section of the configuration file, for example:

[PostProcessingTasks]
numTasks=2
task0=checksum
task1=filterscore

Each task must also have its own section in the configuration file, for example:

```
[checksum]
type=lua
script=./scripts/checksum.lua
entities=number/creditcard
```

You must define a processmatch function in your script:

function processmatch (edkmatch)

where edkmatch is the object to match. This returns a Boolean value; set this to True to keep the match, or False to discard it.

#### **Methods and Parameters**

The following methods and parameters are available:

- edkmatch:getEntityName(), edkmatch:setEntityName(new\_name)
- edkmatch:getOutputText(), edkmatch:setOutputText(new\_text)
- edkmatch:getMatchedText(), edkmatch:setMatchedText(new\_text)
- edkmatch:getOffset(), edkmatch:setOffset(new\_offset)
- edkmatch:getOffsetLength(), edkmatch:setOffsetLength(new\_length)
- edkmatch:getScore(), edkmatch:setScore(new\_score)
- edkmatch:getComponentCount()
- edkmatch:getComponent(index)
- edkcomponent:getName(), edkcomponent:setName(new\_name)
- edkcomponent:getText(), edkcomponent:setText(new\_text)
- edkmatch:addComponent(name, offset, offsetLength)

For more information, see "Eduction Lua Methods Reference" on page 275.

## **Configure En Masse Scripting**

The previous section describes how to set up a post-processing task whereby the script performs the required action on each match individually. You can also set up en masse scripting tasks whereby all the matches found by an Eduction task are passed into a single post-processing task, which can use this information to modify all the matches at the same time. For example, you might want to increase the score of all matches that appear near other matches and are therefore considered more reliable as matches.

To configure an en masse scripting task, add the ProcessEnMasse parameter to the configuration file section for the task and set it to True.

You must define a processmatches function in your script:

function processmatches (matches)

where matches is a Lua table of all the matches extracted by your Eduction task. Each match also includes a flag to indicate if the match should display in the output.

You must set up the script so that it iterates over each match in the table, performs the post-processing task on each match, and sets setOutput to False for matches that should be discarded. You can use the sample script that is provided with Eduction as a reference.

## **Example Scripts**

The following example post-processing script sets the score for all matches to 0.5:

```
function processmatch (edkmatch)
if edkmatch then
    -- just overwrite the score
    edkmatch:setScore(0.5)
    end
return true
```

You can also use the sample scripts that are included with Eduction to perform the following tasks, or you can use the sample scripts as a reference if you want to write your own scripts.

### **Checksum Validation**

The checksum\_luhn.lua script verifies the checksum digit of each match using the *Luhn algorithm*, and reduces the score associated with the match if the checksum is wrong. The checksum\_luhn\_enmasse.lua script performs checksum validation as an en masse processing task, discards incorrect matches, and alters the score of correct matches to equal the proportion of matches that have the correct checksum digit.

You can use these scripts with the number\_cc.ecr and number\_sin\_ca.ecr grammar files to validate most credit card numbers.

### Spanish Identity Card Number Validation

You can use the checksum\_dni\_es.lua script with the number\_dni\_es.ecr grammar file to validate Spanish Documento Nacional de Identidad (national identity card) numbers.

### **Dutch Citizen Service Number Validation**

You can use the number\_bsn\_nl.lua script with the number\_bsn\_nl.ecr grammar file to validate Dutch Citizen Service Numbers (Burgerservicenummer, or BSNs).

### Geographical Co-ordinate Standardization

You can use the lat\_long.lua script with the place\_lat\_long.ecr grammar file to convert and standardize the output of geographical co-ordinates.

### **Date and Time Standardization**

You can use the datetime.lua script with the datetime\_advanced\_eng.ecr grammar file to convert and standardize the output of dates and times in English into a standardized format in cases where there are matches on several formats. For example, you can convert both 23/11/13 and Nov 23 2013 to epoch seconds, or to 20131123.

The datetime\_advanced\_eng.ecr grammar file can understand English natural language, and relative dates such as *last Saturday morning*. You can provide a reference date for <today> in the Lua script to enable normalization of relative dates into standard formats.

You can also use datetime.lua to convert number matches expressed in English to numeric format

# **Server Actions**

You can run actions on the Eduction ACI server using the HTTP request:

```
http://Host:Port/?action=action[&Parameter=Value[&Parameter=Value...]]
```

For example:

http://localhost:13000/action=GetStatus

Eduction ACI server has the following valid actions (case insensitive):

GetStatus	
EduceFromText	
• Example	
EduceFromFile	
• Example	
RedactFromText	
• Example	
RedactFromFile	
• Example	
Select Entities at Runtime	

### GetStatus

Returns the status of the Eduction ACI Server, including version information and entities selected for matching.

Usage:

action=GetStatus

For example:

http://localhost:13000/action=GetStatus

This action returns output similar to the following XML:

```
<autnresponse>
<action>GETSTATUS</action>
<response>SUCCESS</response>
<responsedata>
<Name>EDUCTION</Name>
<ACIPort>7075</ACIPort>
<Version>7.5.7.0</Version>
<entitiesenabled>
<name>contact/phone</name>
<name>contact/people</name>
</entitiesenabled>
<name>contact/people</name>
</entitiesenabled>
</responsedata>
</autnresponse>
```

# EduceFromText

Returns matches from text that you submit in the Text HTTP parameter.

### Example

http://localhost:13000/?action=EduceFromText&Text=Simon was getting ready to leave.

This action might result in output similar to the following XML:

```
<autnresponse>
  <action>EDUCEFROMTEXT</action>
   <response>SUCCESS</response>
   <responsedata>
     <autn:hit>
         <entity_name>contact/people</entity_name>
         <offset>0</offset>
         <offset_length>0</offset_length>
         <score>1.00000</score>
         <normalized_text_size>5</normalized_text_size>
         <normalized_text_length>5</normalized_text_length>
         <original_text_size>5</original_text_size>
         <original_text_length>5</original_text_length>
         <original_text>Simon</original_text>
         <normalized_text>Simon</normalized_text>
      </autn:hit>
      <autn:numhits>1</autn:numhits>
   </responsedata>
</autnresponse>
```

# EduceFromFile

Returns matches from text that you submit in the FileName HTTP parameter. Set FileName to the name of a file on the server machine that contains the input text to process.

### Example

http://localhost:7075/?action=EduceFromFile&FileName=input.txt

This action might result in output similar to the following XML:

```
<action>EDUCEFROMFILE</action>
   <response>SUCCESS</response>
   <responsedata>
      <autn:hit>
         <entity_name>contact/people</entity_name>
         <offset>0</offset>
         <offset_length>0</offset_length>
         <score>1.00000</score>
         <normalized_text_size>5</normalized_text_size>
         <normalized_text_length>5</normalized_text_length>
         <original_text_size>5</original_text_size>
         <original_text_length>5</original_text_length>
         <original_text>simon</original_text>
         <normalized_text>simon</normalized_text>
      </autn:hit>
      <autn:numhits>1</autn:numhits>
   </responsedata>
</autnresponse>
```

# RedactFromText

You can use the RedactFromText action to submit text in the Text HTTP parameter, and return the input text with any matches that contain confidential or sensitive data redacted.

### Example

http://localhost:13000/?action=RedactFromText&Text=The driver Joe Bloggs was questioned.

This action might result in output similar to the following XML:

```
<autnresponse>
<action>REDACTROMTEXT</action>
<response>SUCCESS</response>
<responsedata>
<autn:redacted_output>The driver [redacted] was questioned</autn:redacted_output>
</responsedata>
```

</autnresponse>

# RedactFromFile

You can use the RedactFromFile action to submit text in the FileName HTTP parameter, and return the input text with any matches that contain confidential or sensitive data redacted. Set FileName to the name of a file on the server machine that contains the input text to process.

### Example

http://localhost:7075/?action=RedactFromFile&FileName=redaction.txt

This action might result in output similar to the following XML:

```
<autnresponse>
<action>REDACTROMTEXT</action>
<response>SUCCESS</response>
<responsedata>
<autn:redacted_output>The driver [redacted] was questioned</autn:redacted_output>
</responsedata>
</autnresponse>
```

### Select Entities at Runtime

You can customize the behavior of the extraction for individual query actions by specifying the configuration settings as query parameters in the ACI request. For example:

```
http://localhost:13000/?action=EduceFromFile&MatchCase=True&Grammars=place_
albal.ecr
```

If you specify a parameter as part of a query, it overrides the configuration file settings for the parameter.

You can specify a comma-separated list of grammar files to load as the value of the Grammars parameter. For example:

```
Grammars=GrammarFile[,GrammarFile2]
```

This corresponds to the ResourceFiles setting in the configuration file.

You can specify a comma-separated list of entities to use as the value of the Entities parameter. If no entities are specified in the configuration file, all public entities from the grammar files that you configured are available.

Alternatively, if your query uses several grammar files or entities, you can use wildcard expressions in the Grammars or Entities parameters. You can use the \* wildcard to match any number of characters, or the ? wildcard to match a single character. For example:

action=EduceFromText&Text=I thought it was a bad idea. Es ist nicht
gut.&Grammars=sentiment\_\*.ecr

This example uses all the available sentiment grammars for the extraction without you having to type a lengthy comma-separated list.

**Note:** The grammar files and entities must already be specified in the configuration file. There must be no space before or after a comma.

You can specify the following parameters as part of your query:

AllowMultipleResults	MatchWholeWord
AllowOverlaps	MaxEntityLength
CaseNormalization	MinScore
CJKNormalization	NonGreedyMatch
EnableComponents	RedactionOutputString
EnableUniqueMatches	RedactionReplacementCharacter
Locale	TangibleCharacters
MatchCase	TokenWithPunctuation

These parameters behave in the same way as the parameters of the same name in the configuration file. See "Configuration File Settings" on page 28 for more information.

A query parameter takes the value of the corresponding parameter in the configuration file as its default. If that parameter is not set in the configuration file, the query uses the default value for the parameter as described in the *Eduction SDK User Guide*. See "Eduction Parameters" on page 58 for more information.

User Guide

# Chapter 3: edktool Command-Line Tool

This section describes edktool and the configuration files that specify Eduction settings that are used with it.

- "About edktool"
- "edktool Syntax"
- "edktool Options"
- "Command-Line Examples"
- "Configuration Files for Eduction Settings"
- "Eduction Parameters"
- "Match Validity"

# About edktool

edktool is a tool for Eduction that allows you to compile and test your grammars. edktool can perform the following functions:

- compile grammars
- list available entities in a grammar file
- extract entities from a file based on a grammar and select entities from the grammar for extraction
- test the accuracy of the extraction process

**Note:** On Linux, edktool requires the C++ library, libstdc++.so. To ensure the tool can locate the required library, set the Library Path:

setenv LD\_LIBRARY\_PATH bin:\$LD\_LIBRARY\_PATH

### Wildcard Expressions in edktool

The -e and -g parameters in the "Generate", "Compile", "Assess", and "Extract" options in edktool support wildcard expressions. For example, if you want to use all of the available sentiment analysis files in the grammars directory, you can type -e "grammars/sentiment\_\*.ecr" instead of typing a lengthy comma-separated list of multiple files.

You can use the \* wildcard to match any number of characters, or the ? wildcard to match a single character.

**Note:** In some cases (for example, if you are running Linux), the command shell automatically expands wildcard expressions, which can produce unexpected results in Eduction. To avoid this, you should enclose your wildcard expression in quotation marks.

# edktool Syntax

Syntax for edktool is as follows:

```
Usage: edktool {
     generate
                 -i <inputfile> [-o <outputfile>] [-e <entityname>]
     compile
                 [-i] <inputfile> [-e <entity>[,<entity>...]]
                 [-l <licensefile>] [-o <outputfile>] [-p] |
     list
                 <grammarfile> [-a] [-q]
                                          extract
                 [-l <licensefile>] -i <inputfile> [-c <configfile>]
                 [-g <grammarfile>[,<grammarfile>...]]
                 [-e <entity>[,<entity>...]] [-o <outputfile>] [-m] [-q]
                 [-r <redactionfile>] [-p]
                 -e <expectedfile> -a <actualfile> [-o <resultsfile>] [-q]
     measure
                 [-1 <licensefile>] [-o <resultsfile>] [-c <configfile>] [-a]
     assess
                 [-m <matched entities>] [-g <grammarfile>[,<grammarfile>...]]
                 [-e <entity>[,<entity>...]] [-v <valid input>]
                 [-w <invalid input>] [-x] [-q] |
     permissions -d <directory> [-1 <licensefile>] [-a] [-q] |
     help
                 [<option>] }
Options:
  generate or g
                         Generates an uncompiled XML (source) file
     -i inputfile
                         The plaintext file containing one match per line
                         The destination for the output XML file
     -o outputfile
     -e entityname
                         The name for the single entity in the XML output
  compile or c
                         Compiles a grammar file
     -i inputfile
                         Input grammar file
     -e entities
                         Entities to be included in the grammar
     -l licensefile
                         The file containing the license key
     -o outputfile
                         Output grammar file
     -p
                         Treat the input file as plaintext rather than XML
                         Lists the available entities in a grammar file
  list or l
        grammarfile
                         The grammar file
                         Show additional info - such as license requirements
     - a
                         "Quiet Mode" suppresses all descriptive messages
     -q
  extract or e
                         Extract entities from a file
     -l licensefile
                         The file containing the license key
     -i inputfile
                         The file on which entity extraction will be performed
     -c configfile
                         A configuration file controlling the extraction
                         Grammar files to use, if "-c" is not used
     -g grammarfiles
     -e entities
                         The entities to extract, if "-c" is not used
     -o outputfile
                         The file containing the results of the extraction
                         Produce match results for IDOL input files
     - m
     -q
                         "Quiet Mode" suppresses all descriptive messages
                         A copy of the input file, with all matches redacted
     -r redactionfile
```

```
Treat the resource file as plaintext rather than XML
   -р
                      Measures precision and recall between extraction runs
measure or m
   -e expectedfile
                      The expected results file from "edktool extract"
   -a actualfile
                      The actual results file from a separate extraction run
                      The results: precision, recall and differences
   -o resultsfile
                       "Quiet Mode" suppresses all descriptive messages
   -q
assess or a
                      Measures precision and recall, using user-defined data
                      The file containing the license key
   -l licensefile
                       Show all results, including true matches
   -a
   -c configfile
                      A configuration file controlling the assessment
                      Grammar files to use, if "-c" is not used
   -g grammarfiles
   -e entities
                      The entities to extract, if "-c" is not used
                       Sets comparison mode to "exact", if "-c" is not used
   - X
   -m "match entities" Entities to check results against, if "-c" is not used
   -v "valid input"
                      The file containing valid input, if "-c" is not used
   -w "invalid input" The file containing invalid input, if "-c" is not used
   -o resultsfile
                      The results: false matches, precision and recall
                       "Quiet Mode" suppresses all descriptive messages
   -q
                      Displays all licensed grammar files in a directory
permissions or p
   -d directory
                      A directory containing some eduction grammar files
   -l licensefile
                      The file containing the license key
                       Show additional information
   - a
                       "Quiet Mode" suppresses all descriptive messages
   -q
                      Displays edktool help
help or h
                      More detailed help on the edktool option
      option
```

**Note:** If you do not specify a license key at the command line, edktool assumes that the location of the license file is licensekey.dat. If the license is kept in this location, you do not need to specify the *-l* <*licensefile*> parameter.

# edktool Options

This section describes the edktool options.

Compile	46
• List	
Permissions	
Generate	47
Assess	
• Extract	49
Redact Extraction Results	

•	Measure	. 51
•	Help	. 52
•	Plaintext Grammar File Format	. 52

# Compile

This option creates a compiled Eduction grammar file.

You can use wildcard expressions in the -e parameter; see "Wildcard Expressions in edktool" on page 43 for more information.

-l <licensefile></licensefile>	The file containing a valid license key for Eduction.
	If you do not specify a license key at the command line, edktool assumes that the location of the license file is licensekey.dat. If the license is kept in this location, you do not need to specify this parameter.
-i <inputfile></inputfile>	The grammar file to process. The input file can be an uncompiled (Source) XML Eduction grammar file or a plaintext grammar file.
-e < <i>entity</i> >	A comma-separated list of entities to include in the output file. If you do not include any entities in the command line, Eduction includes all entities in the input file in the output file. If you include entities in the command line, Eduction includes only those entities specified in the output file.
-o <outputfile></outputfile>	The output file name. If you do not specify the output file name, Eduction creates an output file using the XML grammar file name with .ecr appended.
-p	Set this parameter if you want to use a plaintext grammar file (containing one potential match on each line) rather than an XML grammar file as the input text to compile from.

When compiling, the XML file must follow the Eduction syntax rules for laying out grammar files. The ECR file is a proprietary format that is optimized for fast loading into the Eduction engine at run time. While the engine can load XML grammar files, as well as compiled ECR files, compiling a grammar file makes loading quicker.

Because compiled grammar files are binary files and cannot be read, the List option allows you to view the public entities in a compiled grammar file.

You can also specify the -p parameter at the command line to compile a grammar file in ECR format from a plaintext grammar file. The plaintext grammar file must be in the format described in "Plaintext Grammar File Format " on page 52.

### List

This option lists the entities in an uncompiled (Source) XML Eduction grammar file or a compiled ECR grammar file. Listing the contents of an XML file lists all entities in the file, both private and public. Listing the contents of a compiled ECR file lists all public entities. Private entities not referenced by the public entities are removed from the compiled ECR file.

To enable this feature, type edktool 1 < grammarfile > at the command line.

You can also include the optional -a parameter when using the LIST option. As well as listing the components that the entity can return, this lists the licence requirements for a particular compiled grammar file. For example, the following output:

category: place languages: English or French

indicates that the user must be licensed for either English or French in the place category. If multiple lines appear, then the license must satisfy the conditions in every line.

If you include the optional -q "Quiet Mode" parameter, edktool removes all descriptive messages from the output and shows the entity list only. The output includes components if you also set the -a parameter.

### Permissions

This option reads any specified directory and returns a list of all compiled grammar files inside it that you can access using the specified licence.

To enable this feature, type edktool p -d <*directory*> -1 <*licencefile*> at the command line. You can also include the optional parameter -a to return a list of all compiled grammar files inside the directory that are **not** accessible under the specified licence.

**Note:** If you do not specify a license key at the command line, edktool assumes that the location of the license file is licensekey.dat. If the license is kept in this location, you do not need to specify the -1 <*licensefile*> parameter.

You can include the optional -q parameter to enable "Quiet Mode" and remove descriptive messages from the output. If you enable "Quiet Mode", the output consists of a list of file names only, in the format Valid: filename.ecr or, if you also included the -a parameter, Invalid: filename.ecr.

### Generate

This option generates an uncompiled XML source file from a plaintext grammar file.

To enable this feature, type edktool g -i  $\langle inputfile \rangle$  at the command line. You can also specify the optional -o and -e parameters.

You can use wildcard expressions in the -e parameter; see "Wildcard Expressions in edktool" on page 43 for more information.

-i <inputfile></inputfile>	The plaintext grammar file to process. This file must contain one potential match on each line.
-e < <i>entity</i> >	The resulting XML grammar file contains a single entity; you can specify the name of this entity as the value of the -e parameter. If you do not specify a name, the entity will be given a default name based on the name of the input file.
a contraction a	The output file name

#### -o *<outputfile>* The output file name.

#### **Related Topics**

• "Plaintext Grammar File Format " on page 52

### Assess

This option enables you to assess the performance and accuracy of an Eduction grammar against a set of pre-tagged examples.

You must supply a text file with one phrase on each line; the Assess feature checks whether each line contains a match.

You must specify at least one input file, using the -v parameter or the -w parameter. If required, you can specify both of these parameters.

You can use wildcard expressions in the -e and -g parameters; see "Wildcard Expressions in edktool" on page 43 for more information.

-1 <licensefile></licensefile>	The file containing a valid license key for Eduction.
	If you do not specify a license key at the command line, edktool assumes that the location of the license file is licensekey.dat. If the license is kept in this location, you do not need to specify this parameter.
-c <configfile></configfile>	A configuration file controlling the assessment. The configuration file can be either an IDOL Server style .CFG configuration file or an XML configuration file. See "Configuration Files for Eduction Settings" on page 53.
	You can specify one or more grammar files and one or more entities in place of a configuration file. Specifying a configuration file overrides the grammar or entity parameters.
-g <grammarfile></grammarfile>	A grammar file to use when -c is not used.
	If you provide a grammar file but you do not specify any entities with -e, Eduction extracts all entities in the grammar file.
-e <entity></entity>	The entities to extract when $-c$ is not used. Separate multiple entities with a comma.
-X	(Optional) Modifies the behavior so that the Assess feature checks for exact matches.
-m <matched entities&gt;</matched 	(Optional) This parameter does not change the extraction behavior, but enables you to check which entities are producing the matches.
-v <valid_input></valid_input>	A file of phrases where a match would be valid.
-w <invalid_input></invalid_input>	A file of phrases where a match would be invalid.
-a	(Optional) The output includes explanations of each failure, and statistics such as recall, precision, and F1 (depending on the type of input file you provided). Include the $-a$ parameter to display additional output, including the results for every phrase in your input files.
-o <outputfile></outputfile>	(Optional) By default, Eduction sends output to the console. To send the output to a file, use the -o parameter.
	The output is a list of all phrases that failed. For valid input this would be a

phrase that contained no match; for invalid input this would be a phrase that contained a match.

-q (Optional) Sets "Quiet Mode" so that descriptive messages are removed, and the output consists only of a list of examples that failed, in the form "FAIL: "text" is matched by "entity"" or similar, depending on the test specifications. If you also set the -a parameter, examples that pass are also included in the output.

For more information on how to use the Assess feature to check the effectiveness and performance of your grammar files, refer to *IDOL Expert*.

### Extract

This option extracts entities from a document. It can print the output to a file, or to the console. You can use this option to test your grammars.

You can use wildcard expressions in the -e and -g parameters; see "Wildcard Expressions in edktool" on page 43 for more information.

### **Redact Extraction Results**

You can enable redaction on extracted matches in edktool either by setting RedactedOutput to True in the edktool configuration file, or by specifying a redaction file using the -r parameter at the command line. Note that edktool only performs redaction on fields that you have configured as IDOL search fields.

If you have specified an IDX file to perform extraction on, existing fields are preserved in their unredacted form, and a redacted copy of each search field is added to the IDX file, with \_REDACTED appended to the original field name. For example:

If you have specified a plaintext file to perform extraction on, the entities identified as matches by edktool are redacted from the input text to form the redacted output. For example:

Input:

The driver Joe Bloggs was questioned.

Output:

The driver ######### was questioned.

Eduction sends redacted output to the file specified in the -r parameter. If you do not specify this argument but you have enabled redaction in the configuration file, Eduction displays redacted output in the console after the list of matches, unless you have specified the -q parameter at the command line to enable Quiet mode. In Quiet mode, redacted output does not display in the console.

-1 *-1 censefile>* The file containing a valid license key for Eduction.

	If you do not specify a license key at the command line, edktool assumes that the location of the license file is licensekey.dat. If the license is kept in this location, you do not need to specify this parameter.
-i <inputfile></inputfile>	The file to perform entity extraction on. The input file can be either an IDOL IDX file, an IDOL XML file, or a plain text file. It must be UTF-8 encoded.
	<b>Note:</b> If the input file is an XML file, the configuration file (in either IDOL configuration file format or XML format) must contain entries for the DocumentDelimiterCSVs parameter. If this setting is not correct, Eduction might not find any documents in the XML file. For information on how to set this option, refer to the Server Configuration Parameters section of the <i>IDOL Server Reference</i> .
-c <configfile></configfile>	A configuration file controlling the extraction. The configuration file can be either an IDOL Server style .CFG configuration file or an XML configuration file. See "Configuration Files for Eduction Settings" on page 53.
	You can specify one or more grammar files and one or more entities in place of a configuration file. Specifying a configuration file overrides the grammar or entity parameters.
-g <grammarfile></grammarfile>	A grammar file to use when -c is not used.
	If you provide a grammar file but do not specify any entities with -e, Eduction extracts all entities in the grammar file.
-e <entity></entity>	The entities to extract when $-c$ is not used. Separate multiple entities with a comma.
-o <outputfile></outputfile>	The file containing the results of the extraction. The content of the optional output file depends on the type of input file provided and whether the -m option is used.
	If the input file type is an IDOL file and the -m option is <i>not</i> used, the output file is identical to the input file, except the matched entities are appended to each document as additional fields. This behavior is the same as Eduction running in IDOL.
	If the input file is a plain text file or an IDOL file with the -m option, the output file is an XML file containing the matched entities.
	If the input file is an IDOL file, the output file also contains document information.
- m	Produce match results for IDOL input files.
-q	(Optional) Sets "Quiet Mode" so that descriptive messages and redacted output are removed, and the output consists of the XML matchlist only (that is, an XML document with all the matches and any configured metadata).
-r <redaction_ file&gt;</redaction_ 	A copy of the input file, with all matches redacted. For example, if you specified an IDX input file, the content is sent to the redaction file as follows, with the redactions made in place:

#DREREFERENCE 1
#DRECONTENT
The driver ######### was questioned.
#DREENDDOC

-p Set this parameter if you want to use a plaintext grammar file rather than an XML grammar file as the input text to extract from.

The extract option requires an input file (either in IDOL IDX, IDOL XML, or plain text format) and either a configuration file or a grammar file. If you do not provide a configuration file, edktool searches the file for any specified entities in the specified grammar (or all entities, if none are specified). For example, in the simplest command line:

C:\>edktool e -i myData.txt -g grammar1.ecr,grammar2.ecr

edktool is invoked with no configuration file. It uses the command-line arguments to process the data file myData.txt with the grammar files grammar1.ecr and grammar2.ecr. Eduction identifies all the entities in the two grammar files, and matches on these. The output is sent to the console in XML format, identifying matches in the data file and using the entity names to generate field names for the matches that contain the matched data. Assuming myData.txt is a plain text file, the entire body of the file is matched.

You can also specify the -p parameter at the command line to extract matches from a plaintext grammar file.

The plaintext grammar file must be in the format described in "Plaintext Grammar File Format " on the next page.

### Measure

This option measures precision and recall between extraction runs by comparing the *expected results* of entity extraction with the *actual results*.

Expected results are created once and remain as a base reference for ongoing tests. Actual results are generated as required each time a grammar is modified. The two results are compared to generate precision and recall information.

To generate expected results, run edktool -extract, and then revise the generated output file so that it contains the correct matches. From then on, edktool -extract is used only to create the actual results, and the two files are compared against each other to generate precision and recall information on an ongoing basis.

<pre>-e <expectedfile></expectedfile></pre>	The expected results file from edktool -extract.
-a <actualfile></actualfile>	The actual results file from subsequent extraction runs with modified grammar files.
-o <resultsfile></resultsfile>	The results, including precision, recall, and differences.
-q	(Optional) Sets "Quiet Mode" so that descriptive messages are removed, and the output consists of only an XML document containing the differences between the expected and actual output.

For more information on how to use the Measure feature to check the effectiveness and performance of your grammar files, refer to *IDOL Expert*.

### Help

This option lists the valid edktool options along with brief descriptions for each.

### **Plaintext Grammar File Format**

Plaintext grammar files must have only a single entity, that consists entirely of headwords. Patterns, synonyms, scoring and so on are **not** supported.

Each line in the grammar file must consist of either a headword, a blank line, or a comment (a line beginning with // that is skipped when the file is read). Whitespace and blank lines are ignored when the file is read.

# **Command-Line Examples**

This section provides some examples of the command-line tool functionality.

• (	Compile Grammars	. 52
• [	ist Entities	52
• [	Extract Entities	52
•	Neasure Accuracy	53
• F	Run Assessments	.53

### **Compile Grammars**

edktool c mygrammar.xml

Compiles mygrammar.xml into mygrammar.ecr.

edktool c -i mygrammar.xml -e common/\* -o compiledgrammar.ecr

Compiles all the entities in the common entity type in mygrammar.xml into compiledgrammar.ecr.

## **List Entities**

edktool list mygrammar.ecr

Lists all public entities in the compiled grammar file, mygrammar.ecr.

## **Extract Entities**

edktool e -i myPlainTextFile.txt -g myGrammar.ecr

Extracts all entities in myGrammar.ecr from myPlainTextFile.txt, sending the output to the console in XML format, with the field names for the matching text automatically generated from the entity names found in myGrammar.ecr.

edktool e -i myIDOLfile.idx -c myIDOLConfigFile.cfg -o myoutputfile.idx

Using the configuration file myIDOLConfigFile.cfg, extract entities from the file myIDOLfile.idx and direct the output with additional Eduction fields to the file myoutputfile.idx.

edktool e -i myIDOLfile.idx -c myIDOLConfigFile.cfg -o myoutputfile.xml -m

The same as the previous example, except output the match results to an edktool XML file.

### **Measure Accuracy**

```
edktool m -e expected.xml -a actual.xml -o difference.xml -q
```

Compare expected.xml with actual.xml and put the difference in difference.xml, including precision and recall. "Quiet Mode" is enabled, so all descriptive messages are removed from the output.

### **Run Assessments**

```
edktool a -1 <license> -c <configuration_file> [-a] [-o <output_file>]
```

Run several assessments from a single Eduction configuration file.

The configuration file must contain a numbered [assessmentN] section for each assessment you want to run. You must specify the input files, the entities to match, and whether matching should be exact. For example:

```
[assessment0]
valid=data.txt
[assessment1]
entities=entity1,entity2
valid=match.txt
invalid=should_not_match.txt
exact=true
```

You can specify multiple entities either by separating them with commas, or by using wildcard expressions. You can use the \* wildcard to match any number of characters, or the ? wildcard to match a single character. For example, set Entities to org/soccer/\* to use the entities org/soccer/us, org/soccer/gb, org/soccer/de, and so on without having to type a lengthy comma-separated list.

# **Configuration Files for Eduction Settings**

The Extraction option of edktool can take its configuration settings from one for the following file types:

- .CFG file
- XML file

You can use the same Eduction configuration settings in each file format, including wildcard expressions where applicable.

Define Eduction Settings in the .CFG Configuration File	
Modify Configuration Parameter Values	
Enter Boolean Values	
Enter String Values	
Sample Configuration File	
Define Eduction Settings in the XML Configuration File	

# Define Eduction Settings in the .CFG Configuration File

Modify Configuration Parameter Values	
Enter Boolean Values	
Enter String Values	
Sample Configuration File	

The Eduction configuration settings that can be defined in the IDOL Server format .CFG configuration file are described in the *IDOL Server Reference* and "Configuration Parameters Used by edktool Only" on page 81.

The .CFG configuration file consists of several sections that are identified by a phrase in square brackets. Each section contains parameters (name/value pairs). For example:

[Eduction]
ResourceFiles=C:\MyGrammar\gram1.ecr

#### To define Eduction settings in the .CFG configuration file

- 1. Open the .CFG configuration file in a text editor.
- Set the Eduction parameters as required. The following parameters are available (see "Configuration File Settings" on page 28 and "Eduction Parameters" on page 58 for more information):

"AllowDuplicates "	"Locale "
"AllowMultipleResults "	"MatchCase "
"AllowOverlaps "	"MatchWholeWord "
"CaseNormalization "	"MaxEntityLength "
"CJKNormalization "	"MaxMatchesPerDoc "
"CaseSensitiveFieldName "	"NonGreedyMatch "
"Databases"	"OutputScores " (used by edktool)

"EnableComponents" (used by edktool only)	"OutputSimpleMatchInfo"
"EnableUniqueMatches "	"RedactedOutput "
"EntityN"	"RedactionOutputString "
"EntityAdvancedFieldN"	"RedactionReplacementCharacter"
"EntityComponentFieldN"	"ResourceFiles "
"EntityFieldN"	"SearchFields "
"EntityMatchRangeN"	"SuppressMatchLogging "
"EntityMinScoreN"	"TangibleCharacters "
"EntitySearchFieldsN"	"TokenWithPunctuation "
"EntityZoneN"	"ZoneEndN"
"LanguageDirectory "	"ZoneStartN"

Note: If you set CaseNormalization to Lower or Upper, set MatchCase to True.

3. Set the following parameters in the [Server] section of the configuration file. These settings are critical for the correct reading of documents.

CantHaveFieldCSVs DocumentDelimiterCSVs

4. Save and close the configuration file.

### Modify Configuration Parameter Values

The following section describes how to enter parameter values in the configuration file.

#### Enter Boolean Values

The following settings for Boolean parameters are interchangeable:

TRUE = true = True = ON = On = Y = y = 1 FALSE = false = False = OFF = off = N = n =0

#### **Enter String Values**

Some parameters require string values that contain quotation marks. Percent-encode each quotation mark by inserting a backslash before it.

For example:

FIELDSTART0="<font face=\"arial\"size=\"+1\"><b>"

Here, the beginning and end of the string are indicated by quotation marks, while all quotation marks that are contained in the string are percent-encoded.

If you want to enter a comma-separated list of strings for a parameter, and one of the strings contains a comma, you must indicate the start and the end of this string with quotation marks.

For example:

ParameterName=cat,dog,bird,"wing,beak",turtle

If any string in a comma-separated list contains quotation marks, you must put this string into quotation marks and percent-encode each quotation mark in the string by inserting a backslash before it.

For example:

ParameterName="<font face=\"arial\"size=\"+1\"><b>",dog,bird,"wing,beak",turtle

### Sample Configuration File

The following shows the configuration for a sample Eduction task:

```
[Eduction]
ResourceFiles=C:\MyGrammar\gram1.ecr,C:\MyGrammar\gram2.ecr
ZoneStart0=<TEXT>
ZoneEnd0=</TEXT>
ZoneStart1=acknowledgements
ZoneEnd1=introduction
Entity0=common/aus_holidays
EntityField0=HOLIDAYS
EntityZone0=0
Entity1=common/us_holidays
EntityField1=HOLIDAYS
EntityZone1=0
Entity2=us/social_security_number
EntityField2=SS_NUMBER
EntityZone2=1
SearchFields=DRECONTENT
AllowDuplicates=HOLIDAYS
[Logging]
LogLevel=Full
```

This sample uses two grammar files. It searches for all Australian and U.S. holidays in the DRECONTENT field between the text *<Text>* and *</Text>*, adding the matches as additional fields HOLIDAYS. It also searches for a single social security number in DRECONTENT between the text *acknowledgements* and *introduction* and adds the results as a new field SS\_NUMBER.

## Define Eduction Settings in the XML Configuration File

The Eduction configuration elements that you can define in the XML file are described in the Server section of the *IDOL Server Reference* and "Configuration Parameters Used by edktool Only" on page 81.

The following XML configuration file example shows all the available XML elements:

```
<?xml version="1.0" encoding="UTF-8"?>
<!-- Sample Eduction XML configuration file for the edktool utility -->
<Eduction>
    <!-- Global Settings (Defaults shown) -->
    <MatchWholeWord>true</MatchWholeWord>
    <SuppressMatchLogging>false</SuppressMatchLogging>
    <MaxEntityLength>256</MaxEntityLength>
    <AllowOverlaps>false</AllowOverlaps>
    <EnableComponents>false</EnableComponents>
    <OutputSimpleMatchInfo>true</OutputSimpleMatchInfo>
    <MatchCase>true</MatchCase>
    <DocumentDelimiterCSVs>*/DOCUMENT</DocumentDelimiterCSVs>
    <CantHaveFields>
        <CantHaveField>*/DRESTORECONTENT</CantHaveField>
        <CantHaveField>*/CHECKSUM</CantHaveField>
        <CantHaveField>*/DREWORDCOUNT</CantHaveField>
        <CantHaveField>*/DRETYPE</CantHaveField>
        <CantHaveField>*/IMPORTBODYLEN</CantHaveField>
        <CantHaveField>*/IMPORTMETALEN</CantHaveField>
        <CantHaveField>*/IMPORTLINKLEN</CantHaveField>
        <CantHaveField>*/IMPORTTITLELEN</CantHaveField>
        <CantHaveField>*/IMPORTQUALITY</CantHaveField>
        <CantHaveField>*/DREPAGE</CantHaveField>
        <CantHaveField>*/DREFILENAME</CantHaveField>
        <CantHaveField>*/dredoctype</CantHaveField>
        </CantHaveFields>
    <!-- Eduction grammar (resource) files to load -->
    <ResourceFiles>
        <ResourceFile>phone.ecr</ResourceFile>
        <ResourceFile>jargon.ecr</ResourceFile>
    </ResourceFiles>
    <!-- IDOL databases to search. Applies only to IDOL IDX or IDOL XML input
documents -->
    <Databases>
        <Database>Contact</Database>
        <Database>Customer</Database>
    </Databases>
    <!-- Document fields to search. ignored for plain text input documents
(DRECONTENT is the default) -->
    <SearchFields>
        <SearchField>DREREFERENCE</SearchField>
        <SearchField>DRETITLE</SearchField>
        <SearchField>DRECONTENT</SearchField>
```

</SearchFields>
</-- Definitions of search zones within a document -->
<Zones>
<Zone>
<StartPattern>Executive Summary</StartPattern>
<EndPattern>Introduction</EndPattern>
</Zone>
<StartPattern>Introduction</StartPattern>
</Zone>
</Zone>
</Zone>
</Zone>
</Zone>

```
<!-- Fields generated from a match. Always required, but applies only to IDOL
IDX or IDOL XML input documents where the output is also a modified IDOL document -
->
```

```
<TargetFields>
    <TargetField>
        <Name>PHONE</Name>
        <AllowDuplicates>false</AllowDuplicates>
        </TargetField>
</TargetFields>
<!-- Eduction grammar entities used for searching -->
<Entities>
    <Entity>
        <Name>phone/all</Name>
        <TargetField>PHONE</TargetField>
        <MatchRange>1,2-4</MatchRange>
        <MinScore>0.5</MinScore>
        <Zone>Summary</Zone>
        <Zone>Body</Zone>
    </Entity>
</Entities>
```

#### </Eduction>

If Eduction reads an IDOL XML data file, you must configure DocumentDelimiterCSVs, and also at least one entry for the CantHaveFields setting. If this is not present, Eduction defaults to DOCUMENT and EDUCTION\_DUMMY\_FIELD respectively.

# **Eduction Parameters**

For information about the Eduction task and IDOL server parameters that you can define in the configuration file, refer to the Server Configuration Parameters section of the *IDOL Server Reference*.

AllowDuplicates	
AllowMultipleResults	60
Example	60
AllowOverlaps	61
CaseNormalization	
CaseNormalization	
CaseSensitiveFieldName	63
CJKNormalization	63
Databases	64
EnableUniqueMatches	
Entities	65
EntityAdvancedFieldN	65
EntityComponentFieldN	
EntityFieldN	67
• EntityN	
EntityMatchRangeN	68
EntityMinScoreN	
EntitySearchFieldsN	
EntityZoneN	70
LanguageDirectory	71
• Locale	71
MatchCase	71
MatchWholeWord	
MaxEntityLength	72
MaxMatchesPerDoc	
NonGreedyMatch	73
NumTasks	74
OutputScores	
ProcessEnMasse	74
RedactedOutput	
RedactionOutputString	76
RedactionReplacementCharacter	76
ResourceFiles	
• Script	77
SearchFields	
SuppressMatchLogging	
TangibleCharacters	
• TaskN	

TokenWithPunctuation	79
ZoneEndN	80
ZoneStartN	80
Configuration Parameters Used by edktool Only	
EnableComponents	81
OutputSimpleMatchInfo	

# AllowDuplicates

A list of Eduction fields in which Eduction can write duplicate entities. If you allow duplicates, and the same result is found in more than one place in the input, Eduction can add multiple fields with the same name and value.

Туре:	String
Default:	
Required:	No
Configuration Section:	Any section that you have defined for Eduction settings.
Example:	AllowDuplicates=ANIONIC_SURFACTANTS,PERSON
See Also:	"EntityN" on page 67 "EntityFieldN" on page 67

You can specify multiple fields by separating them with commas.

# AllowMultipleResults

This parameter determines how many results to return in cases where multiple matches begin at the same offset in the input text. By default, only one result can be returned, but you can use the AllowMultipleResults parameter if you want to return other matches (either from the same entity or from other entities).

Set AllowMultipleResults to one of the following options:

- All or True. This option returns all results at a specified offset.
- No or False. Only one result at a specified offset is returned.
- OnePerEntity. Up to one result at a specified offset per entity can be returned.

### Example

With the following entities, Georgia might return Georgia (name), Georgia (US state) or Georgia (country). By default, Eduction returns only one match. This is appropriate if it is not important to you that Georgia has multiple interpretations. Set the AllowMultipleResults configuration parameter to All to return all three matches. Set the AllowMultipleResults configuration parameter to

**OnePerEntity** to return one match from each entity. This is appropriate if it is important to you that Georgia is a place and a name, but not that it refers to multiple places.

```
<entity name="names">
  <entry headword="Georgia (name)">
    <synonym>Georgia</synonym>
  </entry>
  <entry headword="Henry (name)">
    <synonym>Henry</synonym>
  </entry>
</entity>
<entity name="places">
  <entry headword="Delaware (US state)">
    <synonym>Delaware</synonym>
  </entry>
  <entry headword="Georgia (US state)">
    <synonym>Georgia</synonym>
  </entry>
  <entry headword="Georgia (country)">
    <synonym>Georgia</synonym>
  </entry>
  <entry headword="Mongolia (country)">
    <synonym>Mongolia</synonym>
  </entry>
</entity>
```

Туре:	String
Default:	No
Required:	No
Configuration Section:	Any section that you have defined for Eduction settings.
Example:	AllowMultipleResults=All
See Also:	"EntityN" on page 67 "EntityFieldN" on page 67 "NonGreedyMatch " on page 73

# AllowOverlaps

A Boolean that specifies whether Eduction returns more than one entity from any one section of text. To return only one entity from a section of text, set this parameter to False. To return all entities in the text, set this parameter to True.

For more information on overlapping and duplicate matches, refer to IDOL Expert.

Туре:	Boolean
Default:	False
Required:	No
Configuration Section:	Any section that you have defined for Eduction settings.
Example:	AllowOverlaps=True
See Also:	"NonGreedyMatch " on page 73

### CaseNormalization

The case conversion to use for all incoming text. To improve performance, use this parameter to convert all text to lowercase or uppercase before attempting to match text.

This parameter takes one of the following values:

- None. No case conversion.
- Lower. All incoming text is converted to lowercase.
- Upper. All incoming text is converted to uppercase.

If your grammar file consists of only lowercase or only uppercase characters but your text is mixed case, you can improve performance by setting CaseNormalization to Lower or Upper respectively. This provides a greater performance improvement than setting MatchCase to False.

If you set this parameter to Lower or Upper, set MatchCase to True.

Туре:	String
Default:	None
Required:	No
Configuration Section:	Any section that you have defined for Eduction settings.
Example:	CaseNormalization=lower
See Also:	"CaseSensitiveFieldName " on the next page "MatchCase " on page 71

### **CaseNormalization**

The case conversion to use for all incoming text. To improve performance, use this parameter to convert all text to lowercase or uppercase before attempting to match text.

This parameter takes one of the following values:

- None. No case conversion.
- Lower. All incoming text is converted to lowercase.

• Upper. All incoming text is converted to uppercase.

If your grammar file consists of only lowercase or only uppercase characters but your text is mixed case, you can improve performance by setting CaseNormalization to Lower or Upper respectively. This provides a greater performance improvement than setting MatchCase to False.

If you set this parameter to Lower or Upper, set MatchCase to True.

Туре:	String
Default:	None
Required:	No
Configuration Section:	Any section that you have defined for Eduction settings.
Example:	CaseNormalization=lower
See Also:	"CaseSensitiveFieldName " below "MatchCase " on page 71

### CaseSensitiveFieldName

A Boolean that specifies whether to preserve the case of configured field names. By default, the Eduction module converts all field names to uppercase when it produces matches. To preserve the case of the field names, set this parameter to True. This option makes field names case sensitive.

Туре:	Boolean
Default:	False
Required:	No
Configuration Section:	Any section that you have defined for Eduction settings.
Example:	CaseSensitiveFieldName=True
See Also:	

### **CJKNormalization**

This parameter allows you to specify how to normalize Chinese, Japanese, and Korean data before extraction, in all Eduction components.

You can specify the value of CJKNormalization as follows:

- Kana. Half width kana to full width kana.
- OldNew. Old kanji to new kanji.
- Number. Chinese or kanji number characters to ASCII number characters.
- HWNum. Full width number characters to ASCII number characters.

- HWAlpha. Full width alphabet characters to ASCII alphabet characters.
- SimpChi. Traditional Chinese to simplified Chinese.
- FWJamo. Half width jamo to full width jamo.

Separate multiple options with a comma.

Туре:	String
Default:	None
Required:	No
Configuration Section:	Any section that you have defined for Eduction settings.
Example:	CJKNormalization=SimpChi,Kana
See Also:	

### Databases

The names of the databases to which a document belongs. Eduction runs only on documents that belong to the comma-separated list of databases. If you do not list databases, Eduction is run on documents from all databases.

**Note:** If an IDX does not have a DREDBNAME entry for a document, matching is not done on that document. However, if all databases are selected, matching is done.

Туре:	String
Default:	
Required:	No
Configuration Section:	Any section that you have defined for Eduction settings.
Example:	Databases=DB1,DB2,DB3
See Also:	"EntityN" on page 67 "EntityFieldN" on page 67

## **EnableUniqueMatches**

A Boolean that specifies whether to return only unique matches in each document. To return a single occurrence of a particular value, set this parameter to True. When EnableUniqueMatches=True, two Entity/V definitions cannot return the same value, even if they use different patterns. If the same value occurs more than once, only the first instance is returned, even if the matches occur for different entities.

Duplicates display by default unless you set EnableUniqueMatches to True to explicitly remove them.

Туре:	Boolean
Default:	False
Required:	No
Configuration Section:	Any section that you have defined for Eduction settings.
Example:	EnableUniqueMatches=True
See Also:	

### Entities

A list of entities that you want to modify using the post processing script. If you do not set this parameter, you can use the script to modify the matches for every entity.

You can separate multiple entities with a comma, or, you can use wildcard expressions. You can use the \* wildcard to match any number of characters, or the ? wildcard to match a single character. For example, set Entities to phone/\* to apply the script to the phone/landline/gb, phone/mobile/gb entities and so on.

Туре:	String
Default:	None
Required:	No
Configuration Section:	Any section that you have defined for an Eduction post processing task.
Example:	Task0=EductionLuaPostProcessing [EductionLuaPostProcessing] Script=scripts/eduction_post_process.lua Entities=phone/landline/gb,phone/mobile/gb
See Also:	"Script " on page 77 "ProcessEnMasse " on page 74 "TaskN" on page 79

# EntityAdvancedField*N*

A comma-separated list of advanced fields to return.

To use this option you must:

- set OutputSimpleMatch to False for edktool.
- set EnableComponents to True for edktool.

• define components in the entity definition.

You configure EntityAdvancedFieldN in the same way as "EntityFieldN". Specify a commaseparated list of advanced fields that you want to return. The value of the advanced field is the output of simple operations (min, max, sum, and ave) on the values of entity components.

Туре:	String
Default:	None
Required:	No
Configuration Section:	Entity0=testgrammar/testentity EntityField0=FIELD0 EntityAdvancedField0=OfferPrice:max(price1 price2),BidPrice:min(price1 price2)
Example:	AllowOverlaps=True
See Also:	"EntityN" on the next page "EntityZoneN" on page 70

# EntityComponentField*N*

A comma-separated list of entity components that you want to return as fields.

To use this option you must:

- set OutputSimpleMatch to False for edktool.
- set EnableComponents to True for edktool.
- define components in the entity definition.

You configure EntityComponentFieldN in the same way as "EntityFieldN". Specify a commaseparated list of entity components that you want to return as fields.

Туре:	String
Default:	None
Required:	No
Configuration Section:	Any section that you have defined for Eduction settings.
Example:	Entity0=testgrammar/testentity EntityField0=FIELD0 EntityComponentField0=Name,Age
See Also:	"EntityN" on the next page "EntityZoneN" on page 70

# EntityField*N*

A comma-separated list of document fields to associate with the entities specified by the EntityN parameter. If entities are identified in a document, the text is saved in the fields specified by this parameter. The entity field number *N* must match the corresponding Entity*N* number.

A many-to-many relationship exists between the EntityN and EntityFieldN parameters. If an EntityN setting does not have an EntityFieldN setting, text matching the entity is not passed to Eduction.

If no Entity/ settings are provided, EntityField/ settings are ignored, because Eduction automatically generates EntityField/ settings corresponding to each "EntityN" below setting that exists in the selected grammars.

Туре:	String
Default:	None
Required:	No
Configuration Section:	Any section that you have defined for Eduction settings.
Example:	<pre>Entity0=edk_common_entities/ss_number EntityField0=SOCIAL_SECURITY_NUMBER Entity1=edk_common_entities/postal_address EntityField1=SHIPPING_ADDRESS</pre>
See Also:	"EntityN" below "EntitySearchFieldsN" on page 69 "EntityZoneN" on page 70

## EntityN

A comma-separated list of entities to extract. Entities are defined in the resource file identified in the "ResourceFiles" parameter. Replace *N* with the zero-based rank of the entity.

You must associate each entity with a field by using the "EntityFieldN" parameter.

You cannot use the entity name entities/ZoneStartN or entities/ZoneEndN (where N is a numeric value). These entity names are reserved for use by Eduction.

If you do not define an Entity/N parameter, Eduction looks for all entities in all loaded grammar files. In this case, the EntityField/N settings are automatically generated from the entities found in grammar files by converting the entity names to uppercase and replacing slashes with an underscore. For example, if the entity edk\_common\_entities/place is found, Eduction generates the entity field: EDK\_ COMMON\_ENTITIES\_PLACE.

If you want to use several entities, you can use wildcard expressions instead of typing a lengthy comma-separated list. For example:

```
Entity0=place/city1/*,place/city2/*
```

EntityField0=CITY
Entity1=place/\*/spabo
EntityField1=BOLIVIAN\_PLACE

You can use the \* wildcard to match any number of characters, or the ? wildcard to match a single character.

Туре:	String
Default:	None
Required:	No
Configuration Section:	Any section that you have defined for Eduction settings.
Example:	Entity0=edk_common_entities/ss_number EntityField0=SOCIAL_SECURITY_NUMBER EntityZone0=0 Entity1=edk_common_entities/postal_address EntityField1=SHIPPING_ADDRESS EntityZone1=1 ZoneStart0=Social Security: ZoneEnd0=Shipping Address ZoneStart1=Shipping Address: ZoneEnd1=Billing Address
See Also:	"EntityFieldN" on the previous page "EntityMinScoreN" on the next page "EntitySearchFieldsN" on the next page "EntityZoneN" on page 70

# EntityMatchRangeN

A range of matching instances of the entity that are returned. The entity match range number *N* must match the corresponding "EntityN" number. The format of the range is as follows:

<match>\[{-\|,}<match>\]\[,...\]\*

Туре:	String
Default:	None
Required:	No
Configuration Section:	Any section that you have defined for Eduction settings.
Example:	Entity0=edk_common_entities/ss_number EntityMatchRange0=1-3,6,9-

	This example specifies the first through third match for the ss_number entity, as well as the sixth match and all matches starting with the ninth.
See Also:	"EntityN" on page 67

# EntityMinScore*N*

Matches only items with scores equal to or exceeding the threshold. The entity minimum score number *N* must match the corresponding "EntityN" number. The lowest possible score is 0. The upper limit varies depending on the entity.

Туре:	Long
Default:	0
Required:	No
Configuration Section:	Any section that you have defined for Eduction settings.
Example:	Entity0=edk_common_entities/ss_number EntityMinScore0=3
See Also:	"EntityN" on page 67

# EntitySearchFields*N*

The EntitySearchFieldsN parameter enables you to specify the IDX fields to use for an entity, and to set up your Eduction task so that matches for an entity are returned only if they occur in one of the specified fields. If you do not configure search fields for an entity explicitly, Eduction uses the fields specified in the SearchFields parameter. If you do not set a value for the SearchFields parameter, Eduction uses the default settings.

Туре:	String
Default:	None
Required:	No
Configuration Section:	Any section that you have defined for Eduction settings.
Example:	In the following example, matches for the airport/icao entity are returned only if they occur in the STARTAIRPORT or DESTAIRPORT fields. Because the place/state/engus entity has no search fields configured for it, it uses the fields in the SearchFields parameter.
	[Eduction] SearchFields=DRECONTENT Entity0=airport/icao

	EntityField0=AIRPORTCODE EntitySearchFields0=STARTAIRPORT,DESTAIRPORT Entity1=person/femalefirstname/engus EntityField1=FIRSTNAME EntitySearchFields1=PASSENGER_FIRSTNAME Entity2=person/malefirstname/engus EntityField2=FIRSTNAME EntitySearchFields2=PASSENGER_FIRSTNAME Entity3=person/lastname/engus EntityField3=SURNAME EntityField3=SURNAME EntitySearchFields3=PASSENGER_SURNAME Entity4=place/state/engus EntityField4=STATE
See Also:	"EntityN" on page 67 "EntityFieldN" on page 67 "SearchFields " on page 77

# EntityZone*N*

Associates an "EntityN" entity with one or more zones defined using the "ZoneStartN" and "ZoneEndN" parameters. Type the number of the ZoneStartN and ZoneEndN parameters to associate with the "EntityN". Eduction searches for the entity in the specified zones. The entity zone number N must match the corresponding "EntityN" number.

Туре:	Long
Default:	None
Required:	No
Configuration Section:	Any section that you have defined for Eduction settings.
Example:	Entity0=edk_common_entities/ss_number EntityField0=SOCIAL_SECURITY_NUMBER EntityZone0=0 Entity1=edk_common_entities/postal_address EntityField1=SHIPPING_ADDRESS EntityZone1=1 ZoneStart0=Social Security: ZoneEnd0=Shipping Address ZoneStart1=Shipping Address: ZoneEnd1=Billing Address

## LanguageDirectory

Enables tokenization of Chinese, Japanese, Korean, and Thai languages. Set LanguageDirectory to the path of an IDOL Server language directory that contains the relevant sentence breaking libraries and associated data files.

Туре:	String
Default:	None
Required:	No
Configuration Section:	Any section that you have defined for Eduction settings.
Example:	C:\Program Files\IDOLServer\IDOL\langfiles
See Also:	"Locale " below

## Locale

Enables tokenization of Chinese, Japanese, Korean, and Thai languages. Set Locale to one of CHI, JPN, KOR, or THA.

**Note:** The standard grammar files are developed without this setting; HPE recommends that you use this parameter only when you are using custom grammar files that have been developed with the specific tokenization.

Туре:	String
Default:	None
Required:	No
Configuration Section:	Any section that you have defined for Eduction settings.
Example:	Locale=THA
See Also:	"LanguageDirectory " above

## MatchCase

By default, Eduction is case sensitive when matching characters. This default value applies only when no grammar-specific case attribute has been specified for an entity.

To ignore case when matching characters, set this parameter to False.

Туре:	Boolean
Default:	True
Required:	No
Configuration Section:	Any section that you have defined for Eduction settings.
Example:	MatchCase=False
See Also:	

# MatchWholeWord

To match only terms in the text that begin and end on a whole word boundary, set this parameter to True.

To match terms that start and end anywhere, including in the middle of a word in the text, set this parameter to False.

For example, if MatchWholeWord=True, a search for the term 80 does not find a match in the text string 80mph. If MatchWholeWord=False, a search for the term par finds a match in the text string separated.

Туре:	Boolean
Default:	False
Required:	No
Configuration Section:	Any section that you have defined for Eduction settings.
Example:	MatchWholeWord=False
See Also:	"TangibleCharacters " on page 78 "TokenWithPunctuation " on page 79

For more information on modifying the matching behavior by using MatchWholeWord, refer to *IDOL Expert*.

# MaxEntityLength

The maximum number of characters in a returned entry.

Reducing this number can assist performance by preventing Eduction from scanning a long string of text for an entity that is expected to be small.

Туре:	Integer
Default:	256
Allowed Range:	Minimum: 1

	Maximum: 1024
Required:	No
Configuration Section:	Any section that you have defined for Eduction settings.
Example:	MaxEntityLength=100
See Also:	"EntityN" on page 67 "ZoneEndN" on page 80 "ZoneStartN" on page 80

#### MaxMatchesPerDoc

The maximum number of matches to allow in each document.

Туре:	Integer
Default:	Unlimited
Required:	No
Configuration Section:	Any section that you have defined for Eduction settings.
Example:	MaxMatchesPerDoc=15
See Also:	

## NonGreedyMatch

A Boolean that specifies whether to return the shortest match. To configure Eduction to return the shortest match, set NonGreedyMatch to True. If two matches from two different entities start at the same word, and NonGreedyMatch is set to True, Eduction returns only the shortest match.

Setting this parameter to True implicitly disables the AllowOverlaps and AllowMultipleResults parameters. If you have set these parameters, NonGreedyMatch takes precedence.

For more information on how to configure the Eduction matching behavior using NonGreedyMatch, refer to *IDOL Expert*.

Туре:	Boolean
Default:	False
Required:	No
Configuration Section:	Any section that you have defined for Eduction settings.

Example:	NonGreedyMatch=True
See Also:	"AllowMultipleResults " on page 60 "AllowOverlaps " on page 61

### NumTasks

The number of post-processing tasks that you want to configure.

See "Lua Post-Processing" on page 34 for more information.

Туре:	Integer
Default:	None
Required:	No
Configuration Section:	[PostProcessingTasks]
Example:	NumTasks=1
See Also:	"TaskN" on page 79

#### OutputScores

Set this parameter to True to include the score associated with a match in the output from an extraction task. If the output is in .IDX format, the score is added as a new DREFIELD, with the field name SCORE. If the output is in XML format, the score is added as an attribute with the name "score".

Туре:	Boolean
Default:	False
Required:	No
Configuration Section:	Any section that you have defined for Eduction settings.
Example:	OutputScores=True
See Also:	

Note: This parameter is used by edktool only.

#### ProcessEnMasse

Configures an en masse post-processing task. If you set ProcessEnMasse to True, your postprocessing script takes the entire set of educed matches as its input argument, rather than a single match. The script can thus look at all the matches at once and modify them accordingly. A Boolean that specifies whether to consider and modify all of the matches at the same time. For example, to increase the score of a match if it is found near other matches, you must consider all of the matches together.

- When ProcessEnMasse=False, the Lua post processing script takes an individual match as its input argument.
- When ProcessEnMasse=True, the Lua post processing script takes the entire set of matches as its input argument.

Туре:	Boolean
Default:	False
Required:	No
Configuration Section:	Any section that you have defined for an Eduction post processing task.
Example:	PostProcessingTask0=EductionLuaPostProcessing [EductionLuaPostProcessing] Script=scripts/eduction_post_process.lua ProcessEnMasse=True
See Also:	"Entities" on page 65 "Script " on page 77 "TaskN" on page 79

### RedactedOutput

Set this parameter to True to enable redaction of sensitive information in the output text.

You can also set **one** of "RedactionOutputString" or "RedactionReplacementCharacter"; if neither are set, the default behavior is to replace redacted text with [redacted] in the output. If both are configured, RedactionReplacementCharacter takes precedence.

Туре:	Boolean
Default:	False
Required:	No
Configuration Section:	Any section that you have defined for Eduction settings.
Example:	RedactedOutput=False
See Also:	

## RedactionOutputString

A string that replaces redacted information in the output text.

Туре:	String
Default:	[redacted]
Required:	No
Configuration Section:	Any section that you have defined for Eduction settings.
Example:	RedactionOutputString=[censored]
See Also:	

#### RedactionReplacementCharacter

Туре:	String
Default:	Use [redacted] instead.
Required:	No
Configuration Section:	Any section that you have defined for Eduction settings.
Example:	RedactionReplacementCharacter=*
See Also:	

A single character that replaces each character in redacted text.

### ResourceFiles

The full path to a compiled ECR file containing Eduction grammar entries. At least one resource file is required.

You can specify multiple resource files either by separating them with commas, or by using wildcard expressions. You can use the \* wildcard to match any number of characters, or the ? wildcard to match a single character. For example, set ResourceFiles to <grammar\_files\_directory>/sentiment\_ \*.ecr to use all available sentiment grammars without having to type a lengthy comma-separated list.

Туре:	String
Default:	None
Required:	Yes

Configuration Section:	Any section that you have defined for Eduction settings.
Example:	ResourceFiles=C:\MyGrammar\gram1.ecr,C:\MyGrammar\gram2.ecr
See Also:	

## Script

The path to the Lua script that you want to run to process the data returned by the Eduction module.

Туре:	String
Default:	None
Required:	No
Configuration Section:	Any section that you have defined for an Eduction post processing task.
Example:	Script=./scripts/checksum.lua
See Also:	"Entities" on page 65 "ProcessEnMasse " on page 74 "TaskN" on page 79

## SearchFields

A comma-separated list of Eduction fields to search for entities. You can search the following Eduction fields:

- DREREFERENCE
- DRETITLE
- SUMMARY
- DRECONTENT

You can also add any customized fields present in the Eduction database to this list. You must specify at least one field to search, otherwise no results return.

Туре:	String
Default:	DRETITLE, SUMMARY, DRECONTENT
Required:	No
Configuration Section:	Any section that you have defined for Eduction settings.
Example:	SearchFields=DRECONTENT,DRETITLE

See Also:	"EntityN" on page 67
	"EntitySearchFieldsN" on page 69

## SuppressMatchLogging

Set this parameter to True to suppress log entries for every entity and zone pattern found in a document.

When logging is set to Full in the Eduction configuration file, Eduction makes a log entry for every entity and zone pattern found in a document. If you set this parameter to True, these log entries are suppressed. This option is useful when you want to log the performance timing information, but do not want the verbose match entries.

You can also set this parameter in Eduction Server. If you set logging to Full in the Eduction Server configuration file, the server records a log entry for every entity match found. You can set SuppressMatchLogging to True to suppress these log entries.

Туре:	Boolean
Default:	False
Required:	No
Configuration Section:	Any section that you have defined for Eduction settings.
Example:	SuppressMatchLogging=True
See Also:	

#### TangibleCharacters

A list of punctuation characters to treat as part of the word, rather than as word boundaries. By default almost all punctuation characters are treated as word boundaries.

Note: You cannot specify spaces, returns, and tabs as TangibleCharacters.

This parameter has no effect when "MatchWholeWord " is set to False.

Туре:	String
Default:	None
Required:	No
Configuration Section:	Any section that you have defined for Eduction settings.
Example:	TangibleCharacters=-/\@
See Also:	"MatchWholeWord " on page 72 "TokenWithPunctuation " on the next page

For more information on using TangibleCharacters to specify punctuation characters to match, or to match punctuation at the start of a match, refer to *IDOL Expert*.

#### Task N

The name of an Eduction post-processing task to run. This parameter specifies the name of a section in the Eduction configuration file that contains the parameters required to run the task. To run multiple tasks, use numbered parameters (Task0,Task1, and so on).

You can use a post processing task to modify the output from the Eduction module, or format the output to meet your requirements. See "Lua Post-Processing" on page 34 for more information.

Туре:	String
Default:	None
Required:	No
Configuration Section:	Any section that you have defined for Eduction settings.
Example:	Task0=EductionLuaPostProcessing [EductionLuaPostProcessing] Script=scripts/eduction_post_process.lua
See Also:	"Script " on page 77 "Entities" on page 65 "ProcessEnMasse " on page 74 "NumTasks " on page 74

### TokenWithPunctuation

A Boolean that specifies whether to treat all punctuation characters as part of a word token, rather than treating them as word boundaries. Setting this parameter to True is equivalent to setting the TangibleCharacters parameter to all punctuation characters.

This parameter has no effect when MatchWholeWord is set to False.

Туре:	Boolean
Default:	False
Required:	No
Configuration Section:	Any section that you have defined for Eduction settings.
Example:	TokenWithPunctuation=True
See Also:	"MatchWholeWord " on page 72 "TangibleCharacters " on the previous page

For more information on using TokenWithPunctuation to configure all punctuation marks as tangible characters, refer to *IDOL Expert*.

### ZoneEnd*N*

An Eduction regular expression that defines the end point of the zone. Replace *N* with the zero-based rank order of the zone description.

A zone is a section of a field defined by a starting and ending pattern. Zones locate entities in parts of a field. If you do not add zone entries, the entire field is matched for text. If the ending pattern is absent, the search begins at a match for the starting pattern and continues until the end of the field.

Use the "EntityZoneN" parameter to associate an entity identified in an "EntityN" parameter with one or more zones defined using the "ZoneStartN" and ZoneEndN parameters.

Туре:	String
Default:	None
Required:	No
Configuration Section:	Any section that you have defined for Eduction settings.
Example:	ZoneStart0=Social Security: ZoneEnd0=Shipping Address ZoneStart1=Shipping Address: ZoneEnd1=Billing Address
See Also:	"EntityN" on page 67 "EntityZoneN" on page 70 "ZoneStartN" below

Note: You must choose start and end patterns that do not match the same text in a field.

## ZoneStart*N*

An Eduction regular expression that defines the starting point of the zone. Replace *N* with the zerobased rank of the zone.

A zone is a section of a field defined by a starting and ending pattern. Zones locate entities in parts of a field. If you do not add zone entries, Eduction searchs the entire field. If a starting pattern is absent, the search begins at the start of the field and ends with a match for the ending pattern.

Use the "EntityZoneN" parameter to associate an entity identified in an "EntityN" parameter with one or more zones defined using the ZoneStartN and "ZoneEndN" parameters.

Note: You must choose start and end patterns that do not match the same text in a field.

Туре:	String
Default:	None
Required:	No
Configuration Section:	Any section that you have defined for Eduction settings.
Example:	ZoneStart0=Social Security: ZoneEnd0=Shipping Address ZoneStart1=Shipping Address: ZoneEnd1=Billing Address
See Also:	"EntityN" on page 67 "EntityZoneN" on page 70 "ZoneEndN" on the previous page

### Configuration Parameters Used by edktool Only

The following parameters are used by edktool only, and are ignored by Eduction.

EnableComponents	81
OutputSimpleMatchInfo	81

#### EnableComponents

Set this parameter to False to return only the entity. Set it to True to return the entity and all the components of the entity.

Туре:	Boolean
Default:	False
Required:	No
Configuration Section:	Any section that you have defined for Eduction settings.
Example:	EnableComponents=True
See Also:	"OutputSimpleMatchInfo" below

This parameter requires OutputSimpleMatchInfo to be set to False.

#### **OutputSimpleMatchInfo**

When edktool is used with both the extract option and the option to generate a list of matches, setting OutputSimpleMatchInfo to True generates basic match information only, such as document, entity, position, and original text.

If OutputSimpleMatchInfo=True, the EnableComponents setting has no effect and reverts to False.

Туре:	Boolean
Default:	False
Required:	No
Configuration Section:	Any section that you have defined for Eduction settings.
Example:	OutputSimpleMatchInfo=True
See Also:	"EnableComponents" on the previous page

# Match Validity

Order of Returned Matches
 82

The order in which a match is assessed for its validity is as follows:

- If the match is not found inside one of the required zones, discard it.
- If the match does not meet the minimum score requirement, discard it.
- If duplicates are allowed:
  - If the instance of the match is allowable, count this instance and return the match.
  - Otherwise, count this instance and discard it.
- If duplicates are not allowed for the entity field:
  - If the matched text has been found before, discard it.
  - Otherwise, if the instance of the match is allowable, count this instance and return the matched text.
  - If the instance of the match is not allowable, count this instance and discard it.

### **Order of Returned Matches**

When multiple fields in a document are selected for parsing, the field order in which matches are returned is as follows:

- DREREFERENCE
- DRETITLE
- DRECONTENT
- Any remaining fields in the order in which they are specified.

# **Chapter 4: Standard Grammars**

This chapter contains specific information concerning the standard grammars that come with Eduction.

- "File Names"
- "Standard Grammar Compiled"
- "Standard Grammar Source"

# **File Names**

• Sentiment	Grammars	
<ul> <li>Polarity \$</li> </ul>	Scoring	
<ul> <li>Verb Ser</li> </ul>	ntiment Transitivity	
Place Nam	e Disambiguation	

File names consist of up to four parts:

- Basic entity type. For example, *place*, *number*, or *person*.
- Further detail on the basic type. For example, *malefirstname* or *ss* for Social Security number. This part is optional, and is preceded by an underscore.
- Language. The three-character ISO 639-2/B code in which the grammar was written. For example, *eng* for English. It is preceded by an underscore.
- **Country**. The two-character ISO 3166-1 code describing the country for which the grammar was written. For example: *us* for the United States. This part is optional if the grammar does not target a specific country (for example, a credit card number). It is preceded by an underscore.

**Note:** Entity names follow the same four-part structure, except for the basic type. The further detail and language/country parts are separated by forward slashes. The language code and the optional country code are concatenated.

### **Sentiment Grammars**

Polarity Scoring	
Verb Sentiment Transitivity	

Eduction includes standard grammars designed to identify those phrases in a passage of text that indicate positive or negative sentiment. These grammars can also identify which sentiments are expressed for which topics.

The sentiment grammar files also have 'lite' counterparts. These can process data up to twice as fast compared to the full versions, depending on language. The 'lite' versions are identical to the full versions in most respects, but they do not support components or user modification. HPE recommends

that you use the 'lite' versions except in cases where you want to enable components or modify the built-in dictionaries.

The 'lite' versions are distinguished from the full versions by the addition of *lite* to the file name, preceded by an underscore. For example, the file name of the Chinese sentiment grammar file is sentiment\_chi.ecr, and the file name of the 'lite' version is sentiment\_chi\_lite.ecr.

All sentiment analysis grammar files except sentiment\_basic\_eng.ecr now support components. You can extract the SENTIMENT and TOPIC components in most matches.

#### **Polarity Scoring**

The Arabic, Chinese, Czech, English, French, German, Italian, Polish, Portuguese, Russian, Spanish, and Turkish sentiment grammars (sentiment\_ara.ecr, sentiment\_chi.ecr, sentiment\_cze.ecr, sentiment\_eng.ecr, sentiment\_fre.ecr, sentiment\_ger.ecr, sentiment\_ita.ecr, sentiment\_pol.ecr, sentiment\_por.ecr, sentiment\_rus.ecr, sentiment\_spa.ecr, and sentiment\_tur.ecr) support *polarity scoring*. This is a number, usually between 0.50 and 1.50, that represents the strength of the sentiment in the matched phrase. For example:

- a strongly positive or negative phrase might have a score of 1.35
- a typical phrase might have a score of 1.00
- a match where the sentiment is weak or ambiguous might have a score of 0.60

You can edit the user modification files (sentiment\_user\_ara.xml, sentiment\_user\_chi.xml, sentiment\_user\_cze.xml, sentiment\_user\_eng.xml, sentiment\_user\_fre.xml, sentiment\_ user\_ita.xml, sentiment\_user\_pol.xml, sentiment\_user\_por.xml, sentiment\_user\_rus.xml, sentiment\_user\_spa.xml, and sentiment\_user\_tur.xml) to increase the scores of words in the dictionaries. For example, add the following on a new line in the user modification file to modify the existing entry flexible so that it has a score of 1.23:

" <entry score="1.23" headword="flexible"/>"

**Note:** sentiment\_basic\_eng.ecr does not support polarity scoring.

#### Verb Sentiment Transitivity

The sentiment analysis files for Arabic, Chinese, Czech, English, French, German, Italian, Polish, Portuguese, Russian, Spanish, and Turkish (sentiment\_ara\_ecr, sentiment\_chi.ecr, sentiment\_ cze.ecr, sentiment\_eng.ecr, sentiment\_fre.ecr, sentiment\_ger.ecr, sentiment\_ita.ecr, sentiment\_pol.ecr, sentiment\_por.ecr, sentiment\_rus.ecr, sentiment\_spa.ecr, and sentiment\_tur.ecr) support *verb sentiment transitivity*. This enables the TOPIC components of the matches to determine what the sentiment is about with more accuracy by using advanced contextual understanding of whether that sentiment is being expressed about the subject or object of the sentence. For example, given two matches, x likes y and x wins at y, the grammar files can determine that the first match is a positive statement about y, whereas the second match is a positive statement about x.

## **Place Name Disambiguation**

Ambiguous names in all place grammars have been given a score of 0.98 so that you can filter them out by setting EntityMinScoreN to 0.99. For example, if you want to use the place/state/engau entity to extract Australian state names using the place\_engau.ecr grammar file, you can set EntityMinScoreN to 0.99 to filter out ambiguous names such as *Victoria*.

# Standard Grammar – Compiled

The following sections list the compiled grammar files included with Eduction.

Note: All the Chinese grammar files support traditional Chinese.

Α

File	Entity	Description
address_au.ecr	address/postcode/au address/state_postcode/au	Australian postal codes. For example, <i>2600</i> . Australia state or territory, and postal code. For example, <i>NSW 2060</i> .
	address/city_state_postcode/au address/au	<ul> <li>Australian city, state or territory, and postal code. For example, <i>North Sydney, NSW 2060</i>.</li> <li>Any Australian address. For example: Shop 17, Winnellie Shopping Centre, 347 Stuart Hwy, Winnellie, NT, 0820.</li> <li>P.O.Box 27, Armadale North, Victoria, 3143, AUSTRALIA.</li> <li>121 North Seal Way, Cocos Keeling Islands, WA, 6799.</li> <li>Eduction supports all common delimiters, including newlines.</li> </ul>
address_ca.ecr	address/postcode/ca address/region_postcode/ca address/city_region_postcode/ca address/ca	<ul> <li>Canadian postal codes. For example, <i>T2P-0B4</i>, <i>T2P0B4</i>, or <i>T2P 0B4</i>.</li> <li>Canadian province or territory, and postal code. For example, <i>Alberta, T2P0B4</i>.</li> <li>Canadian city, province or territory, and postal code. For example, <i>Calgary, Alberta, T2P 0B4</i>.</li> <li>Any Canadian address. For example: 240 4th Avenue S.W., Suite 600, Calgary, Alberta T2P 4H4, Canada.</li> </ul>

File	Entity	Description
		124 Av de la Peine, Montreal QC, H3Z 2Y7.
		Suite 600, 222-3rd Ave S.W., Calgary Alberta, T2P 0B4.
		Eduction supports all common delimiters, including newlines.
address_cn.ecr	address/pc/chicn	Chinese postal code.
	address/chicn	Any Chinese address.
	address/engcn	A Chinese address in English.
	address/cn	A Chinese address in Chinese or English.
address_de.ecr	address/postcode/de	German postal code. For example, 80639.
	address/postcode_city/de address/de	German postal code, and city. For example, <i>80639, München</i> .
		Any German address. For example: Hewlett-Packard-Straße 1, 61352, Bad Homburg vor der Höhe.
		Postfach 10 01 65, 32547, Bad Oeynhausen, GERMANY.
		Grüner Weg 6, 61169, Friedberg, GERMANY.
		Eduction supports all common delimiters, including newlines.
address_eng.ecr	address/strnum/eng	Street numbers. For example, 12a or 14-17B.
	address/pobox/eng	Post office box numbers. For example, PO Box 26.
	address/pmb/eng	Private mail box number. For example, <i>Private Mail Box</i> 26.
	address/pmb_or_pobox/eng address/street_pre/eng	Post office box or private mail box number.

File	Entity	Description
	address/street_hwy/eng address/street_grid/eng address/street/eng address/street_corner/eng address/street_all/eng address/suite/eng address/floor/eng address/floor_or_suite/eng address/unitshipmil/eng address/building/eng	<ul> <li>Special street type that prefixes street numbers. For example, <i>Highway Contract, HC</i>.</li> <li>Highway. For example, <i>City Route</i>.</li> <li>Grid address. For example, <i>400W350N</i>.</li> <li>A street. For example, <i>Cowley Road</i> or <i>5th Street NW</i>.</li> <li>A street corner. For example, <i>Corner King Street &amp; Quee Street</i>.</li> <li>Any street For example, <i>12a Carlisle Lane</i>.</li> <li>Suite number. For example, <i>Suite 1</i>.</li> <li>Floor or level number. For example, <i>3rd Floor, Second Floor, Level 8</i>.</li> <li>A floor or suite number.</li> <li>A military address analogous to a street address.</li> <li>A building. For example, <i>Spear Tower</i>.</li> </ul>
address_es.ecr	address/postcode/es address/postcode_city/es address/es	<ul> <li>Spanish postal code. For example, 19208.</li> <li>Spanish postal code and city. For example, 19208</li> <li><i>Guadalajara</i>.</li> <li>Any Spanish address. For example:</li> <li>Av. de las Cortes de Cádiz, s/n, C. C. El Corte Inglés, 11011, Cádiz.</li> <li>Avda. Alfonso XIII, 6, Santander, España.</li> <li>Calle de la Fundición, 3, 33206, Gijón, Spain.</li> <li>Eduction supports all common delimiters, including newlines.</li> </ul>
address_fr.ecr	address/postcode/fr	French postal codes. For example, 75008.

File	Entity	Description
	address/postcode_city/fr address/fr	French postal code, city, and optional CEDEX. For example, <i>75008, Paris</i> .
		Any French address. For example: 3, Avenue Denis Semeria, Saint-Jean-Cap-Ferrat, Provence-Alpes-Côte d'Azur, 06230, France.
		950 route des Colles - BP 27, 06901 Valbonne Sophia Antipolis.
		Bât G1 147 r Oberkampf, 75011 PARIS.
		Eduction supports all common delimiters, including newlines.
address_fre.ecr	address/strnum/fre	A street number. For example, 12a or 14-17B.
	address/pobox/fre address/park/fre address/building/fre address/delivery_point/fre	Post office box number in French. For example, <i>Boite</i> <i>Postale 26.</i> A business park in French. For example, <i>Technopark de</i> <i>Marseille.</i>
	address/street_type/fre address/street/fre address/street_all/fre address/house_type/fre	<ul> <li>A building. For example, <i>Château de Chambord</i>.</li> <li>A delivery point in French. For example, <i>BÂTIMENT 15</i>.</li> <li>A street type in French. For example, <i>Rue</i>.</li> <li>A street in French. For example, <i>Rue Pierre Charron</i>.</li> <li>Any street in French.</li> <li>A house type in French. For example, <i>Residence</i>.</li> </ul>
address_gb.ecr	address/postcode/gb address/city_county_postcode/gb address/gb	United Kingdom postal codes. For example, <i>GY9 3UX</i> . UK city, optional county/country name, post code, and optional place name. For example, <i>Cambridge, CB4</i> <i>0WZ</i> .

File	Entity	Description
		Any United Kingdom address. For example: Cambridge Business Park, Cowley Road, Cambridge, CB4 0WZ.
		12-14 The Diamond, Londonderry, Northern Ireland, BT4 6HW.
		105 Piccadilly, (First Floor), London, W1J 7NJ.
		Unit D, Acorn Business Park, Ling Road, Tower Park, Poole, Dorset, BH12 4NZ.
		44 Dorset Road, Providenciales, TURKS AND CAICOS ISLANDS.
		Eduction supports all common delimiters, including newlines.
address_ger.ecr	address/stmum/ger	A street number. For example, 12a.
	address/pobox/ger	A post office box number in German. For example, <i>Postfach 26.</i>
	address/street/ger	A street in German. For example, 12 Romanstr.
address_it.ecr	address/postcode/it	Italian postal code. For example, 12345 or IT-98765.
	address/postcode_city/it	Italian postal code and city. For example, 52100 Arezzo.
	address/it	Any Italian address. For example: <i>Strada del Masarone 67, 13900 Biella (MI)</i> .
		Via Balbi 3 e 40 16126 Genova.
		Via Mascarella nº 21/3, 40131 Bologna, Italia.
		Eduction supports all common delimiters, including newlines.
address_ita.ecr	address/strnum/ita	Italian street number. For example, 12a.

File	Entity	Description
	address/pobox/ita address/street_type/ita address/street/ita	A post office box number in Italian. For example, <i>Casella postale 26</i> . A street type in Italian. For example, <i>Via</i> or <i>Lungomare</i> . An entire street name in Italian. For example, <i>Via del</i>
		Fosso de Dragoncello.
address_jp.ecr	address/postcode/jp	Japanese postal code.
address_spa.ecr	address/strnum/spa	A street number. For example, 12a or 14-17B.
	address/pobox/spa	A post office box number in Spanish. For example,
	address/street_type/spa	Apartado de correos 26.
	address/street_name/spa	A street type in Spanish or in another language spoken in Spain. For example, <i>Calle</i> or <i>Passeig</i> .
	address/street/spa	A Spanish name that may refer to a street. For example, 26 de Marzo de 1824 or Trujillo. These are often used for street names in South America without a street type such as <i>Calle</i> .
	address/business_area/spa	An entire street name in Spanish. For example, <i>Calle de La Habana</i> .
		A shopping centre or business park in Spanish. For example, <i>Parque Tecnológico de Andalucía</i> .
address_us.ecr	address/zipcode/us	U.S. ZIP codes. For example, 94070-1234.
	address/city_state_zipcode/us address/military/us	U.S. city, state, and ZIP code. For example, <i>Chicago, IL</i> 80803.
	address/us	U.S. military address.
	auuressius	Any U.S. address. For example: 30 South Wacker Drive, 22nd Floor, Chicago, IL 60606.
		P.O. Box 29, Sometown, AL 12345.

File	Entity	Description
		5758 West Las Positas Blvd, Suite 100, Pleasanton, CA 94588.
		1 Market Street, Spear Tower, Suite 1900, San Francisco, CA 94105.
		Eduction supports all common delimiters, including newlines.
age_eng.ecr	age/all/eng	An age in English.
age_fre.ecr	age/all/fre	An age in French.

## В

File	Entity	Description
bank.ecr	bank/engca	Canadian banks.
	bank/engb	UK banks.
	bank/engus	U.S. banks.

# С

File	Entity	Description
company_chicn.ecr	company/all/chicn	Chinese company.
company_dutnl.ecr	company/top500/dutnl company/designator/dutnl	Top 500 Dutch companies. Dutch company identifiers.
company_engau.ecr	company/law/engau	Law firms in Australia.
company_engca.ecr	company/tsx60/engca company/TSXVenture50/engca company/all/engca	A Canadian TSX60 company. A Canadian TSX Venture 50 company. Any Canadian company.
company_enggb.ecr	company/LSE/enggb company/law/enggb company/ftse100/enggb company/all/enggb	A United Kingdom company listed on the London Stock Exchange. Law firms in the United Kingdom. A FTSE 100 United Kingdom company. Any United Kingdom company.
company_engjp.ecr	company/nikkei225/engjp company/all/engjp	A Nikkei225 Japanese company. Any Japanese company.
company_engus.ecr	company/fortune_1000_2008/engus company/sp500/engus company/major_company/engus company/law/engus company/fortune_500/engus	<ul><li>The 2008 list of Fortune 1000 companies.</li><li>U.S. S&amp;P 500 companies.</li><li>Major U.S. companies.</li><li>Law firms in the United States.</li><li>A company that has featured in the Fortune 500 list at any time since 2011.</li></ul>

File	Entity	Description
	company/forbes_largest_private_ companies2010/engus	The 2010 list of Forbes largest companies.
	company/all/engus	All U.S. companies.
company_frefr.ecr	company/CAC_40/frefr	A French CAC 40 company.
	company/CAC_40_stocksymbol/frefr	A French CAC 40 company stock symbol.
	company/CAC_next_20/frefr	A French CAC Next 20 company.
	company/CAC_next_20_stocksymbol/frefr	A French CAC Next 20 company stock symbol.
	company/CAC_mid_60/frefr	A French CAC Mid 60 company.
	company/CAC_small/frefr	A French CAC Small company.
	company/SBF_120/frefr	A French SBF 120 company.
	company/all/frefr	Any French company.
company_gerde.ecr	company/dax/gerde	A German DAX company.
	company/dax_stocksymbol/gerde	A German DAX company stock symbol.
	company/cdax/gerde	A German CDAX company.
	company/hdax/gerde	A German HDAX company.
	company/mdax/gerde	A German MDAX company.
	company/sdax/gerde	A German SDAX company.
	company/tecdax/gerde	A German TecDAX company.
	company/all/gerde	Any German company.
company_jpnjp.ecr	company/nikkei225/jpnjp	A Japanese Nikkei 225 company.
	company/all/jpnjp	Any Japanese company.
company_korkr.ecr	company/all/korkr	Any Korean company.

File	Entity	Description
company_law_eng.ecr	company/law_sgl/eng	Law firms with single-word names.
	company/law_multi/eng	Law firms with multiple-word names. When names include commas and ampersand characters, the entity includes up to three versions of the name:
		• full name
		with commas removed
		<ul> <li>with commas and ampersand removed</li> </ul>
		All suffixes are removed for data in these entities.
company_other_eng.ecr	company/designator/eng	A company designator. For example, Corp, Inc.
	company/org_legal/eng	Legal practice extensions. For example, LLC, PC.
	company/common_end_word/eng	A common company name end word. For example,
	company/non_name/eng	Partners, Bros.
	company/business/eng	A non-specific name used in a company name. For example, <i>American, National</i> .
		A business term in a company name. For example, <i>Resorts, Capital, Accountants.</i>
company_rusru.ecr	company/all/rusru	Any Russian company.

# D

File	Entity	Description
date_chi.ecr	date/season/chi	The four seasons in Chinese.
	date/season_simplified/chi	The four seasons in simplified Chinese.
	date/solar_term/chi	The solar terms in Chinese.
	date/solar_term_simplified/chi	The solar terms in simplified Chinese.
	date/yyyy/chi	The year in Chinese.
	date/yyyy_simplified/chi	The year in simplified Chinese and ASCII numbers.
	date/mm/chi	The month in Chinese.
	date/mm_simplified/chi	The month in simplified Chinese and ASCII numbers.
	date/ddd/chi	The day of the week in Chinese.
	date/ddd_simplified/chi	The day of the week in simplified Chinese.
	date/rel_period/chi	A period relative to the current date in Chinese.
	date/rel_period_simplified/chi	A period relative to the current date in simplified Chines
	date/period/chi	A fixed period of time in Chinese.
	date/period_simplified/chi	A fixed period of time in simplified Chinese.
	date/rel_day/chi	A day relative to the current date in Chinese.
	date/rel_day_simplified/chi	A day relative to the current date in simplified Chinese.
	date/ddd_dd/chi	The day of the week and the day of the month in Chines
	date/ddd_dd_simplified/chi	The day of the week and the day of the month in simplified Chinese and ASCII numbers.
	date/ddd_mmdd/chi	The day of the week and the month and day in Chinese.

File	Entity	Description
	date/ddd_mmdd_simplified	The day of the week and the month and day in simplifier Chinese and ASCII numbers.
	date/mmdd/chi	The month and day in Chinese.
	date/mmdd_simplified date/mmdd_ddd/chi date/mmdd_ddd_simplified/chi date/yyyymmdd/chi date/yyyymmdd_simplified/chi date/yyyymmdd_ddd/chi date/yyyymmdd_ddd_simplified/chi	The month and day in simplified Chinese and ASCII numbers. The month, day, and day of the week in Chinese. The month, day, and day of the week in simplified Chinese and ASCII numbers. The year, month, and day in Chinese. The year, month, and day in simplified Chinese and ASCII numbers.
	date/lunar_mmdd/chi date/lunar_mmdd_simplified/chi date/chi date/simplified/chi date/day_and_time/chi date/day_and_time_simplified/chi	<ul> <li>The year, month, day, and day of the week in Chinese.</li> <li>The year, month, day, and day of the week in simplified Chinese and ASCII numbers.</li> <li>The month and the day of the lunar calendar in Chinese</li> <li>The month and the day of the lunar calendar in simplifie Chinese and ASCII numbers.</li> <li>A date in any format in Chinese.</li> <li>A date in any format in simplified Chinese and ASCII numbers.</li> <li>A time of day on a specific or relative date in chinese.</li> <li>A time of day on a specific or relative date in simplified Chinese and ASCII numbers.</li> </ul>
date_eng.ecr	date/season/eng date/year/eng	The four seasons in English. For example, <i>Winter</i> , <i>Spring</i> .

File	Entity	Description
	date/mmm/eng	A year in English, in any format.
	date/ddd/eng	The month in English, written in full or in short form. For example, <i>September</i> , <i>Sept.</i>
	date/rel_period/eng date/rel_day/eng	The day of the week in English. For example, <i>Monday</i> , <i>Tuesday</i> .
	date/mmmdd/eng	A period relative to the current date in English.
		A day relative to the current date in English.
	date/ddmmm/eng	The month and day in English. For example, <i>January 5th</i> , <i>January 5</i> , or <i>January the 5th</i> .
	date/day_date/eng	The day and month in English. For example, <i>5th January</i> , <i>5 January</i> , or <i>5th of January</i> .
	date/month_dd_year/eng date/dd_month_year/eng	The date preceded by the day of the week in English. For example, <i>Sat January 5, Saturday the 5th Jan</i> .
	date/day_date_year/eng	The month, day, and year in English. For example, <i>January 5th, 2008</i> .
	date/mmm_year/eng	The day, month, and year in English. For example, <i>5th January, 2008</i> .
	date/eng	The date and year, preceded by the day of the week, in English. For example, <i>Saturday, January 5th, 2008</i> .
		The month and year in English. For example, <i>January 2008</i> .
		A date in any format in English. Supported formats include:
		Date and month, with optional day and optional year:
		• 04 Oct 2008
		4th October 2008

File	Entity	Description
		<ul> <li>4 Oct</li> <li>4th of October 2008</li> <li>October 4th 2008</li> <li>4th Oct '08</li> <li>04 OCTOBER '08</li> <li>Saturday, October the 4th</li> <li>Sat 4th of Oct</li> <li>SAT URDAY 4 OCTOBER 2008</li> <li>SAT OCT 4</li> <li>Sat. 4 Oct. 2008</li> <li>Extra delimiter support for formats where the year is present:</li> <li>04_OCT_2008</li> <li>4.10.08</li> <li>04/10/2008</li> <li>Saturday 4-10-08</li> <li>04102008 (years 1970-2029 only)</li> <li>28-10-2008</li> <li>10/28/08</li> <li>OCT 28 2008</li> </ul>
date_fre.ecr	date/season/fre date/ddd/fre date/mmm/fre date/year/fre date/ddmmm/fre	<ul> <li>The seasons in French. For example, <i>l'Hiver, saison de pluies</i>.</li> <li>A day of the week, in French. For example, <i>Lundi, Mara VEN</i>.</li> <li>Month, written in full or in short form, in French. For example, <i>Septembre, Sept</i>.</li> </ul>

File	Entity	Description
	date/day_date/fre	A year in any format.
	date/date_year/fre	The day and month in French. For example, <i>5e Janvier</i> , <i>5 Janvier</i> .
	date/day_date_year/fre	The day and month in French, preceded by the day of the week. For example, <i>Samedi, 5 Janvier</i> .
	date/mmm_year/fre date/fre	The day, month, and year in French. For example, 5 <i>Janvier, 2008</i> .
		The day, month, and year in French, preceded by the day of the week. For example, <i>Samedi, 5 Janvier, 2008</i> .
		The month and year in French. For example, <i>Janvier, 2008</i> .
		A date in any format in French. Supported formats include:
		Date and month, with optional day and optional year:
		• 04 OCT. 2008
		4ième Octobre 2008
		• 4 Oct
		• 4 10 '08
		• 04 OCTOBRE '08
		Samedi, 4 Oct
		SAMEDI 4 OCTOBRE 2008
		• Sam. 4 Oct. 2008
		Extra delimiter support for formats where the year is present:
		• 04_OCT_2008
		• 04/10/2008

File	Entity	Description
		• Samedi 4-10-08
date_ger.ecr	date/ddd/ger date/mmm/ger date/ddmmyyyy_dotspace/ger date/ddy_date/ger date/day_date/ger date/day_date_year/ger date/ger	<ul> <li>04102008 (years 1970-2029 only)</li> <li>A day of the week in German. For example, <i>Montag</i>, <i>Dienstag</i>.</li> <li>A month in German. For example, <i>März</i>.</li> <li>A year in any format.</li> <li>dd. mm. yyyy. For example, <i>5. 1. 2008</i>.</li> <li>The day and month in German. For example, <i>5 Januar</i>.</li> <li>The day and month in German. For example, <i>5 Januar</i>.</li> <li>The day and month in German, preceded by the day of the week. For example, <i>Samstag</i>, <i>5. Januar</i>.</li> <li>The day, month, and year in German. For example, <i>5. Januar</i>, <i>2008</i>.</li> <li>The day, month, and year in German. For example, <i>5. Januar</i>, <i>2008</i>.</li> <li>A date in any numeric format in German. Supported formats include:</li> <li>Date and month, with optional day and optional year:</li> <li>04 Okt 2008</li> <li>4. okt</li> <li>4 Oktober '08</li> <li>04 OCT. '08</li> <li>04. 2. 2007</li> <li>Samstag, 03.2.2007</li> <li>SONNABEND 4 OKTOBER 2008</li> </ul>

File	Entity	Description
		• SA 04 OKT
		• Sa. 4. Okt. 2008
		Extra delimiter support for formats where the year is present:
		• 04_OKT_2008
		• 04/10/2008
		• SA. 04-Okt-2008
		• 04102008 (years 1970-2029 only)
	date/mmm_year/ger	• 28-10-2008
		The month and year in German. For example, <i>Januar 2008</i> .
date_ita.ecr	date/season/ita	The seasons in Italian. For example, <i>la primavera, l'inverno</i> .
	date/ddd/ita	A day of the week in Italian. For example, <i>lunedi</i> , MAR.
	date/mmm/ita	A month in Italian. For example, gen., FEBBRAIO.
	date/year/ita	A year in any format.
	date/ddmmm/ita	
	date/day_date/ita	The day and month in Italian. For example, 5 di gennaio.
	date/date_year/ita	The day and month in Italian, preceded by the day of the week. For example, sabato 5 di gennaio.
	date/day_date_year/ita	The day, month, and year in Italian. For example, <i>5 di gennaio del 2008</i> .
	date/ita	The day, month, and year in Italian, preceded by the day of the week. For example, sabato 5 di gennaio del 2008.
		A date in any format in Italian. Supported formats include:
		Date and month, with optional day and optional year:

File	Entity	Description
		• 04 Ott 2008
		• 4 OTTOBRE 2008
		• 4 ott
		04 di Ottobre 2008
		• 4 di Ott del '08
		• 4 Ott. '08
		Venerdi', 03 di Ottobre
		• Sab 4 di Ott
		VENERDÌ 03 DI OTTOBRE DEL 2008
		• SAB 4 OTT
		• Sab. 4 Ott. 2008
		Extra delimiter support for formats where the year is present:
		• 04_OTT_2008
		• 04/10/2008
		• Venerdì 3-10-08
		• 04102008 (years 1970-2029 only)
	date/mmm_year/ita	• 28-10-2008
		Month and year in Italian. For example, gennaio del 2008.
date_jpn.ecr	date/season/jpn	The seasons in Japanese.
	date/ddd/jpn	A day of the week in Japanese.
	date/mmm/jpn	A month in Japanese (Kanji, numerals and fullwidth
	date/year_gregorian/jpn	numerals).
	date/year_imperial/jpn	A year in the Gregorian calendar, in Japanese, in any format, with optional A.D./B.C.

File	Entity	Description
	date/mmmdd/jpn date/day_date/jpn date/date_year_gregorian/jpn date/date_year_imperial/jpn date/day_date_year_gregorian/jpn date/jpn date/mmm_year_gregorian/jpn date/mmm_year_imperial/jpn	<ul> <li>Japanese imperial calendar year from 1868 onwards, in any format.</li> <li>The month and day in Japanese.</li> <li>The day and month in Japanese, preceded by the day of the week.</li> <li>The year, month, and day in the Gregorian calendar, in Japanese.</li> <li>The year, month, and day in the Japanese imperial calendar, in Japanese.</li> <li>The day, month, and year in the Gregorian calendar, in Japanese, preceded by the day of the week.</li> <li>The day, month, and year in the Japanese imperial calendar, in Japanese, preceded by the day of the week.</li> <li>The day, month, and year in the Japanese imperial calendar, in Japanese, preceded by the day of the week.</li> <li>The day, month, and year in the Japanese.</li> <li>The month and year in the Gregorian calendar, in Japanese.</li> <li>The month and year in the Japanese imperial calendar, in Japanese.</li> </ul>
date_numeric.ecr	date/dd date/dd_fullwidth date/dd2 date/dd2_fullwidth date/mm date/mm_fullwidth date/mm2	<ul> <li>A day from 1 to 31.</li> <li>A day from 1 to 31, in fullwidth characters.</li> <li>A day from 01 to 31.</li> <li>A day from 01 to 31, in fullwidth characters.</li> <li>A month from 1 to 12.</li> <li>A month from 1 to 12, in fullwidth characters.</li> <li>A month from 01 to 12.</li> </ul>

File	Entity	Description
	date/mm2_fullwidth	A month from 01 to 12, in fullwidth characters.
	date/yy	The last two digits of the year. For example, 67, 08.
	date/yy_fullwidth	The last two digits of the year, in fullwidth characters.
	date/yyyy	A three- or four-digit year, from 100 to 2099.
	date/yyyy_fullwidth	A three- or four-digit year in fullwidth characters, from 100
	date/yyyy4	to 2099.
	date/yyyy4_fullwidth	A four-digit year, from 1000 to 2099.
	date/year	A four-digit year in fullwidth characters, from 1000 to 2099.
	date/year_fullwidth	A year in any numerical format.
	date/yyyymmddsep	A year in any numerical format in fullwidth characters.
	date/yyyymmdd	yyyy-mm-dd. For example, 2008-10-28.
	date/yyyymmdd_safe	yyyymmdd. For example, 20081028.
	date/yymmddsep	yyyymmdd for a date between 19700101 and 20291231. For example, <i>20081028</i> .
	date/yymmdd	yy-mm-dd. For example, 08-10-28.
	date/ddmmyyyysep	yymmdd. For example, 081028.
	date/ddmmyyyy	dd-mm-yyyy. For example, 28-10-2008.
	date/ddmmyyyy_safe	ddmmyyyy. For example, 28102008.
	date/ddmmyysep	ddmmyyyy for a date between 01011970 and 31122029. For example, <i>28102008</i> .
	date/ddmmyy	dd-mm-yy. For example, 28-10-08.
	date/mmddyyyysep	ddmmyy. For example, 281008.
	date/mmddyyyy	mm-dd-yyyy. For example, 10-28-2008.

File	Entity	Description
	date/mmddyyyy_safe	mmddyyyy. For example, 10282008.
	date/mmddyysep	mmddyyyy for a date between 01011970 and 12312029. For example, <i>10282008</i> .
	date/mmddyy	mm-dd-yy. For example, 10-28-2008.
		mmddyy. For example, 102808.
date_por.ecr	date/season/por	The seasons in Portugese. For example, Verão, Outono.
	date/ddd/por	A day of the week in Portugese. For example, Segunda-
	date/mmm/por	feira, Terça-feira, DOM.
	date/year/por	A month in Portugese. For example, Setembro.
	date/ddmmm/por	A year in any format.
	date/day_date/por	The day and month in Portugese.For example, <i>5 de Janeiro</i> .
	date/date_year/por date/day_date_year/por date/por	The day and month in Portugese, preceded by the day of the week. For example, <i>Sábado 5 de Janeiro</i> .
		The day, month, and year in Portugese. For example, 5 de maio 2008.
		The day, month, and year in Portugese, preceded by the day of the week. For example, <i>Sábado 5 de janiero de 2008</i> .
		Any date in Portugese. Supported formats include:
		Date and month, with optional day and optional year:
		• 04 Out. 2008
		• 4 OUTUBRO 2008
		04 de Outubro 2008
		• 4 de Out de '08

File	Entity	Description
	date/mmm_year/por	<ul> <li>SÁB 04 OUT 2008</li> <li>Sábado, 04 de Outubro</li> <li>Terça-feira 14 Out. 1947</li> <li>SÁBADO 04 DE OUTUBRO DE 2008</li> <li>Quinta-feira, 12 de Setembro de 2013 EC</li> <li>4 de Março de 2012</li> <li>Extra delimiter support for formats where the year is present:</li> <li>04_OUT_2008</li> <li>Quarta feira 30-12-1953</li> <li>04102008 (years 1970-2029 only)</li> <li>28-10-2008</li> <li>The month and year in Portugese. For example, <i>Junho de 2008</i>.</li> </ul>
date_spa.ecr	date/season/spa date/ddd/spa date/mmm/spa date/year/spa date/ddmmm/spa date/date_year/spa date/day_date/spa date/day_date_year/spa	<ul> <li>The seasons in Spanish. For example, <i>el invierno, la primavera.</i></li> <li>A day of the week in Spanish. For example, <i>Lunes, Domingo</i>.</li> <li>A month in Spanish. For example, <i>Septiembre</i>.</li> <li>A year in any format.</li> <li>The day and month in Spanish. For example, <i>5 de enero</i>.</li> <li>The day, month, and year in Spanish. For example, <i>5 de enero</i>.</li> <li>The day and month in Spanish. For example, <i>5 de enero</i>.</li> <li>The day and month in Spanish. For example, <i>5 de enero</i>.</li> </ul>

File	Entity	Description
	date/mmm_year/spa date/spa	The day, month, and year in Spanish, preceded by the day of the week. For example, <i>Sábado 5 de enero de 2008</i> .
		The month and year in Spanish. For example, <i>Januar 2008</i> .
		Any date in Spanish. Supported formats include:
		Date and month, with optional day and optional year:
		• 04 Oct 2008
		• 4 OCTUBRE 2008
		• 4 OCT
		• 4 de Octubre 2008
		• 4 de Oct de '08
		• 04 OCT. '08
		Sábado, 04 de Octubre
		• Jueves, 12 de Septiembre de 2013 d. J.C.
		SÁBADO 04 DE OCTUBRE DE 2008
		SAB 4 OCT
		• Sab. 4 Oct. 2008
		Extra delimiter support for formats where the year is present:
		• 04_OCT_2008
		• 04/10/2008
		• Sábado 4-10-08
		• 04102008 (years 1970-2029 only)
		• 28-10-2008

File	Entity	Description
datetime_advanced_eng.ecr	datetime/advanced_hms24/eng datetime/advanced_hms24_range/eng	Time in hh:mm:ss.ss ZZZ format (seconds, fractional seconds, and timezone are optional). For example, <i>04:35</i> , <i>18:56:00</i> , <i>21:42:56.45</i> +0100.
		Time range in hh:mm:ss.ss ZZZ format (seconds, fractional seconds, and timezone are optional). For example, 04:35-04:36, 18:56:00-21:00:00, 21:42:56.45 to
	datetime/advanced_hm24_dot/eng	23:59:59.99 +0100.
	datetime/advanced_hm24_dot_range/eng	Time in hh.mm format. For example, 04.56.
	datetime/advanced_hm24tz_nosep/eng	Time range in hh.mm format. For example, 04.56 to
	datetime/advanced_hm24tz_nosep_range/eng	12.34.
	datetime/advanced_hm24_nosep/eng	Time in hhmm ZZZ format. For example, 2100 GMT.
	datetime/advanced_hm24_nosep_range/eng	Time range in hhmm ZZZ format. For example, <i>2100-2330 GMT</i> .
	datetime/advanced_hms12/eng	Time in hhmm format, with higher scores if the number of minutes is a multiple of 5. For example, <i>2100</i> .
	datetime/advanced_hms12_range/eng	Time range in hhmm format, with higher scores if the number of minutes is a multiple of 5. For example, <i>2100-2330</i> .
	datetime/advanced_hm12_noampm/eng	Time in 12-hour h:mm:ss am/pm ZZZ format (seconds and timezone are optional). For example, <i>9:30am</i> , <i>9:30:00pm GMT</i> .
	datetime/advanced_hm12_noampm_range/eng datetime/advanced_hm12_dot/eng	Time range in 12-hour h:mm:ss am/pm ZZZ format (seconds and timezone are optional). For example, 9:30- 10:30am, 9:30:00am to 9:30:00pm GMT.
	datetime/advanced_hm12_dot_range/eng	Time in 12-hour h:mm:ss ZZZ format without am or pm specified (seconds and timezone are optional). For example, <i>9:30</i> , <i>9:30:00 GMT</i> .
		Time range in 12-hour h:mm:ss ZZZ format without am or

File	Entity	Description
	datetime/advanced_hm12_nosep/eng	pm specified (seconds and timezone are optional). For example, 9:30-10:30, 9:30:00 to 9:30:00 GMT.
	datetime/advanced_hm12_nosep_range/eng	Time in 12-hour h.mm am/pm ZZZ format (am, pm, and timezone are optional, but scores are lower without them, although multiples of 5 minutes are boosted). For example, <i>6.30am</i> , <i>8.45 GMT</i> , <i>11.35</i> .
	datetime/advanced_namedtime/eng	Time range in 12-hour h.mm am/pm ZZZ format (am, pm, and timezone are optional, but scores are lower without them, although multiples of 5 minutes are boosted). For example, <i>6-7.30am</i> , <i>8.45am-6.30pm GMT</i> , <i>11-12.35</i> .
	datetime/advanced_clocktime_loose/eng datetime/advanced_clocktime_strict/eng	Time in 12-hour hmm am/pm ZZZ format (am, pm, and timezone are optional, but scores are lower without them, although multiples of 5 minutes are boosted). For example, <i>630am</i> , <i>845 GMT</i> , <i>1135</i> .
	datetime/advanced_clocktime/eng	Time range in 12-hour hmm am/pm ZZZ format (am, pm, and timezone are optional, but scores are lower without them, although multiples of 5 minutes are boosted). For example, <i>630-730am</i> , <i>845-945 GMT</i> , <i>1135 to 345</i> .
	datetime/nameddays_strict/eng	Times of the day with a specific name in the English language. For example, <i>noon</i> , <i>midnight</i> .
	datetime/nameddays_all/eng	Time of the day, or time range, described in English (low confidence, scores reduced). For example, <i>twelve</i> , <i>two to three</i> .
	datetime/advanced_yyyymmdd/eng	Time of the day, or time range, described in English (high confidence). For example, <i>twelve o'clock</i> , <i>two fifteen</i> , <i>ten past one</i> , <i>quarter to midnight</i> , <i>ten to ten forty-five</i> .
	datetime/advanced_yyyymmdd_nosep/eng	Time of the day, or time range, described in English (high and low confidence, scored appropriately). For example,
	datetime/advanced_ddmmyyyy/eng	twelve o'clock, two fifteen in the afternoon, ten past one,

File	Entity	Description
	datetime/advanced ddmmyy/eng	quarter to midnight, ten to ten forty-five, twelve at night, two to three.
	datetime/advanced_ddmm/eng	Specially named days (confident matched only). For example, <i>Christmas Day</i> , <i>Easter Monday</i> .
	datetime/advanced_ddMmmyyyy/eng	Specially named days (high and low confidence matches scored appropriately). For example, <i>Christmas</i> , <i>Easter</i> .
	datetime/advanced_ddMmmyy/eng	Dates in yyyy-mm-dd, yyyy-Mmm-dd, yyyy.mm.dd, yyyy.Mmm.dd, yyyy/mm/dd, or yyyy/Mmm/dd formats.
	datetime/advanced_ddMmm/eng	For example, 2008-10-28, 2008. Oct. 28.
	datetime/advanced_mmddyyyy/eng	Dates in yyyy-mm-dd, yyyy.mm.dd, or yyyy/mm/dd formats. For example, 20081028.
	datetime/advanced_mmddyy/eng	Dates in dd-m-yyyy, dd.m.yyyy, or dd/m/yyyy formats.
	datetime/advanced_mmdd/eng	For example, <i>28-10-2008</i> .
	datetime/advanced_Mmmddyyyy/eng	Dates in dd-mm-yy, dd.mm.yy, or dd/mm/yy formats. F example, 28.10.08.
	datetime/advanced_Mmmddyy/eng	Dates in dd-mm, dd.mm, or dd/mm formats. For examp 28/10.
	datetime/advanced_Mmmdd/eng	Dates in dd-Mmm-yyyy, dd.Mmm.yyyy, or dd/Mmm/yy formats. For example, 28-Oct-2008.
	datetime/advanced_Mmmyyyy/eng	Dates in dd-Mmm-yy, dd.Mmm.yy, or dd/Mmm/yy
	datetime/advanced_textdate_withyear/eng	formats. For example, 28. Oct. 08.
		Dates in dd-Mmm, dd.Mmm, or dd/Mmm formats. For example, 28/Oct.
	datetime/advanced_textdate_noyear/eng	Dates in m-dd-yyyy, m.dd.yyyy, or m/dd/yyyy formats. For example, <i>10-28-2008</i> .
	datetime/advanced_textdate/eng	Dates in mm-dd-yy, mm.dd.yy, or mm/dd/yy formats. F example, <i>10.28.08</i> .

File	Entity	Description
	datetime/advanced_reldate/eng	Dates in mm-dd, mm.dd, mm/dd formats. For example, 10/28.
		Dates in Mmm-dd-yyyy, Mmm.dd.yyyy, or Mmm/dd/yyyy formats. For example, <i>Oct-28-2008</i> .
		Dates in Mmm-dd-yy, Mmm.dd.yy, or Mmm/dd/yy formats. For example, <i>Oct.28.08</i> .
		Dates in Mmm-dd, Mmm.dd, Mmm/dd formats. For example, <i>Oct/28</i> .
	datetime/advanced_date_and_time/eng	Named month/year. For example, Oct 2008, October of 2008, October '08.
	datetime/advanced_date_only/eng	A date, with a year, described in English. For example, July 4th 2008, July the 4th 2008, The morning of Wednesday July fourth 2008, 4th July 2008, the 4th of July 2008, In the morning on Wednesday fourth July 2008, Christmas Day 2012, Easter '02.
	datetime/advanced_time_only/eng	A date, without a year, described in English. For example, July 4th, July the 4th, The morning of Wednesday July fourth, 4th July, the 4th of July, In the morning on Wednesday fourth July, Christmas Eve, Easter Day.
	datetime/advanced/eng	A date, described in English (with or without a year).
		A day, or part of a day, relative to today, described in English. Less confident matches are scored lower. For example, <i>This morning, tomorrow evening, Today</i> (score 0.9), <i>yesterday</i> (score 0.9), <i>the day after tommorrow</i> [sic] (score 0.9), <i>Two weeks ago on Monday, This coming Tuesday AM, Two weeks ago on Wednesday afternoon,</i> <i>Tuesday week, Tomorrow fortnight, Two weeks ago last Monday, Monday last week, Tuesday this wk,</i> <i>Wednesday next, Not this Tuesday but next</i> (score 0.9),

File	Entity	Description
		Not last Monday but the one before (score 0.9), 4th (score 0.5), the fourth (score 0.8), Wednesday the fourth of next month, last month on Wednesday 4th, The first Sunday of next month, Second Monday in July, Last Tuesday of April but one, Monday morning (score 0.9), Tuesday (score 0.7).
		Any date with time, in any recognized format. Relevant components are extracted. Score indicates the confidence that the matched text is a genuine reference to a date and time.
		Any date (without a time), in any recognized format. Relevant components are extracted. Score indicates the confidence that the matched text is a genuine reference to a date.
		Any time (without a date), in any recognized format. Relevant components are extracted. Score indicates the confidence that the matched text is a genuine reference to a time.
		Any date, with optional time, in any recognized format. Relevant components are extracted. Score indicates the confidence that the matched text is a genuine reference to a date and time.
		You can use the datetime.lua script to standardize the output of these entities.

# Ε

File	Entity	Description
ethnicity_eng.ecr	ethnicity/nationality/eng	A nationality. For example, Andorran, Welsh.
ethnicity_engca.ecr	ethnicity/aboriginal/engca ethnicity/population_group/engca	A Canadian aboriginal group. For example, <i>Inuit</i> . A Canadian population group. For example, <i>Arab</i> , <i>White</i> .
ethnicity_enggb.ecr	ethnicity/enggb ethnicity/identity_code/enggb	Ethnicity classification in England. For example, <i>Irish</i> , <i>Indian</i> . United Kingdom identity code. For example, <i>IC1</i> , <i>IC2</i> .
ethnicity_engus.ecr	ethnicity/races/engus ethnicity/races_lowercase/engus ethnicity/native_american/engus ethnicity/asian/engus ethnicity/pacific/engus ethnicity/hispanic/engus ethnicity/engus	<ul> <li>A United States race. For example, Japanese, White.</li> <li>A U.S. race in lowercase. For example, japanese, white.</li> <li>A U.S. native. For example, Cherokee, Lambee.</li> <li>A U.S. ethnicity of Asian origin. For example, Pakistani, Korean.</li> <li>A U.S. ethnicity of Pacific origin. For example, Fijian, Tongan.</li> <li>A U.S. ethnicity of Hispanic origin. For example, Cuban, Spanish.</li> <li>Any U.S. ethnicity.</li> </ul>
ethnicity_fre.ecr	ethnicity/nationality/fre ethnicity/ethnic_groups/fre	Nationality in French. For example, <i>Andorrane, Vietnamien.</i> Ethnic groups in the French language. For example, <i>Africain, Autres.</i>

### G

File	Entity	Description
gender_eng.ecr	gender/gender_word/eng	A word that describes a family relation or gender in English. For example, <i>lady, father</i> .
	gender/gender_context/eng	A gender in the context of English language.
	gender/all/eng	A gender in the English language, either in a word or in context.
gender_fre.ecr	gender/gender_word/fre	A word that describes a family relation or gender in French. For example, <i>Dame</i> , <i>voisines</i> .
	gender/gender_context/fre	A gender in the context of French language.
	gender/all/fre	A gender in the French language, either in a word or in context.
gender_ger.ecr	gender/gender_word/ger	A word that describes a family relation or gender in German. For example, <i>mensch</i> , <i>Frau</i> .
	gender/gender_context/ger	A gender in the context of German language.
	gender/all/ger	A gender in the German language, either in a word or in context.
gov_chicn.ecr	org/gov/chicn	A Chinese government agency.
gov_engca.ecr	org/gov/engca	A Canadian government agency.

## Н

File	Entity	Description
holiday_ca.ecr	holiday/statutory/engca	Statutory Canadian holidays in English. For example, <i>Good Friday.</i>
	holiday/statutory/freca holiday/statutory/ca	Statutory Canadian holidays in French. For example, <i>Le vendredi saint.</i>
	holiday/federal/engca	Statutory Canadian holidays, in English or French.
	holiday/federal/freca holiday/federal/ca	Federal Canadian holidays in English. For example, <i>Victoria Day.</i>
	holiday/statother/engca holiday/statother/freca	Federal Canadian holidays in French. For example, <i>La fête de la Reine.</i>
	holiday/statother/ca	Federal Canadian holidays, in English or French.
		Other statutory Canadian holidays in English. For example, <i>Family Day</i> .
		Other statutory Canadian holidays in French. For example, <i>La fête du Travail</i> .
		Other statutory Canadian holidays, in English or French.
	holiday/alberta/engca	Holidays for each Canadian province and territory in
	holiday/britishcolumbia/engca	English.
	holiday/manitoba/engca	
	holiday/newbrunswick/engca	
	holiday/newfoundlandlabrador/engca	
	holiday/northwestterritories/engca	
	holiday/novascotia/engca	

File	Entity	Description
	holiday/nunavut/engca	
	holiday/ontario/engca	
	holiday/princeedwardisland/engca	
	holiday/quebec/engca	
	holiday/saskatchewan/engca	
	holiday/yukon/engca	
	holiday/prov_terr/engca	
	holiday/other/engca	Holidays for Canadian provinces and territories in
	holiday/ca	English.
		Other Canadian holidays and observances in English.
		All Canadian holidays.
holiday_enggb.ecr	holiday/bank_holiday/enggb	British Bank Holiday name.
	holiday/holiday/enggb	Traditional days celebrated. For example, Mother's Day.
holiday_engus.ecr	holiday/federal/engus	U.S. federal holidays. For example, Memorial Day.
	holiday/traditional/engus	Traditional U.S. days celebrated. For example, Mother's
	holiday/engus	Day.
		All U.S. holidays.

### I

File	Entity	Description
internet.ecr	internet/host_domain	A host name. For example, www.myhost.com.
	internet/host_ip/ipv4	An IPv4 IP address. For example, 127.0.0.1.
	internet/host_ip/ipv6	An IPv6 IP address. For example,
	internet/host_ip/ipv4mapped	1234:5678:90AB:CDEF.
	internet/host_ip	An IPv4-mapped IP address. Any IP address.
	internet/addr_host	Host address. For example, <i>www.myhost.com</i> or
	internet/addr_email	192.231.21.2.
	internet/addr_email_mailto	E-mail address.
	internet/addr_https	E-mail address with <i>mailto:</i> prefix.
	internet/addr_file	HTTP or HTTPS address.
	internet/addr_ftp	file:// address.
	internet/addr_news	FTP address.
	internet/addr_telnet	news:// address.
	internet/addr_gopher	Telnet address.
		Gopher address.

### J

File	Entity	Description
jobtitledicts_eng.ecr	person/titleprefix_camelcase/eng	Job title prefix in camel case. For example, Acting.
	person/titleprefix_lowercase/eng	Job title prefix in lowercase. For example, acting.
	person/titlesuffix_camelcase/eng	Job title suffix in camel case. For example, Associate,
	person/titlesuffix_lowercase/eng	Advisor.
	person/govdep/engus	Job title suffix in lowercase. For example, <i>educator</i> , <i>trainee</i> .
	person/titlegeneric_camelcase/eng	U.S. government departments and abbreviations. For example, <i>National Security Council</i> , <i>FBI</i> .
	person/titlegeneric_lowercase/eng	Generic job titles in camel case. For example, Sales
	person/titlefull_camelcase/eng	Assistant.
		Generic job titles in lowercase. For example, <i>sales</i> assistant.
		Full job title in camel case, including prefixes and suffixes. For example, <i>Head of Customer Communications</i> .
	person/titlefull_lowercase/eng	Full job title in lower case, including prefixes and suffixes. For example, <i>head of customer communications</i> .
	person/titlecorp/eng	Corporate job titles. For example, Chief Financial Officer.
	person/titlecorpabb/eng	Abbreviated version of corporate job titles. For example,
	person/titlegov/eng	CFO.
	person/titleroyal/eng	Government and cabinet titles. For example, <i>President</i> , <i>Secretary of Defense.</i>

File	Entity	Description
	person/titlepolitical/eng	Royal titles. For example, King.
	person/titlereligious/eng	Political titles. For example, Foreign Minister, Governor.
		Religious titles. For example, Pope, Father, Imam.

# L

File	Entity	Description
languages.ecr	language/iso_lowercase language/all language/output_iso	Three-letter ISO 639-2/B language code. Language name in a local language, English, or other major language. Language name in a local language, English, or other major language (output is normalized to the ISO 639-2/B code)
legal_engus.ecr	legal/citsupr/engus legal/citcofa/engus	Supreme Court Citations. Federal Court Reporter Citations.

#### Μ

File	Entity	Description
measure_eng.ecr	measure/len/met/eng	Metric measures of length. For example, mm., kilometre.
	measure/len/usuk/eng	U.S. and UK measures of length. For example, <i>foot</i> , <i>mile</i> ,
	measure/area/met/eng	in.
	measure/area/usuk/eng	Metric measures of area. For example, <i>sq. m.</i> , <i>square kilometres</i> .
	measure/vol/met/eng	U.S. and UK measures of area. For example, sq. in.,
	measure/vol/usuk/eng	acres.
	measure/mass/met/eng	Metric measures of volume. For example, <i>microlitres</i> ,
	measure/mass/usuk/eng	cubic centimetres.
		U.S. and UK measures of volume. For example, <i>pinches</i> , <i>cups</i> , <i>gal.</i>
		Metric measures of mass. For example, gram, tonnes.
		U.S. and UK measures of mass. For example, pound, lb.
medical_condition.ecr	medical/disability/social_security/engus medical/disease condition	Impairment for the purpose of disability evaluation under social security.
	medical/lifestyle	Disease or medical condition.
		Lifestyle that relates to medical condition.
medical_drug.ecr	drug/brand	Trade name of medical drugs.
	drug/generic	Generic name of medical drugs.
	drug/medication	Description of a medication.
medical_healthcare_engus.ecr	healthcare/provider/AK/engus	U.S. healthcare provider in Alaska.
	healthcare/provider/AL/engus	U.S. healthcare provider in Alabama.

File	Entity	Description
	healthcare/provider/AR/engus	U.S. healthcare provider in Arkansas.
	healthcare/provider/AZ/engus	U.S. healthcare provider in Arizona.
	healthcare/provider/CA/engus	U.S. healthcare provider in California.
	healthcare/provider/CO/engus	U.S. healthcare provider in Colorado.
	healthcare/provider/CT/engus	U.S. healthcare provider in Connecticut.
	healthcare/provider/DC/engus	U.S. healthcare provider in Washington, D.C.
	healthcare/provider/DE/engus	U.S. healthcare provider in Delaware.
	healthcare/provider/FL/engus	U.S. healthcare provider in Florida.
	healthcare/provider/GA/engus	U.S. healthcare provider in Georgia.
	healthcare/provider/HI/engus	U.S. healthcare provider in Hawaii.
	healthcare/provider/IA/engus	U.S. healthcare provider in Iowa.
	healthcare/provider/ID/engus	U.S. healthcare provider in Idaho.
	healthcare/provider/IL/engus	U.S. healthcare provider in Illinois.
	healthcare/provider/IN/engus	U.S. healthcare provider in Indiana.
	healthcare/provider/KS/engus	U.S. healthcare provider in Kansas.
	healthcare/provider/KY/engus	U.S. healthcare provider in Kentucky.
	healthcare/provider/LA/engus	U.S. healthcare provider in Louisiana.
	healthcare/provider/MA/engus	U.S. healthcare provider in Massachusetts.
	healthcare/provider/MD/engus	U.S. healthcare provider in Maryland.
	healthcare/provider/ME/engus	U.S. healthcare provider in Maine.
	healthcare/provider/MI/engus	U.S. healthcare provider in Michigan.
	healthcare/provider/MN/engus	U.S. healthcare provider in Minnesota.
	healthcare/provider/MO/engus	U.S. healthcare provider in Missouri.

File	Entity	Description
	healthcare/provider/MS/engus	U.S. healthcare provider in Mississippi.
	healthcare/provider/MT/engus	U.S. healthcare provider in Montana.
	healthcare/provider/NC/engus	U.S. healthcare provider in North Carolina.
	healthcare/provider/ND/engus	U.S. healthcare provider in North Dakota.
	healthcare/provider/NE/engus	U.S. healthcare provider in Nebraska.
	healthcare/provider/NH/engus	U.S. healthcare provider in New Hampshire.
	healthcare/provider/NJ/engus	U.S. healthcare provider in New Jersey.
	healthcare/provider/NM/engus	U.S. healthcare provider in New Mexico.
	healthcare/provider/NV/engus	U.S. healthcare provider in Nevada.
	healthcare/provider/NY/engus	U.S. healthcare provider in New York.
	healthcare/provider/OH/engus	U.S. healthcare provider in Ohio.
	healthcare/provider/OK/engus	U.S. healthcare provider in Oklahoma.
	healthcare/provider/OR/engus	U.S. healthcare provider in Oregon.
	healthcare/provider/PA/engus	U.S. healthcare provider in Pennsylvania.
	healthcare/provider/PR/engus	U.S. healthcare provider in Puerto Rico.
	healthcare/provider/RI/engus	U.S. healthcare provider in Rhode Island.
	healthcare/provider/SC/engus	U.S. healthcare provider in South Carolina.
	healthcare/provider/SD/engus	U.S. healthcare provider in South Dakota.
	healthcare/provider/TN/engus	U.S. healthcare provider in Tennessee.
	healthcare/provider/TX/engus	U.S. healthcare provider in Texas.
	healthcare/provider/UT/engus	U.S. healthcare provider in Utah.
	healthcare/provider/VA/engus	U.S. healthcare provider in Virginia.
	healthcare/provider/VT/engus	U.S. healthcare provider in Vermont.

File	Entity	Description
	healthcare/provider/WA/engus	U.S. healthcare provider in Washington.
	healthcare/provider/WI/engus	U.S. healthcare provider in Wisconsin.
	healthcare/provider/WV/engus	U.S. healthcare provider in West Virginia.
	healthcare/provider/WY/engus	U.S. healthcare provider in Wyoming.
	healthcare/provider/all/engus	Any U.S. healthcare provider.
medical_procedure.ecr	medical/blood_test	Blood test.
	medical/lab_test	Lab test.
	medical/surgical_procedure	Surgical procedure.
	medical/specialty	Medical specialty.
money_eng.ecr	money/fracunits	Fractional units of currency such as Cent or Penny.
	money/iso4217	ISO 4217 currency codes. For example, AUD or USD.
	money/currency	Currency name. For example, Algerian dinar.
	money/currencyabbrev	Abbreviated currency name. For example, dinar or dollar.
	money/denom_us	U.S. denominations. For example, penny or quarter.
	money/symbol	Currency symbols. For example, \$ or €.

#### Ν

File	Entity	Description
number_banking_au.ecr	number/bsb/au	Australian bank state branch number.
number_banking_ca.ecr	number/cpa_transit_micr/ca	Canadian Payments Association MICR transit number.
	number/cpa_transit_eft/ca	Canadian Payments Association EFT transit number.
	number/cpa_transit/ca	Canadian Payments Association transit number.
	number/bankaccount/ca	Canadian bank account number.
number_banking_de.ecr	number/sort_code/de	German bank sort code.
	number/bank_number/de	German bank account number.
number_banking_fr.ecr	number/bankaccount/fr	French bank account number.
number_banking_gb.ecr	number/sortcode/gb	United Kingdom bank sort code.
	number/bankaccount/gb	United Kingdom bank account number.
number_banking_ie.ecr	number/sortcode/ie	Ireland bank sort code.
	number/bankaccount/ie	Ireland bank account number.
number_banking_us.ecr	number/aba_micr/us	American Bankers Association MICR transit number.
	number/aba_fraction/us	American Bankers Association fraction transit number.
	number/aba_routing/us	American Bankers Association transit number.
	number/bankaccount/us	United States bank account number.
number_bsn_nl.ecr	number/bsn/nl	Dutch Citizen Service Numbers (burgerservicenummer).
number_cc.ecr	number/cc12dn	12-digit credit card numbers with no delimiters.
	number/cc12dh	12-digit credit card numbers with hyphen delimiters.

File	Entity	Description
	number/cc12ds	12-digit credit card numbers with space delimiters.
	number/cc12	All 12-digit credit card numbers.
	number/cc13dn	13-digit credit card numbers with no delimiters.
	number/cc13dh	13-digit credit card numbers with hyphen delimiters.
	number/cc13ds	13-digit credit card numbers with space delimiters.
	number/cc13	All 13-digit credit card numbers.
	number/cc14dn	14-digit credit card numbers with no delimiters.
	number/cc14dh	14-digit credit card numbers with hyphen delimiters.
	number/cc14ds	14-digit credit card numbers with space delimiters.
	number/cc14	All 14-digit credit card numbers.
	number/cc15dn	15-digit credit card numbers with no delimiters.
	number/cc15dh	15-digit credit card numbers with hyphen delimiters.
	number/cc15ds	15-digit credit card numbers with space delimiters.
	number/cc15	All 15-digit credit card numbers.
	number/cc16dn	16-digit credit card numbers with no delimiters.
	number/cc16dh	16-digit credit card numbers with hyphen delimiters.
	number/cc16ds	16-digit credit card numbers with space delimiters.
	number/cc16	All 16-digit credit card numbers.
	number/cc17dn	17-digit credit card numbers with no delimiters.
	number/cc17dh	17-digit credit card numbers with hyphen delimiters.
	number/cc17ds	17-digit credit card numbers with space delimiters.
	number/cc17	All 17-digit credit card numbers.
	number/cc18dn	18-digit credit card numbers with no delimiters.

File	Entity	Description
	number/cc18dh	18-digit credit card numbers with hyphen delimiters.
	number/cc18ds	18-digit credit card numbers with space delimiters.
	number/cc18	All 18-digit credit card numbers.
	number/cc19dn	19-digit credit card numbers with no delimiters.
	number/cc19dh	19-digit credit card numbers with hyphen delimiters.
	number/cc19ds	19-digit credit card numbers with space delimiters.
	number/cc19	All 19-digit credit card numbers.
	number/ccdn	All credit card numbers with no delimiters.
	number/ccdh	All credit card numbers with hyphen delimiters.
	number/ccds	All credit card numbers with space delimiters.
	number/cc	Any credit card number.
	number/cc_amex	American Express credit card number.
	number/cc_bankcard	Bankcard credit card number (discontinued in 2006).
	number/cc_china_union_pay	China Union Pay credit card number.
	number/cc_diners_club	Diners Club credit card number.
	number/cc_discover	Discover credit card number.
	number/cc_instapayment	Instapayment credit card number.
	number/cc_jcb	JCB credit card number.
	number/cc_laser	Laser credit card number (discontinued in 2014).
	number/cc_maestro	Maestro credit card number.
	number/cc_mastercard	Mastercard credit card number.
	number/cc_solo	Solo credit card number (discontinued in 2011).
	number/cc_switch	Switch credit card number (rebranded as Maestro).

File	Entity	Description
	number/cc_visa	Visa credit card number.
number_dni_es.ecr	number/dni/es	Spanish DNI.
number_driverlic_ca.ecr	number/driverlic/AB/ca	Driver's licence number for each Canadian province and
	number/driverlic/NB/ca	territory
	number/driverlic/ON/ca	
	number/driverlic/BC/ca	
	number/driverlic/NS/ca	
	number/driverlic/SK/ca	
	number/driverlic/PE/ca	
	number/driverlic/MB/ca	
	number/driverlic/QC/ca	
	number/driverlic/YT/ca	
	number/driverlic/NT/ca	
	number/driverlic/ca	.All Canadian driver's licence numbers.
number_driverlic_de.ecr	number/driverlic/de	German driver's licence number.
number_driverlic_fr.ecr	number/driverlic/fr	French driver's licence number.
number_driverlic_gb.ecr	number/driverlic/gb	United Kingdom driving licence number.
number_driverlic_us.ecr	number/driverlic/AL/us	Driver's licence number for each U.S. state.
	number/driverlic/AK/us	
	number/driverlic/AR/us	
	number/driverlic/AZ/us	

File	Entity	Description
	number/driverlic/CA/us	
	number/driverlic/CO/us	
	number/driverlic/CT/us	
	number/driverlic/DC/us	
	number/driverlic/DE/us	
	number/driverlic/FL/us	
	number/driverlic/GA/us	
	number/driverlic/HI/us	
	number/driverlic/IA/us	
	number/driverlic/ID/us	
	number/driverlic/IL/us	
	number/driverlic/IN/us	
	number/driverlic/KS/us	
	number/driverlic/KY/us	
	number/driverlic/LA/us	
	number/driverlic/MA/us	
	number/driverlic/MD/us	
	number/driverlic/ME/us	
	number/driverlic/MI/us	
	number/driverlic/MN/us	
	number/driverlic/MO/us	
	number/driverlic/MS/us	
	number/driverlic/MT/us	

File	Entity	Description
	number/driverlic/NC/us	
	number/driverlic/ND/us	
	number/driverlic/NE/us	
	number/driverlic/NH/us	
	number/driverlic/NJ/us	
	number/driverlic/NM/us	
	number/driverlic/NV/us	
	number/driverlic/NY/us	
	number/driverlic/OH/us	
	number/driverlic/OK/us	
	number/driverlic/OR/us	
	number/driverlic/PA/us	
	number/driverlic/RI/us	
	number/driverlic/SC/us	
	number/driverlic/SD/us	
	number/driverlic/TN/us	
	number/driverlic/TX/us	
	number/driverlic/UT/us	
	number/driverlic/VA/us	
	number/driverlic/VT/us	
	number/driverlic/WA/us	
	number/driverlic/WV/us	
	number/driverlic/WI/us	

File	Entity	Description
	number/driverlic/WY/us	
	number/driverlic/us	All U.S. driver's licence numbers.
number/iban.ecr	number/ibandn/albania	Undelimited (dn) or space-delimited (ds) IBAN for each
	number/ibands/albania	country.
	number/ibandn/andorra	
	number/ibands/andorra	
	number/ibandn/austria	
	number/ibands/austria	
	number/ibandn/bahrain	
	number/ibands/bahrain	
	number/ibandn/belgium	
	number/ibands/belgium	
	number/ibandn/bosniaherzegovina	
	number/ibands/bosniaherzegovina	
	number/ibandn/bulgaria	
	number/ibands/bulgaria	
	number/ibandn/costarica	
	number/ibands/costarica	
	number/ibandn/croatia	
	number/ibands/croatia	
	number/ibandn/cyprus	
	number/ibands/cyprus	

File	Entity	Description
	number/ibandn/czechrepublic	
	number/ibands/czechrepublic	
	number/ibandn/denmark	
	number/ibands/denmark	
	number/ibandn/dominicanrepublic	
	number/ibands/dominicanrepublic	
	number/ibandn/estonia	
	number/ibands/estonia	
	number/ibandn/finland	
	number/ibands/finland	
	number/ibandn/france	
	number/ibands/france	
	number/ibandn/georgia	
	number/ibands/georgia	
	number/ibandn/germany	
	number/ibands/germany	
	number/ibandn/gibraltar	
	number/ibands/gibraltar	
	number/ibandn/greece	
	number/ibands/greece	
	number/ibandn/hungary	
	number/ibands/hungary	
	number/ibandn/iceland	

File	Entity	Description
	number/ibands/iceland	
	number/ibandn/ireland	
	number/ibands/ireland	
	number/ibandn/israel	
	number/ibands/israel	
	number/ibandn/italy	
	number/ibands/italy	
	number/ibandn/kazakhstan	
	number/ibands/kazakhstan	
	number/ibandn/kuwait	
	number/ibands/kuwait	
	number/ibandn/latvia	
	number/ibands/latvia	
	number/ibandn/lebanon	
	number/ibands/lebanon	
	number/ibandn/liechtenstein	
	number/ibands/liechtenstein	
	number/ibandn/lithuania	
	number/ibands/lithuania	
	number/ibandn/luxembourg	
	number/ibands/luxembourg	
	number/ibandn/macedonia	
	number/ibands/macedonia	

File	Entity	Description
	number/ibandn/malta	
	number/ibands/malta	
	number/ibandn/mauritania	
	number/ibands/mauritania	
	number/ibandn/mauritius	
	number/ibands/mauritius	
	number/ibandn/monaco	
	number/ibands/monaco	
	number/ibandn/montenegro	
	number/ibands/montenegro	
	number/ibandn/netherlands	
	number/ibands/netherlands	
	number/ibandn/norway	
	number/ibands/norway	
	number/ibandn/poland	
	number/ibands/poland	
	number/ibandn/portugal	
	number/ibands/portugal	
	number/ibandn/romania	
	number/ibands/romania	
	number/ibandn/sanmarino	
	number/ibands/sanmarino	
	number/ibandn/saudiarabia	

File	Entity	Description
	number/ibands/saudiarabia	
	number/ibandn/serbia	
	number/ibands/serbia	
	number/ibandn/slovakrepublic	
	number/ibands/slovakrepublic	
	number/ibandn/slovenia	
	number/ibands/slovenia	
	number/ibandn/spain	
	number/ibands/spain	
	number/ibandn/sweden	
	number/ibands/sweden	
	number/ibandn/switzerland	
	number/ibands/switzerland	
	number/ibandn/tunisia	
	number/ibands/tunisia	
	number/ibandn/turkey	
	number/ibands/turkey	
	number/ibandn/unitedarabemirates	
	number/ibands/unitedarabemirates	
	number/ibandn/unitedkingdom	
	number/ibands/unitedkingdom	
	number/ibandn	All IBAN numbers without delimiters.
	number/ibands	All IBAN numbers with space delimiters.

File	Entity	Description
number_insee_fr.ecr	number/insee/fr	French INSEE number. Score="0.2" is used for examples with unspecified months.
number_licenseplate_ca.ecr	number/licenseplate/AB/ca	Licence plate numbers for each Canadian province and
	number/licenseplate/BC/ca	territory.
	number/licenseplate/MB/ca	
	number/licenseplate/NB/ca	
	number/licenseplate/NL/ca	
	number/licenseplate/NT/ca	
	number/licenseplate/NS/ca	
	number/licenseplate/NU/ca	
	number/licenseplate/ON/ca	
	number/licenseplate/PE/ca	
	number/licenseplate/QC/ca	
	number/licenseplate/SK/ca	
	number/licenseplate/YT/ca	
	number/licenseplate/ca	
		All Canadian licence plate numbers.
number_licenseplate_de.ecr	number/licenseplate/de	German vehicle number plate.
number_licenseplate_es.ecr	number/licenseplate/es	Spanish vehicle number plate.
number_licenseplate_fr.ecr	number/licenseplate/fr	French vehicle registration number.
number_licenseplate_gb.ecr	number/licenseplate/gb	United Kingdom vehicle registration number.
number_licenseplate_us.ecr	number/licenseplate/AL/us	Licence plate numbers for each U.S. state.

File	Entity	Description
	number/licenseplate/AK/us	
	number/licenseplate/AR/us	
	number/licenseplate/AZ/us	
	number/licenseplate/CA/us	
	number/licenseplate/CO/us	
	number/licenseplate/CT/us	
	number/licenseplate/DE/us	
	number/licenseplate/DC/us	
	number/licenseplate/FL/us	
	number/licenseplate/GA/us	
	number/licenseplate/HI/us	
	number/licenseplate/IA/us	
	number/licenseplate/ID/us	
	number/licenseplate/IL/us	
	number/licenseplate/IN/us	
	number/licenseplate/KS/us	
	number/licenseplate/KY/us	
	number/licenseplate/LA/us	
	number/licenseplate/MA/us	
	number/licenseplate/MD/us	
	number/licenseplate/ME/us	
	number/licenseplate/MI/us	
	number/licenseplate/MN/us	

File	Entity	Description
	number/licenseplate/MO/us	
	number/licenseplate/MS/us	
	number/licenseplate/MT/us	
	number/licenseplate/NC/us	
	number/licenseplate/ND/us	
	number/licenseplate/NE/us	
	number/licenseplate/NH/us	
	number/licenseplate/NJ/us	
	number/licenseplate/NM/us	
	number/licenseplate/NV/us	
	number/licenseplate/NY/us	
	number/licenseplate/OH/us	
	number/licenseplate/OK/us	
	number/licenseplate/OR/us	
	number/licenseplate/PA/us	
	number/licenseplate/RI/us	
	number/licenseplate/SC/us	
	number/licenseplate/SD/us	
	number/licenseplate/TN/us	
	number/licenseplate/TX/us	
	number/licenseplate/UT/us	
	number/licenseplate/VA/us	
	number/licenseplate/VT/us	

File	Entity	Description
	number/licenseplate/WA/us	
	number/licenseplate/WV/us	
	number/licenseplate/WI/us	
	number/licenseplate/WY/us	
	number/licenseplate/us	United States license plate number.
number_mac_address.ecr	number/EUI48dh	MAC address in EUI-48 format (hyphen-separated). Fo example, 01-23-45-67-89-Ab
	number/EUI48dc	
	number/EUI48	MAC address in EUI-48 format (colon-separated). For example, <i>01:23:45:67:89:Ab</i>
	number/EUI64dh	MAC address in EUI-48 format. For example, 01-23-45 67-89-Ab
	number/EUI64dc	07-03-AD
	number/EUI64	MAC address in EUI-64 format (hyphen-separated). Fo example, 01-23-45-67-89-ab-CD-eF
		MAC address in EUI-64 format (colon-separated). For example, 01:23:45:67:89:ab:CD:eF
		MAC address in EUI-64 format. For example, 01-23-45 67-89-ab-CD-eF
number_ni_gb.ecr	number/nids/gb	UK National Insurance number with space delimiters.
	number/nidn/gb	UK National Insurance number without delimiters.
	number/nidh/gb	UK National Insurance number with hyphen delimiters.
	number/ni/gb	Any UK National Insurance number.
number_passport_engca.ecr	number/passport_number/engca	Canadian passport number (in any context).

File	Entity	Description
	number/passport_context/engca	Canadian passport number (when found in English- language context).
number_passport_enggb.ecr	number/passport_context/enggb	UK passport number (when found in English-language context).
number_passport_engus.ecr	number/passport_context/engus	U.S. passport number (when found in English-language context).
number_passport_freca.ecr	number/passport_number/freca	French Canadian passport number (in any context).
	number/passport_context/freca	French Canadian passport number (when found in French-language context).
number_passport_frefr.ecr	number/passport_number/frefr	French passport number (in any context).
	number/passport_context/frefr	French passport number (when found in French-language context).
number_passport_gerde.ecr	number/passport_context/gerde	German passport number (when found in German- language context).
number_phone_au.ecr	phone/landline/au	A complete landline phone number in Australia
	phone/mobile/au	A complete mobile phone number in Australia.
	phone/other/au	A complete 08- or 09- phone number in Australia.
	phone/all/au	Any complete phone number in Australia.
		To ensure that these entities perform correctly, set TangibleCharacters to include '+' and '('.
number_phone_be.ecr	phone/landline/be	A complete landline phone number in Belgium.
	phone/mobile/be	A complete mobile phone number in Belgium.
	phone/other/be	A complete 08- or 09- phone number in Belgium.
	phone/all/be	Any complete phone number in Belgium.

File	Entity	Description
		To ensure that these entities perform correctly, set TangibleCharacters to include '+' and '('.
number_phone_ca.ecr	phone/numds/ca	A numeric-only Canadian phone number, delimited by spaces. To ensure that this entity performs correctly, set TangibleCharacters to include '+' and '('.
	phone/numdh/ca phone/numdd/ca	A numeric-only Canadian phone number, delimited by hyphens. To ensure that this entity performs correctly, set TangibleCharacters to include '+' and '('.
	phone/numdn/ca	A numeric-only Canadian phone number, delimited by dots. To ensure that this entity performs correctly, set TangibleCharacters to include '+' and '('.
	phone/num/ca phone/alphanumds/ca	An undelimited, numeric-only Canadian phone number. To ensure that this entity performs correctly, set TangibleCharacters to include '+' and '('.
	phone/alphanumdh/ca	Any numeric-only Canadian phone number. To ensure that this entity performs correctly, set TangibleCharacters to include '+' and '('.
	phone/alphanumdd/ca phone/alphanumdn/ca	An alphanumeric Canadian phone number, delimited by spaces.
	phone/alphanum/ca	An alphanumeric Canadian phone number, delimited by hyphens. To ensure that this entity performs correctly, set TangibleCharacters to include '+' and '('.
		An alphanumeric Canadian phone number, delimited by dots.
		An undelimited, alphanumeric Canadian phone number.
		Any alphanumeric Canadian phone number. To ensure that this entity performs correctly, set TangibleCharacters to include '+' and '('.

File	Entity	Description
number_phone_cn.ecr	phone/landline/cn phone/mobile/cn phone/tollfree/cn phone/all/cn	<ul> <li>A Chinese landline phone number. To ensure that this entity performs correctly, set TangibleCharacters to include '+' and '('.</li> <li>A Chinese mobile phone number. To ensure that this entity performs correctly, set TangibleCharacters to include '+' and '('.</li> <li>A Chinese toll free phone number.</li> <li>Any Chinese phone number. To ensure that this entity performs correctly, set TangibleCharacters to include '+' and '('.</li> </ul>
number_phone_de.ecr	phone/landline/de phone/mobile/de phone/other/de phone/all/de	<ul> <li>A complete landline phone number in Germany.</li> <li>A complete mobile phone number in Germany.</li> <li>A complete freephone or premium phone number in Germany.</li> <li>Any complete German phone number.</li> <li>To ensure that these entities perform correctly, set TangibleCharacters to include '+' and '('.</li> </ul>
number_phone_es.ecr	phone/landline/es phone/mobile/es phone/other/es phone/all/es	<ul> <li>A complete landline phone number in Spain.</li> <li>A complete mobile phone number in Spain.</li> <li>A complete freephone or premium phone number in Spain.</li> <li>Any complete phone number in Spain.</li> <li>To ensure that these entities perform correctly, set TangibleCharacters to include '+' and '('.</li> </ul>
number_phone_fr.ecr	phone/landline/fr	A complete landline phone number in France.

File	Entity	Description
	phone/mobile/fr	A complete mobile phone number in France.
	phone/other/fr	A complete 08- or 09- phone number in France.
	phone/all/fr	Any complete phone number in France.
		To ensure that these entities perform correctly, set TangibleCharacters to include '+' and '('.
number_phone_gb.ecr	phone/areacode/gb	United Kingdom area code.
	phone/landline/gb	A complete landline phone number in the United Kingdom. To ensure that this entity performs correctly, set TangibleCharacters to include '+' and '('.
	phone/mobile/gb phone/freephone/gb	A complete mobile phone number in the United Kingdom. To ensure that this entity performs correctly, set TangibleCharacters to include '+' and '('.
	phone/business/gb	A complete freephone phone number in the United Kingdom. To ensure that this entity performs correctly, set TangibleCharacters to include '+' and '('.
	phone/non_geographic/gb	A complete 08- or 09- phone number in the United Kingdom. To ensure that this entity performs correctly, set TangibleCharacters to include '+' and '('.
	phone/personal/gb phone/all/gb	A complete non-geographic phone number in the United Kingdom. For example, 0345 678 579 40. To ensure that this entity performs correctly, set TangibleCharacters to include '+' and '('.
		A complete 070- phone number in the United Kingdom. To ensure that this entity performs correctly, set TangibleCharacters to include '+' and '('.
		Any complete phone number in the United Kingdom. To ensure that this entity performs correctly, set TangibleCharacters to include '+' and '('.

File	Entity	Description
number_phone_it.ecr	phone/landline/it	A complete landline phone number in Italy.
	phone/mobile/it	A complete mobile phone number in Italy.
	phone/other/it phone/all/it	A premium rate, freephone, or shared-cost phone number in Italy.
		Any complete phone number in Italy.
		To ensure that these entities perform correctly, set TangibleCharacters to include '+' and '('.
number_phone_lu.ecr	phone/landline/lu	A complete landline phone number in Luxembourg.
	phone/mobile/lu	A complete mobile phone number in Luxembourg.
	phone/all/lu	Any complete phone number in Luxembourg.
		To ensure that these entities perform correctly, set TangibleCharacters to include '+' and '('.
number_phone_nl.ecr	phone/landline/nl	A complete landline phone number in the Netherlands.
	phone/mobile/nl	A complete mobile phone number in the Netherlands.
	phone/other/nl	A complete 08- or 09- phone number in the Netherlands.
	phone/all/nl	Any complete phone number in the Netherlands.
		To ensure that these entities perform correctly, set TangibleCharacters to include '+' and '('.
number_phone_pt.ecr	phone/landline/pt	A complete landline phone number in Portugal.
	phone/mobile/pt	A complete mobile phone number in Portugal.
	phone/other/pt	Other complete phone number in Portugal.
	phone/all/pt	Any complete phone number in Portugal.
		To ensure that these entities perform correctly, set TangibleCharacters to include '+' and '('.

Entity	Description
phone/numds/us	A numeric-only U.S. phone number, delimited by spaces To ensure that this entity performs correctly, set TangibleCharacters to include '+' and '('.
phone/numdd/us	A numeric-only U.S. phone number, delimited by hyphens. To ensure that this entity performs correctly, set TangibleCharacters to include '+' and '('.
phone/numdn/us	A numeric-only U.S. phone number, delimited by dots. To ensure that this entity performs correctly, set TangibleCharacters to include '+' and '('.
phone/num/us phone/alphanumds/us	An undelimited, numeric-only U.S. phone number. To ensure that this entity performs correctly, set TangibleCharacters to include '+' and '('.
phone/alphanumdh/us phone/alphanumdd/us phone/alphanumdn/us phone/alphanum/us	Any numeric-only U.S. phone number. To ensure that the entity performs correctly, set TangibleCharacters to include '+' and '('. An alphanumeric U.S. phone number, delimited by spaces.
	An alphanumeric U.S. phone number, delimited by hyphens.
	An alphanumeric U.S. phone number, delimited by dots. An undelimited, alphanumeric U.S. phone number. Any alphanumeric U.S. phone number.
number/sindh/ca number/sinds/ca number/sindn/ca	Canadian social insurance number with dash delimiters. Canadian social insurance number with space delimiters Canadian social insurance number without delimiters.
	phone/numds/us phone/numdh/us phone/numdd/us phone/numdn/us phone/num/us phone/alphanumds/us phone/alphanumdh/us phone/alphanumdd/us phone/alphanumdn/us phone/alphanum/us phone/alphanum/us phone/alphanum/us phone/alphanum/us phone/alphanum/us phone/alphanum/us phone/alphanum/us phone/alphanum/us

File	Entity	Description
number_ss_us.ecr	number/ssdh/us	Social Security number with dash delimiters.
	number/ssdsh/us	Social Security number with soft hyphen delimiters.
	number/ssds/us	Social Security number with space delimiters.
	number/ssdnbs/us	Social Security number with non-breaking space delimiters.
	number/ssdn/us	Social Security number without delimiters.
	number/ss/us	
	number/medicareid/us	Any Social Security number.
		Medicare ID.
number_swiftcode.ecr	number/swiftcode	Swift code.
number_telecoms.ecr	number/imei	International Mobile Station Equipment Identity number.
	number/imeisv	International Mobile Station Equipment Identity Software
	number/meid_hex	Version number.
	number/iccid	Mobile Equipment Identifier (hexadecimal format).
	number/imsi	Integrated Circuit Card Identifier number.
	number/plmn	International Mobile Subscriber Identity number.
	number/msisdn	Public Land Mobile Network number.
		Mobile Subscriber Integrated Services Digital Network number.
number_types_chi.ecr	number/one_to_nine/chi	The numbers one to nine in Chinese.
	number/zero_to_nine/chi	The numbers zero to nine in Chinese.
	number/zero_to_twelve/chi	The numbers zero to twelve in Chinese.
	number/zero_to_twenty_four/chi	The numbers zero to twenty-four in Chinese.
	number/one_to_thirty_one/chi	The numbers one to thirty-one in Chinese.

File	Entity	Description
	number/zero_to_fifty_five/chi	The numbers zero to fifty-five in steps of five in Chinese.
	number/zero_to_fifty_nine/chi	The numbers zero to fifty-nine in Chinese.
	number/one_to_ninety_nine/chi	The numbers one to ninety-nine in Chinese.
	number/one_to_one_hundred/chi	The numbers one to one hundred in Chinese.
	number/all/chi	Large numbers in Chinese.
	number/num/chi	A simple string of digits that does not start with a zero in
	number/digits/chi	Chinese.
	number/fraction/chi	String of digits in Chinese.
		A simple fraction consisting of two strings of digits that c not start with a zero. For example, -12/13, 1/5.
number_types_eng.ecr	number/num/eng	A simple string of digits that does not start with a zero.
	number/ncomma/eng	For example, <i>123</i> .
	number/comma/eng	A number without commas. For example, 123456.
	number/sign/eng	A number with commas. For example, 123,456.
	number/natural/eng	A sign. For example +, -, <i>plus</i> , <i>minus</i> .
	number/int/eng	A natural number. For example, 123,456.
	number/real/eng	An integer. For example, -123,456, minus 2, +20.
	number/fraction/eng	A real number. For example, 123.456, -123.456.
	number/fracalpha/eng	A simple fraction of two unsigned strings of digits that do not start with a zero. For example, <i>12/13</i> .
	number/fracnum/eng	An alphabetical fraction. For example, one half, three sixths, three and five ninths.
	number/fracmixed/eng	Numeric fractions. For example, -12/13.
	number/pcnt/eng	Mixed fractions. For example, 1 twelfth, 8 fourteenths, 3

File	Entity	Description
	number/suff/eng	and five ninths.
	number/suffalpha/eng	Percent. For example, 100%, 100 percent, 12.78%.
		Numbers with a suffix. For example, 1st, 3rd.
	number/doz/eng	Fractions with mixed alphabetical and numeric terms. For example, <i>a 12th</i> , <i>three 3rds</i> .
	number/alpha/eng	Number based on dozen. For example, half a dozen, 2
	number/bigalpha/eng	dozen, three and a half dozen.
	number/bignum/eng number/big/eng	Alphabetical numbers less than 100. For example, <i>one</i> , <i>ten</i> , <i>thirty-one</i> .
	number/sci/eng	Big alphabetical numbers.
	number/fullalpha/eng	Big numeric abbreviated numbers.
	hamber/ranapha eng	A big number, alphabetical or numeric abbreviated.
	number/numord/eng number/num_plurals/eng	A number in scientific notation. For example, <i>1.23x10^11</i> , <i>1.23E+5</i> , <i>6.1^-3</i> .
	hamber/ham_piaraio/eng	A fully written out number up to 999,999,999,999,999. For example, <i>one thousand two hundred and thirty four</i> .
		An ordinal number up to 999. For example, thirty fourth.
		Plural numbers. For example, dozens, millions.
number_types_fre.ecr	number/num/fre number/num_sep/fre	A simple string of digits that does not start with 0. For example, <i>123</i> .
	number/digits/fre	A number with separators. For example, 123.456.789.
	number/natural/fre	A string of digits. For example, 00123.
	number/fraction/fre	A natural number. For example, 123.456.789 or 123456789.
		A simple fraction of two unsigned strings of digits that do

File	Entity	Description
	number/int/fre	not start with a zero. For example, 12/13.
	number/real/fre	An integer. For example, -123.456.789; moins 2; 20.
	number/numalpha/fre	A real number. For example, 123.456, -123.456.
	number/numord/fre	A fully written out number up to 999. For example, <i>deux cent trente-quatre</i> .
		An ordinal number up to 999. For example, <i>trente quatrième</i> .
number_vin.ecr	number/vin/wmi number/vin/vds	The world manufacturer identifier section (3 characters) of a vehicle identification number.
	number/vin/model_year number/vin/plant_code number/vin/seq_number	The vehicle descriptor section (6 characters) of a vehicle identification number.
		The model year character of a vehicle identification number.
	number/vin/vis number/vin	The plant code character of a vehicle identification number.
	number/vin/anonymized	The vehicle identifier section sequential number (6 characters) of a vehicle identification number.
		The vehicle identifier section (8 characters) of a vehicle identification number.
		A vehicle identification number (17 characters).
		An anonymized vehicle identification number (first 9 or 11 characters).

## 0

File	Entity	Description
organization.ecr	org/organization	An organization.

## Ρ

File	Entity	Description
person_name_chicn.ecr person_name_dutnl.ecr	person/femalefirstname_s/chicn         person/malefirstname_s/chicn         person/lastname_s/chicn         person/firstname/chicn         person/namelastfirst/chicn         person/femalefirstname/dutnl         person/firstname/dutnl         person/firstname/dutnl         person/firstname/dutnl	<ul> <li>Popular simplified Chinese female first name.</li> <li>Popular simplified Chinese male first name.</li> <li>Popular simplified Chinese last name.</li> <li>Chinese first name.</li> <li>Chinese last and first name.</li> <li>Popular Dutch female first name.</li> <li>Popular Dutch male first name.</li> <li>Dutch first name.</li> <li>Dutch surname.</li> </ul>
person_name_engcn.ecr	person/namefirstmiddlelast/dutnperson/femalefirstname/engcnperson/femalefirstname_lowercase/engcnperson/malefirstname/engcnperson/malefirstname_lowercase/engcnperson/lastname/engcnperson/firstname/engcnperson/firstname/engcnperson/firstname/engcnperson/namelastfirst/engcnperson/namefirstlast/engcn	<ul> <li>Dutch first, optional middle, and last name.</li> <li>Popular Chinese female first name in English.</li> <li>Popular Chinese female first name in lowercase English.</li> <li>Popular Chinese male first name in English.</li> <li>Popular Chinese male first name in lowercase English.</li> <li>Popular Chinese male first name in lowercase English.</li> <li>Popular Chinese last name in English.</li> <li>Chinese first name in English.</li> <li>Chinese last and first name in English.</li> <li>Chinese first and last name in English.</li> </ul>

File	Entity	Description
person_name_enggb.ecr	person/femalefirstname/enggb	Popular UK female first name.
	person/malefirstname/enggb	Popular UK male first name.
	person/lastname/enggb	Popular UK last name.
	person/firstname/enggb	UK first name.
	person/namefirstlast/enggb	UK first and last name.
	person/namefirstmiddlelast/enggb	UK first, optional middle, and last name.
person_name_enggr.ecr	person/femalefirstname/enggr	Popular Greek female first name.
	person/malefirstname/enggr	Popular Greek male first name.
	person/lastname/enggr	Popular Greek last name.
	person/firstname/enggr	Greek first name.
	person/namefirstlast/enggr	Greek first and last name.
person_name_engin.ecr	person/femalefirstname/engin	Popular Indian female first name.
	person/malefirstname/engin	Popular Indian male first name.
	person/lastname/engin	Popular Indian last name.
	person/firstname/engin	Indian first name.
	person/namefirstlast/engin	Indian first and last name.
	person/namefirstmiddlelast/engin	Indian first, optional middle, and last name.
person_name_engjp.ecr	person/femalefirstname/engjp	Popular Japanese female first name in English.
	person/malefirstname/engjp	Popular Japanese male first name in romanji.
	person/lastname/engjp	Popular Japanese last name in English.
	person/firstname/engjp	Japanese first name in English.
	person/namelastfirst/engjp	Japanese last and first name in English.

File	Entity	Description
person_name_engru.ecr	person/femalefirstname/engru	Popular Russian female first name in English.
	person/malefirstname/engru	Popular Russian male first name in English.
	person/lastname/engru	Popular Russian last name in English.
	person/firstname/engru	Russian first name in English.
	person/namefirstlast/engru	Russian first and last name in English.
	person/namefirstmiddlelast/engru	Russian first, optional middle, and last name in English.
person_name_engus.ecr	person/femalefirstname/engus	Popular U.S. female first name.
	person/malefirstname/engus	Popular U.S. male first name.
	person/lastname/engus	Popular U.S. last name.
	person/firstname/engus	U.S. first name.
	person/compoundlastname/engus	U.S. last name that might be compound.
	person/namefirstlast/engus	U.S. first and last name.
	person/namefirstmiddlelast/engus	U.S. first, optional middle, and last name.
	person/nameinitial/engus	U.S. initialed name.
	person/namelastsuffix/engus	Last name and suffix.
	person/namefirstneelast/engus	First name and maiden name.
	person/namelastcommafirst/engus	Full name in address book format ( <i>Last Name, First Name</i> ).
person_name_frefr.ecr	person/femalefirstname/frefr	Popular French female first name.
	person/malefirstname/frefr	Popular French male first name.
	person/lastname/frefr	Popular French last name.
	person/firstname/frefr	French first name.

File	Entity	Description
	person/namefirstlast/frefr	French first and last name.
	person/namefirstmiddlelast/frefr	French first, optional middle, and last name.
person_name_gerde.ecr	person/femalefirstname/gerde	Popular German female first name.
	person/malefirstname/gerde	Popular German male first name.
	person/lastname/gerde	Popular German last name.
	person/firstname/gerde	German first name.
	person/namefirstmiddlelast/gerde	German first, optional middle, and last name.
person_name_itait.ecr	person/femalefirstname/itait	Popular Italian female first name.
	person/malefirstname/itait	Popular Italian male first name.
	person/lastname/itait	Popular Italian last name.
	person/firstname/itait	Italian first name.
	person/namefirstlast/itait	Italian first and last name.
	person/namefirstmiddlelast/itait	Italian first, optional middle, and last name.
person_name_jpnjp.ecr	person/femalefirstname/jpnjp	Popular Japanese female first name.
	person/malefirstname/jpnjp	Popular Japanese male first name in kanj.
	person/lastname/jpnjp	Popular Japanese last name in kanj.
	person/firstname/jpnjp	Japanese first name.
	person/namelastfirst/jpnjp	Japanese last and first name.
person_name_norno.ecr	person/femalefirstname/norno	Popular Norwegian female first name.
	person/malefirstname/norno	Popular Norwegian male first name.
	person/lastname/norno	Popular Norwegian last name.
	person/firstname/norno	Norwegian first name.

File	Entity	Description
	person/namefirstlast/norno	Norwegian first and last name.
	person/namefirstmiddlelast/norno	Norwegian first, optional extra given name, optional middle name, and last name.
person_name_rusru.ecr	person/femalefirstname_unambiguous	Common Russian female first name in Russian that rarely has any alternative meaning.
	person/malefirstname_unambiguous	Common Russian male first name in Russian that rarely has any alternative meaning.
	person/femalefirstname/rusru	Russian female first name in Russian.
	person/femalelastname/rusru	Russian female last name in Russian.
	person/malefirstname/rusru	Russian male first name in Russian.
	person/malelastname/rusru	Russian male last name in Russian.
	person/firstname/rusru	Russian first name in Russian.
	person/lastname/rusru	Russian last name in Russian.
	person/fullname/rusru	Russian full name in Russian.
person_name_spaes.ecr	person/femalefirstname/spaes	Popular Spanish female first name.
	person/malefirstname/spaes	Popular Spanish male first name.
	person/lastname/spaes	Popular Spanish last name.
	person/firstname/spaes	Spanish first name.
	person/compoundlastname/spaes	Spanish compound last name.
	person/namefirstoptionallast/spaes	Spanish first and optional last name.
	person/namefirstlast/spaes	Spanish first and last name.
	person/namelastfirst/spaes	Spanish last name, comma, and first name.
	person/fullname	Spanish full name.

File	Entity	Description
person_name_swese.ecr	person/femalefirstname/swese	Popular Swedish female first name.
	person/malefirstname/swese	Popular Swedish male first name.
	person/lastname/swese	Popular Swedish last name.
	person/firstname/swese	Swedish first name.
	person/namefirstlast/swese	Swedish first and last name.
person_politician_engus.ecr	person/poli_hor/engus person/poli_last_hor/engus	Full names of members of the U.S. House of Representatives. For example, <i>Robert E. Cramer</i> , <i>Robert Cramer</i> .
	person/poli_sen/engus	Last name of House of Representatives members. For example, <i>Cramer.</i>
	person/poli_last_sen/engus	Full name of U.S. senate members.
	person/poli_gov/engus	Last name of U.S. senate members.
	person/poli_last_gov/engus	Full name of U.S. governors.
	person/poli_cabinet_gw_bush/engus	Last name of U.S. governors.
	person/poli_last_cabinet_gw_bush/engus person/poli_cabinet_obama/engus	Full name of a member of the George W. Bush administration.
	person/poli_last_cabinet_obama/engus	Last name of a member of the George W. Bush
	person/poli_other_2012/engus	administration.
	person/poli_last_other_2012/engus	Full name of a member of the Barack Obama administration.
	person/poli_president/engus	Last name of a member of the Barack Obama administration.
	person/poli_title_hor/engus	Full name of other currently active politician. For example, a Presidential nominee.
	person/poli_title_sen/engus	Last name of other currently active politician. For

File	Entity	Description
	person/poli_title_gov/engus	example, a Presidential nominee.
		Past and present U.S. Presidents.
		Formal title for legislative members. For example, <i>Congressman Cramer.</i>
		Formal title for senate members.
		Formal title for governors.
		Chinese National People's Congress delegate.
person_politician_jpnjp.ecr	person/politician/jpnjp	Japanese politician.
person_public_figure_chi.ecr	person/politician/chicn	Chinese politician.
	person/legislativecouncil/chihk	Hong Kong legislative council member.
	person/entertainer/chi	Chinese entertainer.
	person/npc/chicn	
person_public_figure_eng.ecr	person/public_figure/eng	A list of public figures in English.
person_public_figure_jpn.ecr	person/public_figure/jpn	A list of public figures in Japanese.
person_salutation_eng.ecr	person/salutation/common/eng	Common salutation. For example, Mr.
	person/salutation/military/eng	Military salutation.
	person/salutation/political/eng	Political salutation.
	person/salutation/religious/eng	Religious salutation.
	person/salutation/nobility/eng	Salutation of nobility.
	person/salutation/eng	Any salutation in English.
person_salutation_fre.ecr	person/salutation/fre	French salutations. For example, Madame, Mlle.
person_suffix_eng.ecr	person/suffixjr/eng	Name suffixes. For example, Jr.

File	Entity	Description
place_albal.ecr	person/suffixrmn/engperson/suffixacab/engperson/suffixacam/engperson/suffixacad/engperson/suffixacad/engpersonal/suffixprof/engplace/city1/albalplace/city1/albalplace/city2/albalplace/city2_uppercase/albalplace/county/albalplace/county_uppercase/albalplace/citrict/albalplace/district_uppercase/albal	Roman suffixes. For example, <i>III.</i> Academic suffix – Bachelor's. For example, <i>BA.</i> Academic suffix – Master's. For example, <i>MA.</i> Academic suffix – Doctoral. For example, <i>PhD.</i> Professional suffix. For example, <i>MD.</i> Albanian settlement with over 100,000 inhabitants.Albanian settlement with over 100,000 inhabitants, in uppercase.Albanian settlement with between 10,000 and 100,000 inhabitants.Albanian settlement with between 10,000 and 100,000 inhabitants.Albanian county.Albanian county in uppercase.Albanian district.Albanian district in uppercase.
place_albxk.ecr	place/city1/albxk place/city1_uppercase/albxk place/city2/albxk place/city2_uppercase/albxk place/district/albxk place/district_uppercase/albxk	Kosovan settlement with over 100,000 inhabitants. Kosovan settlement with over 100,000 inhabitants, in uppercase. Kosovan settlement with between 10,000 and 100,000 inhabitants. Kosovan settlement with between 10,000 and 100,000 inhabitants, in uppercase. Kosovan district.

File	Entity	Description
		Kosovan district in uppercase.
place_bosba.ecr	place/city1/bosba place/city1_uppercase/bosba place/city2/bosba place/city2_uppercase/bosba	Settlement of Bosnia and Herzegovina with over 100,000 inhabitants. Settlement of Bosnia and Herzegovina with over 100,000 inhabitants, in uppercase. Settlement of Bosnia and Herzegovina with between 10,000 and 100,000 inhabitants. Settlement of Bosnia and Herzegovina with between 10,000 and 100,000 inhabitants, in uppercase.
place_chicn.ecr	place/city/chicn place/province/chicn	Chinese city. Chinese province.
place_chihk.ecr	place/district/chihk place/island/chihk place/port/chihk place/hospital/chihk place/tunnel/chihk place/bridge/chihk place/hotel/chihk place/locality/chihk	District in Hong Kong. Island in Hong Kong. Port in Hong Kong. Hospital in Hong Kong. Tunnel in Hong Kong. Bridge in Hong Kong. Hotel in Hong Kong. Place in Hong Kong.
place_countries.ecr	country/iso_lowercase country/all country/output_iso	ISO 3166-1 alpha-2 country code. Country in a local or major language. Country in a local or major language (output is normalized to the ISO 3166-1 alpha-2 code).

File	Entity	Description
place_czecz.ecr	place/city1/czecz place/city1_uppercase/czecz place/city2/czecz place/city2_uppercase/czecz	Czech settlement with over 100,000 inhabitants. Czech settlement with over 100,000 inhabitants, in uppercase. Czech settlement with between 10,000 and 100,000 inhabitants.
	place/region/czecz place/region_uppercase/czecz	Czech settlement with between 10,000 and 100,000 inhabitants, in uppercase. Czech region. Czech region in uppercase.
place_dandk.ecr	place/city1/dandk place/city1_uppercase/dandk place/city2/dandk place/city2_uppercase/dandk place/region/dandk place/region_uppercase/dandk place/municipality/dandk place/municipality_uppercase/dandk place/island/dandk place/island_uppercase/dandk	<ul> <li>Danish settlement with over 100,000 inhabitants.</li> <li>Danish settlement with over 100,000 inhabitants, in uppercase.</li> <li>Danish settlement with between 10,000 and 100,000 inhabitants.</li> <li>Danish settlement with between 10,000 and 100,000 inhabitants, in uppercase.</li> <li>Danish region.</li> <li>Danish region in uppercase.</li> <li>Danish municipality.</li> <li>Danish municipality in uppercase.</li> <li>Danish island</li> <li>Danish island in uppercase</li> </ul>
place_dutnl.ecr	place/city1/dutnl place/city1_uppercase/dutnl	Dutch settlement with over 100,000 inhabitants. Dutch settlement with over 100,000 inhabitants, in uppercase.

File	Entity	Description
	place/city2/dutnl place/city2_uppercase/dutnl place/county/dutnl place/county_uppercase/dutnl place/municipality/dutnl place/municipality_uppercase/dutnl place/island/dutnl place/island_uppercase/dutnl	Dutch settlement with between 10,000 and 100,000 inhabitants.Dutch settlement with between 10,000 and 100,000 inhabitants, in uppercase.Dutch county.Dutch county in uppercase.Dutch municipality.Dutch municipality in uppercase.Dutch island.Dutch island in uppercase.
place_dutsr.ecr	place/city1/dutsr place/city1_uppercase/dutsr place/city2/dutsr place/city2_uppercase/dutsr place/district/dutsr place/district_uppercase/dutsr	Surinamese settlement with over 100,000 inhabitants. Surinamese settlement with over 100,000 inhabitants, in uppercase. Surinamese settlement with under 100,000 inhabitants. Surinamese settlement with under 100,000 inhabitants, in uppercase. Surinamese district. Surinamese district in uppercase.
place_engae.ecr	place/city1/engae place/city1_uppercase/engae place/city2/engae place/city2_uppercase/engae	Settlement of the United Arab Emirates with over 100,000 inhabitants. Settlement of the United Arab Emirates with over 100,000 inhabitants, in uppercase. Settlement of the United Arab Emirates with under 100,000 inhabitants.

File	Entity	Description
	place/emirate/engae place/emirate_uppercase/engae	Settlement of the United Arab Emirates with under 100,000 inhabitants, in uppercase.
	<u>-</u>	Emirate of the United Arab Emirates.
		Emirate of the United Arab Emirates in uppercase.
place_engau.ecr	place/state/engau	Australian state or territory.
	place/state_uppercase/engau	Australian state or territory in uppercase.
	place/state_abbrev/engau	Australian state or territory abbreviations.
	place/state_capital/engau	Australian state or territory capitals.
	place/state_capital_uppercase/engau	Australian state or territory capitals in uppercase.
	place/city1/engau	Australian city with population greater than 100,000.
	place/city1_uppercase/engau	Australian city with population greater than 100,000,
	place/city2/engau	in uppercase.
	place/city2_uppercase/engau	Australian city with population between 10,000 and 100,000.
	place/city/NSW/engau	Australian city with population between 10,000 and
	place/city_uppercase/NSW/engau	100,000, in uppercase.
	place/city/QLD/engau	Settlement in New South Wales.
	place/city_uppercase/QLD/engau	Settlement in New South Wales, in uppercase.
	place/city/SA/engau	Settlement in Queensland, Australia.
	place/city_uppercase/SA/engau	Settlement in Queensland, Australia, in uppercase.
	place/city/TAS/engau	Settlement in South Australia.
	place/city_uppercase/TAS/engau	Settlement in South Australia, in uppercase.
	place/city/VIC/engau	Settlement in Tasmania.
	place/city_uppercase/VIC/engau	Settlement in Tasmania, in uppercase.

File	Entity	Description
	place/city/WA/engau	Settlement in Victoria, Australia.
	place/city_uppercase/WA/engau	Settlement in Victoria, Australia, in uppercase.
	place/city/NT/engau	Settlement in Western Australia.
	place/city_uppercase/NT/engau	Settlement in Western Australia, in uppercase.
	place/city/ACT/engau	Settlement in Northern Territory, Australia.
	place/city_uppercase/ACT/engau place/city/engau	Settlement in Northern Territory, Australia, in uppercase.
	place/city_uppercase/engau	Settlement in Australian Capital Territory.
	place on y_appoieded, ongad	Settlement in Australian Capital Territory, in uppercase.
		Australian cities.
		Australian cities in uppercase.
place_engbd.ecr	place/city1/engbd place/city1_uppercase/engbd	Bangladeshi settlement with over 100,000 inhabitants.
	place/city2/engbd place/city2_uppercase/engbd	Bangladeshi settlement with over 100,000 inhabitants, in uppercase.
		Bangladeshi settlement with between 10,000 and 100,000 inhabitants.
	place/division/engbd place/division_uppercase/engbd	Bangladeshi settlement with between 10,000 and 100,000 inhabitants, in uppercase.
	place/district/engbd	Bangladeshi division.
	place/district_uppercase/engbd	Bangladeshi division in uppercase.
		Bangladeshi district.
		Bangladeshi district in uppercase.

File	Entity	Description
place_engbg.ecr	place/city1/engbg	Bulgarian settlement with over 100,000 inhabitants.
	place/city1_uppercase/engbg place/city2/engbg place/city2_uppercase/engbg place/province/engbg place/province_uppercase/engbg	<ul> <li>Bulgarian settlement with over 100,000 inhabitants, in uppercase.</li> <li>Bulgarian settlement with between 10,000 and 100,000 inhabitants.</li> <li>Bulgarian settlement with between 10,000 and 100,000 inhabitants, in uppercase.</li> <li>Bulgarian province.</li> <li>Bulgarian province in uppercase.</li> </ul>
place_engby.ecr	place/city1/engby place/city1_uppercase/engby place/city2/engby place/city2_uppercase/engby place/region/engby place/region_uppercase/engby	<ul> <li>Belarusian settlement with over 100,000 inhabitants.</li> <li>Belarusian settlement with over 100,000 inhabitants, in uppercase.</li> <li>Belarusian settlement with between 10,000 and 100,000 inhabitants.</li> <li>Belarusian settlement with between 10,000 and 100,000 inhabitants, in uppercase.</li> <li>Belarusian region.</li> <li>Belarusian region in uppercase.</li> </ul>
place_engca.ecr	place/region/engca place/region_uppercase/engca place/region_abbrev/engca place/region_all/engca place/region_all_uppercase/engca place/region_capitals/engca	Canadian province or territory. Canadian province or territory in uppercase. Canadian province or territory abbreviation. Canadian province or territory full name or abbreviation. Canadian province or territory full name or abbreviation, in uppercase.

File	Entity	Description
	place/region_capitals_uppercase/engca	Canadian provincial or territorial capital.
	place/city1/engca	Canadian provincial or territorial capital in uppercase.
	place/city1_uppercase/engca	Canadian settlement with over 100,000 inhabitants.
	place/city2/engca	Canadian settlement with over 100,000 inhabitants, in
	place/city2_uppercase/engca	uppercase.
	place/city/AB/engca	Canadian settlement with between 10,000 and 100,000 inhabitants.
	place/city_uppercase/AB/engca	Canadian settlement with between 10,000 and 100,000 inhabitants, in uppercase.
	place/city/BC/engca	Settlements in each Canadian province or territory, in
	place/city_uppercase/BC/engca	normal or uppercase.
	place/city/MB/engca	
	place/city_uppercase/MB/engca	
	place/city/NB/engca	
	place/city_uppercase/NB/engca	
	place/city/NL/engca	
	place/city_uppercase/NL/engca	
	place/city/NS/engca	
	place/city_uppercase/NS/engca	
	place/city/ON/engca	
	place/city_uppercase/ON/engca	
	place/city/PE/engca	
	place/city_uppercase/PE/engca	
	place/city/QC/engca	

File	Entity	Description
	place/city_uppercase/QC/engca place/city/SK/engca place/city_uppercase/SK/engca	
	place/city/NT/engca place/city_uppercase/NT/engca place/city/NU/engca place/city_uppercase/NU/engca place/city/YT/engca place/city_uppercase/YT/engca place/city/engca	
	place/city_uppercase/engca	Canadian settlement. Canadian settlement in uppercase.
place_engcn.ecr	place/city0/engcn place/city0_uppercase/engcn place/city1/engcn place/city1_uppercase/engcn place/city2/engcn place/city2_uppercase/engcn place/province/engcn place/province_uppercase/engcn	<ul> <li>Chinese settlement with over 1,000,000 inhabitants.</li> <li>Chinese settlement with over 1,000,000 inhabitants, in uppercase.</li> <li>Chinese settlement with over 100,000 inhabitants.</li> <li>Chinese settlement with over 100,000 inhabitants, in uppercase.</li> <li>Chinese settlement with over 10,000 inhabitants.</li> <li>Chinese settlement with over 10,000 inhabitants.</li> <li>Chinese settlement with over 10,000 inhabitants.</li> </ul>

File	Entity	Description
		Chinese province.
		Chinese province in uppercase.
place_enggb.ecr	place/possession/enggb	UK crown dependencies.
	place/possession_uppercase/enggb	UK crown dependencies in uppercase.
	place/country/enggb	UK countries.
	place/country_uppercase/enggb	UK countries in uppercase.
	place/country_capital/enggb	UK country capitals.
	place/country_capital_uppercase/enggb	UK country capitals in uppercase.
	place/county/england/enggb	Counties in England.
	place/county_uppercase/england/enggb	Counties in England, in uppercase.
	place/county/northern_ireland/enggb	Counties in Northern Ireland.
	place/county_uppercase/northern_ireland/enggb	Counties in Northern Ireland, in uppercase.
	place/county/scotland/enggb	Counties in Scotland.
	place/county_uppercase/scotland/enggb	Counties in Scotland, in uppercase.
	place/county/wales/enggb	Counties in Wales.
	place/county_uppercase/wales/enggb	Counties in Wales, in uppercase.
	place/county/enggb	Counties in UK.
	place/county_uppercase/enggb	Counties in UK in uppercase.
	place/city1/enggb	Settlement in the UK with over 100,000 inhabitants.
	place/city1_uppercase/enggb	Settlement in the UK with over 100,000 inhabitants, in
	place/city/england/enggb	uppercase.
	place/city_uppercase/england/enggb	Settlements in each UK country, in normal or uppercase.

File	Entity	Description
	place/city/scotland/enggb	
	place/city_uppercase/scotland/enggb	
	place/city/wales/enggb	
	place/city_uppercase/wales/enggb	
	place/city/northern_ireland/enggb	
	place/city_uppercase/northern_ireland/enggb	
	place/city/enggb	
	place/city_uppercase/enggb	UK settlements.
	place/londonborough/enggb	UK settlements in uppercase.
	place/island/enggb	London borough.
	place/island_uppercase/enggb	Major islands of the United Kingdom.
		Major islands of the United Kingdom in uppercase.
place_enggr.ecr	place/city1/enggr	Greek settlement with over 100,000 inhabitants.
	place/city1_uppercase/enggr place/city2/enggr	Greek settlement with over 100,000 inhabitants, in uppercase.
	place/city2_uppercase/enggr	Greek settlement with between 10,000 and 100,000 inhabitants.
	place/region/enggr	Greek settlement with between 10,000 and 100,000
	place/region_uppercase/enggr	inhabitants, in uppercase.
	place/prefecture/enggr	Greek region.
	place/prefecture_uppercase/enggr	Greek region in uppercase.
	place/municipality/enggr	Greek prefecture (obsolete after 2010).
	place/municipality_uppercase/enggr	Greek prefecture in uppercase (obsolete after 2010)

File	Entity	Description
	place/island/enggr	Greek municipality.
	place/island_uppercase/enggr	Greek municipality in uppercase.
		Greek island.
		Greek island in uppercase.
place_enggy.ecr	place/city1/enggy	Guyanan settlement with over 100,000 inhabitants.
	place/city1_uppercase/enggy	Guyanan settlement with over 100,000 inhabitants, in uppercase.
	place/city2/enggy place/city2_uppercase/enggy	Guyanan settlement with between 10,000 and 100,000 inhabitants.
	place/region/enggy	Guyanan settlement with between 10,000 and 100,000 inhabitants, in uppercase.
	place/region_uppercase/enggy	Guyanan region.
		Guyanan region in uppercase.
place_enghk.ecr	place/district/enghk	District in Hong Kong.
	place/island/enghk	Island in Hong Kong.
	place/enghk	Street in Hong Kong.
place_engid.ecr	place/city1/engid	Indonesian settlement with over 100,000 inhabitants.
	place/city1_uppercase/engid place/city2/engid	Indonesian settlement with over 100,000 inhabitants, in uppercase.
	place/city2_uppercase/engid	Indonesian settlement with between 10,000 and 100,000 inhabitants.
	place/province/engid	Indonesian settlement with between 10,000 and 100,000 inhabitants, in uppercase.
	place/province_uppercase/engid	Indonesian province.

File	Entity	Description
	place/regency/engid	Indonesian province in uppercase.
	place/regency_uppercase/engid	Indonesian regency.
	place/island/engid	Indonesian regency in uppercase.
	place/island_uppercase/engid	Indonesian island.
		Indonesian island in uppercase.
place_engie.ecr	place/city1/engie	Irish settlement with over 100,000 inhabitants.
	place/city1_uppercase/engie	Irish settlement with over 100,000 inhabitants, in
	place/city2/engie	uppercase.
	place/city2_uppercase/engie	Irish settlement with between 10,000 and 100,000 inhabitants.
	place/county_engie	Irish settlement with between 10,000 and 100,000
	place/county_uppercase/engie	inhabitants, in uppercase.
	place/island/engie	Irish county.
	place/island_uppercase/engie	Irish county in uppercase.
		Irish island.
		Irish island in uppercase.
place_engin.ecr	place/city1/engin	Indian settlement with over 100,000 inhabitants.
	place/city1_uppercase/engin	Indian settlement with over 100,000 inhabitants, in
	place/city2/engin	uppercase.
	place/city2_uppercase/engin	Indian settlement with between 10,000 and 100,000 inhabitants.
	place/state/engin	Indian settlement with between 10,000 and 100,000
	place/state_uppercase/engin	inhabitants, in uppercase.
	place/union_territory/engin	Indian state.

File	Entity	Description
	place/union_territory_uppercase/engin	Indian state in uppercase.
	place/district/engin	Indian union territory.
	place/district_uppercase/engin	Indian union territory in uppercase.
	place/island/engin	Indian district.
	place/island_uppercase/engin	Indian district in uppercase.
		Indian island.
		Indian island in uppercase.
place_engir.ecr	place/city1/engir	Iranian settlement with over 100,000 inhabitants.
	place/city1_uppercase/engir place/city2/engir	Iranian settlement with over 100,000 inhabitants, in uppercase.
	place/city2/engir place/city2_uppercase/engir place/province/engir place/province_uppercase/engir	Iranian settlement with between 10,000 and 100,000 inhabitants.
		Iranian settlement with between 10,000 and 100,000 inhabitants, in uppercase.
	place/county/engir	Iranian province.
	place/county_uppercase/engir	Iranian province in uppercase.
		Iranian county.
		Iranian county in uppercase.
place_engjp.ecr	place_city1/engjp place_city1_uppercase/engjp	Japanese settlement with over 100,000 inhabitants, English.
	place/city2/engjp	Japanese settlement with over 100,000 inhabitants, uppercase English.
	place/city2_uppercase/engjp	Japanese settlement with between 10,000 and 100,000 inhabitants, in English.
	place/special_ward/engjp	

File	Entity	Description
	place/special_ward_uppercase/engjp	Japanese settlement with between 10,000 and
	place/island/engjp	100,000 inhabitants, in uppercase English.
	place/island_uppercase/engjp	Special ward of Tokyo in English.
	place/prefecture/engjp	Special ward of Tokyo in uppercase English.
	place/prefecture_uppercase/engjp	Japanese island in English.
	place/region/engjp	Japanese island in uppercase English.
	place/region_uppercase/engjp	Japanese prefectures in English.
	place/city/aichi/engjp	Japanese prefectures in uppercase English.
	place/city_uppercase/aichi/engjp	Japanese regions in English.
	place/city/akita/engjp	Japanese regions in uppercase English.
	place/city_uppercase/akita/engjp	Cities in each Japanese prefecture in English, in
	place/city/aomori/engjp	normal or uppercase.
	place/city_uppercase/aomori/engjp	
	place/city/chiba/engjp	
	place/city_uppercase/chiba/engjp	
	place/city/ehime/engjp	
	place/city_uppercase/ehime/engjp	
	place/city/fukui/engjp	
	place/city_uppercase/fukui/engjp	
	place/city/fukuoka/engjp	
	place/city_uppercase/fukuoka/engjp	
	place/city/fukushima/engjp	
	place/city_uppercase/fukushima/engjp	

File	Entity	Description
	place/city/gifu/engjp	
	place/city_uppercase/gifu/engjp	
	place/city/gunma/engjp	
	place/city_uppercase/gunma/engjp	
	place/city/hiroshima/engjp	
	place/city_uppercase/hiroshima/engjp	
	place/city/hokkaido/engjp	
	place/city_uppercase/hokkaido/engjp	
	place/city/hyogo/engjp	
	place/city_uppercase/hyogo/engjp	
	place/city/ibaraki/engjp	
	place/city_uppercase/ibaraki/engjp	
	place/city/ishikawa/engjp	
	place/city_uppercase/ishikawa/engjp	
	place/city/iwate/engjp	
	place/city_uppercase/iwate/engjp	
	place/city/kagawa/engjp	
	place/city_uppercase/kagawa/engjp	
	place/city/kagoshima/engjp	
	place/city_uppercase/kagoshima/engjp	
	place/city/kanagawa/engjp	
	place/city_uppercase/kanagawa/engjp	
	place/city/kochi/engjp	

File	Entity	Description
	place/city_uppercase/kochi/engjp	
	place/city/kumamoto/engjp	
	place/city_uppercase/kumamoto/engjp	
	place/city/kyoto/engjp	
	place/city_uppercase/kyoto/engjp	
	place/city/mie/engjp	
	place/city_uppercase/mie/engjp	
	place/city/miyagi/engjp	
	place/city_uppercase/miyagi/engjp	
	place/city/miyazaki/engjp	
	place/city_uppercase/miyazaki/engjp	
	place/city/nagano/engjp	
	place/city_uppercase/nagano/engjp	
	place/city/nagasaki/engjp	
	place/city_uppercase/nagasaki/engjp	
	place/city/nara/engjp	
	place/city_uppercase/nara/engjp	
	place/city/niigata/engjp	
	place/city_uppercase/niigata/engjp	
	place/city/oita/engjp	
	place/city_uppercase/oita/engjp	
	place/city/okayama/engjp	
	place/city_uppercase/okayama/engjp	

File	Entity	Description
	place/city/okinawa/engjp	
	place/city_uppercase/okinawa/engjp	
	place/city/osaka/engjp	
	place/city_uppercase/osaka/engjp	
	place/city/saga/engjp	
	place/city_uppercase/saga/engjp	
	place/city/saitama/engjp	
	place/city_uppercase/saitama/engjp	
	place/city/shiga/engjp	
	place/city_uppercase/shiga/engjp	
	place/city/shimane/engjp	
	place/city_uppercase/shimane/engjp	
	place/city/shizuoka/engjp	
	place/city_uppercase/shizuoka/engjp	
	place/city/tochigi/engjp	
	place/city_uppercase/tochigi/engjp	
	place/city/tokushima/engjp	
	place/city_uppercase/tokushima/engjp	
	place/city/tokyo/engjp	
	place/city_uppercase/tokyo/engjp	
	place/city/tottori/engjp	
	place/city_uppercase/tottori/engjp	
	place/city/toyama/engjp	

File	Entity	Description
	place/city_uppercase/toyama/engjp	
	place/city/wakayama/engjp	
	place/city_uppercase/wakayama/engjp	
	place/city/yamagata/engjp	
	place/city_uppercase/yamagata/engjp	
	place/city/yamaguchi/engjp	
	place/city_uppercase/yamaguchi/engjp	
	place/city/yamanashi/engjp	
	place/city_uppercase/yamanashi/engjp	
	place/city/engjp	
		Japanese cities in English.
place_engkr.ecr	place/city1_rr/engkr	South Korean settlement with over 100,000 inhabitants, in revised romanization.
	place/city1_rr_uppercase/engkr	South Korean settlement with over 100,000 inhabitants, in uppercase revised romanization.
	place/city2_rr/engkr	South Korean settlement with between 10,000 and 100,000 inhabitants, in revised romanization.
	place/city2_rr_uppercase/engkr	South Korean settlement with between 10,000 and 100,000 inhabitants, in uppercase revised
	place/province_rr/engkr	romanization.
	place/province_rr_uppercase/engkr	South Korean province in revised romanization.

File	Entity	Description
	place/county_rr/engkr place/county_rr_uppercase/engkr	South Korean province in uppercase revised romanization.
	place/island_rr/engkr	South Korean county in revised romanization.
	place/island_rr_uppercase/engkr	South Korean county in uppercase revised romanization.
	place/city1_mcr/engkr	South Korean island in revised romanization.
	place/city1_mcr_uppercase/engkr	South Korean island in uppercase revised romanization.
	place/city2_mcr/engkr	South Korean settlement with over 100,000 inhabitants in McCune-Reischauer romanization.
	place/city2_mcr_uppercase/engkr	South Korean settlement with over 100,000 inhabitants, in uppercase McCune-Reischauer romanization.
	place/province_mcr/engkr	South Korean settlement with between 10,000 and
	place/province_mcr_uppercase/engkr place/county_mcr/engkr	100,000 inhabitants, in McCune-Reischauer romanization.
	place/county_mcr_uppercase/engkr	South Korean settlement with between 10,000 and
	place/island_mcr/engkr	100,000 inhabitants, in uppercase McCune- Reischauer romanization.
	place/island_mcr_uppercase/engkr	South Korean province in McCune-Reischauer romanization.
		South Korean province in uppercase McCune- Reischauer romanization.
		South Korean county in McCune-Reischauer romanization.
		South Korean county in uppercase McCune- Reischauer romanization.

File	Entity	Description
		South Korean island in McCune-Reischauer romanization.
		South Korean island in uppercase McCune- Reischauer romanization.
place_englk.ecr	place/city1/englk	Sri Lankan settlement with over 100,000 inhabitants.
	place/city1_uppercase/englk place/city2/englk	Sri Lankan settlement with over 100,000 inhabitants, in uppercase.
	place/city2_uppercase/englk	Sri Lankan settlement with between 10,000 and 100,000 inhabitants.
	place/province/englk	Sri Lankan settlement with between 10,000 and 100,000 inhabitants, in uppercase.
	place/province_uppercase/englk place/district/englk	Sri Lankan province.
		Sri Lankan province in uppercase.
	place/district_uppercase/englk	Sri Lankan district.
		Sri Lankan district in uppercase.
place_engmk.ecr	place/city1/engmk place/city1_uppercase/engmk	Macedonian settlement with over 100,000 inhabitants.
	place/city2/engmk	Macedonian settlement with over 100,000 inhabitants, in uppercase.
	place/city2_uppercase/engmk place/municipality/engmk	Macedonian settlement with between 10,000 and 100,000 inhabitants.
		Macedonian settlement with between 10,000 and
	place/municipality_uppercase/engmk	100,000 inhabitants, in uppercase.
		Macedonian municipality.
		Macedonian municipality in uppercase.

File	Entity	Description
place_engmn.ecr	place/city1/engmn place/city1_uppercase/engmn place/city2/engmn place/city2_uppercase/engmn place/province/engmn place/province_uppercase/engmn	<ul> <li>Mongolian settlement with over 100,000 inhabitants.</li> <li>Mongolian settlement with over 100,000 inhabitants, in uppercase.</li> <li>Mongolian settlement with between 10,000 and 100,000 inhabitants.</li> <li>Mongolian settlement with between 10,000 and 100,000 inhabitants, in uppercase.</li> <li>Mongolian province.</li> <li>Mongolian province in uppercase.</li> </ul>
place_engmy.ecr	place/city1/engmy place/city1_uppercase/engmy place/city2/engmy place/city2_uppercase/engmy place/state/engmy place/state_uppercase/engmy place/district/engmy place/district_uppercase/engmy	<ul> <li>Malaysian settlement with over 100,000 inhabitants.</li> <li>Malaysian settlement with over 100,000 inhabitants, in uppercase.</li> <li>Malaysian settlement with between 10,000 and 100,000 inhabitants.</li> <li>Malaysian settlement with between 10,000 and 100,000 inhabitants, in uppercase.</li> <li>Malaysian state.</li> <li>Malaysian state in uppercase.</li> <li>Malaysian district.</li> <li>Malaysian district in uppercase.</li> </ul>
place_engnz.ecr	place/city1/engnz place/city1_uppercase/engnz place/city2/engnz place/city2_uppercase/engnz	New Zealand settlement with over 100,000 inhabitants. New Zealand settlement with over 100,000 inhabitants, in uppercase. New Zealand settlement with between 10,000 and

File	Entity	Description
	place/region/engnz place/region_uppercase/engnz place/terr_auth/engnz place/terr_auth_uppercase/engnz place/island/engnz place/island_uppercase/engnz	<ul> <li>100,000 inhabitants.</li> <li>New Zealand settlement with between 10,000 and 100,000 inhabitants, in uppercase.</li> <li>New Zealand region.</li> <li>New Zealand region in uppercase.</li> <li>New Zealand territorial authority.</li> <li>New Zealand territorial authority in uppercase.</li> <li>New Zealand island.</li> <li>New Zealand island in uppercase.</li> </ul>
place_engph.ecr	place/city1/engph place/city1_uppercase/engph place/city2/engph place/city2_uppercase/engph place/region/engph place/region_uppercase/engph place/province/engph place/province_uppercase/engph place/island/engph place/island_uppercase/engph	<ul> <li>Philippine settlement with over 100,000 inhabitants.</li> <li>Philippine settlement with over 100,000 inhabitants, i uppercase.</li> <li>Philippine settlement with between 10,000 and 100,000 inhabitants.</li> <li>Philippine settlement with between 10,000 and 100,000 inhabitants, in uppercase.</li> <li>Philippine region.</li> <li>Philippine region in uppercase.</li> <li>Philippine province.</li> <li>Philippine province in uppercase.</li> <li>Philippine island.</li> <li>Philippine island in uppercase.</li> </ul>
place_engpk.ecr	place/city1/engpk place/city1_uppercase/engpk	Pakistani settlement with over 100,000 inhabitants. Pakistani settlement with over 100,000 inhabitants, in

File	Entity	Description
	place/city2/engpk place/city2_uppercase/engpk	uppercase. Pakistani settlement with between 10,000 and
	place/province/engpk place/province_uppercase/engpk place/district/engpk place/district_uppercase/engpk	<ul> <li>100,000 inhabitants.</li> <li>Pakistani settlement with between 10,000 and 100,000 inhabitants, in uppercase.</li> <li>Pakistani province.</li> <li>Pakistani province in uppercase.</li> <li>Pakistani district.</li> <li>Pakistani district in uppercase.</li> </ul>
place_engqa.ecr	place/city1/engqa place/city1_uppercase/engqa place/city2/engqa place/city2_uppercase/engqa place/municipality/engqa place/municipality_uppercase/engqa	Qatari settlement with over 100,000 inhabitants. Qatari settlement with over 100,000 inhabitants, in uppercase. Qatari settlement with fewer than 100,000 inhabitants. Qatari settlement with fewer than 100,000 inhabitants, in uppercase. Qatari municipality. Qatari municipality in uppercase.
place_engru.ecr	place/city1/engru place/city1_uppercase/engru place/city2/engru place/city2_uppercase/engru place/republic/engru	Russian settlement with over 100,000 inhabitants.Russian settlement with over 100,000 inhabitants, in uppercase.Russian settlement with between 10,000 and 100,000 inhabitants.Russian settlement with between 10,000 and 100,000 inhabitants, in uppercase.

File	Entity	Description
	place/republic_uppercase/engru	Russian republic (type of region).
	place/oblast/engru	Russian republic (type of region), in uppercase.
	place/oblast_uppercase/engru	Russian oblast (type of region).
	place/krai/engru	Russian oblast (type of region), in uppercase.
	place/krai_uppercase/engru	Russian krai (type of region).
	place/okrug/engru	Russian krai (type of region), in uppercase.
	place/okrug_uppercase/engru	Russian okrug (type of region).
	place/federal_city/engru	Russian okrug (type of region), in uppercase.
	place/federal_city_uppercase/engru	Russian federal city (type of region).
	place/region/engru	Russian federal city (type of region), in uppercase.
	place/region_uppercase/engru	Russian region.
	place/island/engru	Russian region, in uppercase.
	place/island_uppercase/engru	Russian island.
		Russian island, in uppercase.
place_engsa.ecr	place/city1/engsa	Saudi Arabian settlement with over 100,000 inhabitants.
	place/city1_uppercase/engsa place/city2/engsa place/city2_uppercase/engsa place/province/engsa	Saudi Arabian settlement with over 100,000 inhabitants, in uppercase. Saudi Arabian settlement with fewer than 100,000 inhabitants.
	place/province_uppercase/engsa	Saudi Arabian settlement with fewer than 100,000 inhabitants, in uppercase.
		Saudi Arabian province.
		Saudi Arabian province in uppercase.

File	Entity	Description
place_ength.ecr	place/city1/ength	Thai settlement with over 100,000 inhabitants.
	place/city1_uppercase/ength place/city2/ength	Thai settlement with over 100,000 inhabitants, in uppercase.
	place/city2_uppercase/ength	Thai settlement with between 10,000 and 100,000 inhabitants.
	place/province/ength place/province_uppercase/ength	Thai settlement with between 10,000 and 100,000 inhabitants, in uppercase.
		Thai province.
		Thai province in uppercase.
place_engtw.ecr	place/city1/engtw	Taiwanese settlement with over 100,000 inhabitants
	place/city1_uppercase/engtw place/city2/engtw	Taiwanese settlement with over 100,000 inhabitants in uppercase.
	place/city2_uppercase/engtw	Taiwanese settlement with between 10,000 and 100,000 inhabitants.
	place/county/engtw	Taiwanese settlement with between 10,000 and 100,000 inhabitants, in uppercase.
	place/county_uppercase/engtw	Taiwanese county.
		Taiwanese county in uppercase.
place_engua.ecr	place/city1/engua	Ukrainian settlement with over 100,000 inhabitants.
	place/city1_uppercase/engua	Ukrainian settlement with over 100,000 inhabitants, uppercase.
	place/city2/engua place/city2_uppercase/engua	Ukrainian settlement with between 10,000 and 100,000 inhabitants.
	place/region/engua	Ukrainian settlement with between 10,000 and 100,000 inhabitants, in uppercase.
	place/region_uppercase/engua	

File	Entity	Description
		Ukrainian region.
		Ukrainian region in uppercase.
place_engus.ecr	place/possession/engus place/possession_uppercase/engus place/possession_abbrev/engus place/state/engus place/state_uppercase/engus place/state_abbrev/engus place/poss_state/engus place/poss_state_abbrev/engus place/statecapital/engus place/statecapital_uppercase/engus	<ul> <li>U.S. possessions in long form. For example, <i>American Samoa</i>.</li> <li>U.S. possessions in long form, in uppercase.</li> <li>U.S. possession abbreviations. For example, <i>GU</i>.</li> <li>U.S. states. For example, <i>New Hampshire</i>.</li> <li>U.S. states, in uppercase.</li> <li>U.S. states abbreviations. For example, <i>AL</i>.</li> <li>U.S. possessions and states.</li> <li>U.S. possession and state abbreviations.</li> <li>U.S. state capitals.</li> <li>U.S. state capitals, in uppercase.</li> </ul>
	place/city/AL/engus place/city_uppercase/AL/engus place/city/AK/engus place/city_uppercase/AK/engus place/city/AZ/engus place/city_uppercase/AZ/engus place/city_AR/engus place/city_uppercase/AR/engus place/city/CA/engus place/city_uppercase/CA/engus	Settlements in each U.S. state, in normal or uppercase.

File	Entity	Description
	place/city/CO/engus	
	place/city_uppercase/CO/engus	
	place/city/CT/engus	
	place/city_uppercase/CT/engus	
	place/city/DE/engus	
	place/city_uppercase/DE/engus	
	place/city/FL/engus	
	place/city_uppercase/FL/engus	
	place/city/GA/engus	
	place/city_uppercase/GA/engus	
	place/city/HI/engus	
	place/city_uppercase/HI/engus	
	place/city/ID/engus	
	place/city_uppercase/ID/engus	
	place/city/IL/engus	
	place/city_uppercase/IL/engus	
	place/city/IN/engus	
	place/city_uppercase/IN/engus	
	place/city/IA/engus	
	place/city_uppercase/IA/engus	
	place/city/KS/engus	
	place/city_uppercase/KS/engus	
	place/city/KY/engus	

File	Entity	Description
	place/city_uppercase/KY/engus	
	place/city/LA/engus	
	place/city_uppercase/LA/engus	
	place/city/ME/engus	
	place/city_uppercase/ME/engus	
	place/city/MD/engus	
	place/city_uppercase/MD/engus	
	place/city/MA/engus	
	place/city_uppercase/MA/engus	
	place/city/MI/engus	
	place/city_uppercase/MI/engus	
	place/city/MN/engus	
	place/city_uppercase/MN/engus	
	place/city/MS/engus	
	place/city_uppercase/MS/engus	
	place/city/MO/engus	
	place/city_uppercase/MO/engus	
	place/city/MT/engus	
	place/city_uppercase/MT/engus	
	place/city/NE/engus	
	place/city_uppercase/NE/engus	
	place/city/NV/engus	
	place/city_uppercase/NV/engus	

File	Entity	Description
	place/city/NH/engus	
	place/city_uppercase/NH/engus	
	place/city/NJ/engus	
	place/city_uppercase/NJ/engus	
	place/city/NM/engus	
	place/city_uppercase/NM/engus	
	place/city/NY/engus	
	place/city_uppercase/NY/engus	
	place/city/NC/engus	
	place/city_uppercase/NC/engus	
	place/city/ND/engus	
	place/city_uppercase/ND/engus	
	place/city/OH/engus	
	place/city_uppercase/OH/engus	
	place/city/OK/engus	
	place/city_uppercase/OK/engus	
	place/city/OR/engus	
	place/city_uppercase/OR/engus	
	place/city/PA/engus	
	place/city_uppercase/PA/engus	
	place/city/RI/engus	
	place/city_uppercase/RI/engus	
	place/city/SC/engus	

File	Entity	Description
	place/city_uppercase/SC/engus	
	place/city/SD/engus	
	place/city_uppercase/SD/engus	
	place/city/TN/engus	
	place/city_uppercase/TN/engus	
	place/city/TX/engus	
	place/city_uppercase/TX/engus	
	place/city/UT/engus	
	place/city_uppercase/UT/engus	
	place/city/VA/engus	
	place/city_uppercase/VA/engus	
	place/city/VT/engus	
	place/city_uppercase/VT/engus	
	place/city/WA/engus	
	place/city_uppercase/WA/engus	
	place/city/WI/engus	
	place/city_uppercase/WI/engus	
	place/city/WV/engus	
	place/city_uppercase/WV/engus	
	place/city/WY/engus	
	place/city_uppercase/WY/engus	
	place/city1/engus	
	place/city1_uppercase/engus	U.S. city with over 100,000 inhabitants.

File	Entity	Description
	place/city2/engus	U.S. city with over 100,000 inhabitants, in uppercas
	place/city2_uppercase/engus	U.S. city with over 10,000 inhabitants.
		U.S. city with over 10,000 inhabitants, in uppercase
	place/county/AL/engus	County in Alabama.
	place/county/AK/engus	County in Alaska.
	place/county/AZ/engus	County in Arizona.
	place/county/AR/engus	County in Arkansas.
	place/county/CA/engus	County in California.
	place/county/CO/engus	County in Colorado.
	place/county/CT/engus	County in Connecticut.
	place/county/DE/engus	County in Delaware.
	place/county/FL/engus	County in Florida.
	place/county/GA/engus	County in Georgia.
	place/county/HI/engus	County in Hawaii.
	place/county/ID/engus	County in Idaho.
	place/county/IL/engus	County in Illinois.
	place/county/IN/engus	County in Indiana.
	place/county/IA/engus	County in Iowa.
	place/county/KS/engus	County in Kansas.
	place/county/KY/engus	County in Kentucky.
	place/county/LA/engus	County in Louisiana.
	place/county/ME/engus	County in Maine.

File	Entity	Description
	place/county/MD/engus	County in Maryland.
	place/county/MA/engus	County in Massachusetts.
	place/county/MI/engus	County in Michigan.
	place/county/MN/engus	County in Minnesota.
	place/county/MS/engus	County in Mississippi.
	place/county/MO/engus	County in Missouri.
	place/county/MT/engus	County in Montana.
	place/county/NE/engus	County in Nebraska.
	place/county/NV/engus	County in Nevada.
	place/county/NH/engus	County in New Hampshire.
	place/county/NJ/engus	County in New Jersey.
	place/county/NM/engus	County in New Mexico.
	place/county/NY/engus	County in New York.
	place/county/NC/engus	County in North Carolina.
	place/county/ND/engus	County in North Dakota.
	place/county/OH/engus	County in Ohio.
	place/county/OK/engus	County in Oklahoma.
	place/county/OR/engus	County in Oregon.
	place/county/PA/engus	County in Pennsylvania.
	place/county/RI/engus	County in Rhode Island.
	place/county/SC/engus	County in South Carolina.
	place/county/SD/engus	County in South Dakota.
	place/county/TN/engus	County in Tennessee.

File	Entity	Description
	place/county/TX/engus	County in Texas.
	place/county/UT/engus	County in Utah.
	place/county/VT/engus	County in Vermont.
	place/county/VA/engus	County in Virginia.
	place/county/WA/engus	County in Washington.
	place/county/WV/engus	County in West Virginia.
	place/county/WI/engus	County in Wisconsin.
	place/county/WY/engus	County in Wyoming.
	place/county_uppercase/AL/engus	County in Alabama in uppercase.
	place/county_uppercase/AK/engus	County in Alaska in uppercase.
	place/county_uppercase/AZ/engus	County in Arizona in uppercase.
	place/county_uppercase/AR/engus	County in Arkansas in uppercase.
	place/county_uppercase/CA/engus	County in California in uppercase.
	place/county_uppercase/CO/engus	County in Colorado in uppercase.
	place/county_uppercase/CT/engus	County in Connecticut in uppercase.
	place/county_uppercase/DE/engus	County in Delaware in uppercase.
	place/county_uppercase/FL/engus	County in Florida in uppercase.
	place/county_uppercase/GA/engus	County in Georgia in uppercase.
	place/county_uppercase/HI/engus	County in Hawaii in uppercase.
	place/county_uppercase/ID/engus	County in Idaho in uppercase.
	place/county_uppercase/IL/engus	County in Illinois in uppercase.
	place/county_uppercase/IN/engus	County in Indiana in uppercase.
	place/county_uppercase/IA/engus	County in Iowa in uppercase.

File	Entity	Description
	place/county_uppercase/KS/engus	County in Kansas in uppercase.
	place/county_uppercase/KY/engus	County in Kentucky in uppercase.
	place/county_uppercase/LA/engus	County in Louisiana in uppercase.
	place/county_uppercase/ME/engus	County in Maine in uppercase.
	place/county_uppercase/MD/engus	County in Maryland in uppercase.
	place/county_uppercase/MA/engus	County in Massachusetts in uppercase.
	place/county_uppercase/MI/engus	County in Michigan in uppercase.
	place/county_uppercase/MN/engus	County in Minnesota in uppercase.
	place/county_uppercase/MS/engus	County in Mississippi in uppercase.
	place/county_uppercase/MO/engus	County in Missouri in uppercase.
	place/county_uppercase/MT/engus	County in Montana in uppercase.
	place/county_uppercase/NE/engus	County in Nebraska in uppercase.
	place/county_uppercase/NV/engus	County in Nevada in uppercase.
	place/county_uppercase/NH/engus	County in New Hampshire in uppercase.
	place/county_uppercase/NJ/engus	County in New Jersey in uppercase.
	place/county_uppercase/NM/engus	County in New Mexico in uppercase.
	place/county_uppercase/NY/engus	County in New York in uppercase.
	place/county_uppercase/NC/engus	County in North Carolina in uppercase.
	place/county_uppercase/ND/engus	County in North Dakota in uppercase.
	place/county_uppercase/OH/engus	County in Ohio in uppercase.
	place/county_uppercase/OK/engus	County in Oklahoma in uppercase.
	place/county_uppercase/OR/engus	County in Oregon in uppercase.
	place/county_uppercase/PA/engus	County in Pennsylvania in uppercase.

File	Entity	Description
	place/county_uppercase/RI/engus	County in Rhode Island in uppercase.
	place/county_uppercase/SC/engus	County in South Carolina in uppercase.
	place/county_uppercase/SD/engus	County in South Dakota in uppercase.
	place/county_uppercase/TN/engus	County in Tennessee in uppercase.
	place/county_uppercase/TX/engus	County in Texas in uppercase.
	place/county_uppercase/UT/engus	County in Utah in uppercase.
	place/county_uppercase/VT/engus	County in Vermont in uppercase.
	place/county_uppercase/VA/engus	County in Virginia in uppercase.
	place/county_uppercase/WA/engus	County in Washington in uppercase.
	place/county_uppercase/WV/engus	County in West Virginia in uppercase.
	place/county_uppercase/WI/engus	County in Wisconsin in uppercase.
	place/county_uppercase/WY/engus	County in Wyoming in uppercase.
	place/county/engus	Any U.S. county.
	place/county_uppercase/engus	Any U.S. county in uppercase.
place_engvn.ecr	place/city1/engvn	Vietnamese settlement with over 100,000 inhabitant
	place/city1_uppercase/engvn	Vietnamese settlement with over 100,000 inhabitant
	place/city2/engvn	in uppercase.
	place/city2_uppercase/engvn	Vietnamese settlement with between 10,000 and 100,000 inhabitants.
	place/province/engvn	Vietnamese settlement with between 10,000 and 100,000 inhabitants, in uppercase.
	place/province_uppercase/engvn	Vietnamese province.
	place/district/engvn	Vietnamese province in uppercase.
	place/district_uppercase/engvn	

File	Entity	Description
		Vietnamese district.
		Vietnamese district in uppercase.
place_engza.ecr	place/city1/engza place/city1_uppercase/engza place/city2/engza place/city2_uppercase/engza place/province/engza place/province_uppercase/engza place/district/engza place/district_uppercase/engza place/island/engza place/island_uppercase/engza	<ul> <li>South African settlement with over 100,000 inhabitants.</li> <li>South African settlement with over 100,000 inhabitants, in uppercase.</li> <li>South African settlement with between 10,000 and 100,000 inhabitants.</li> <li>South African settlement with between 10,000 and 100,000 inhabitants, in uppercase.</li> <li>South African province.</li> <li>South African province in uppercase.</li> <li>South African district.</li> <li>South African district in uppercase.</li> <li>South African island.</li> <li>South African island in uppercase.</li> </ul>
place_estee.ecr	place/city1/estee place/city1_uppercase/estee place/city2/estee place/city2_uppercase/estee place/county/estee place/county_uppercase/estee	Estonian settlement with over 100,000 inhabitants. Estonian settlement with over 100,000 inhabitants, in uppercase. Estonian settlement with between 10,000 and 100,000 inhabitants. Estonian settlement with between 10,000 and 100,000 inhabitants, in uppercase. Estonian county. Estonian county in uppercase.

File	Entity	Description
place_finfi.ecr	place/city1/finfi	Finnish settlement with over 100,000 inhabitants.
	place/city1_uppercase/finfi place/city2/finfi	Finnish settlement with over 100,000 inhabitants, in uppercase.
	place/city2_uppercase/finfi	Finnish settlement with between 10,000 and 100,000 inhabitants.
	place/region/finfi place/region_uppercase/finfi	Finnish settlement with between 10,000 and 100,000 inhabitants, in uppercase.
	place/island/finfi	Finnish region.
	place/island_uppercase/finfi	Finnish region in uppercase.
		Finnish island.
		Finnish island in uppercase.
place_frefr.ecr	place/city1/frefr	French settlement with over 100,000 inhabitants.
	place/city1_uppercase/frefr	French settlement with over 100,000 inhabitants, in
	place/region_metro/frefr	uppercase.
	place/region_metro_uppercase/frefr	French metropolitan regions.
	place/department_metro/Alsace/frefr	French metropolitan regions in uppercase.
	place/department_metro_uppercase/Alsace/frefr	Departments of each French metropolitan region, in normal or uppercase.
	place/department_metro/Aquitaine/frefr	
	place/department_metro_uppercase/Aquitaine/frefr	
	place/department_metro/Auvergne/frefr	
	place/department_metro_uppercase/Auvergne/frefr	
	place/department_metro/BasseNormandie/frefr	
	place/department_metro_ uppercase/BasseNormandie/frefr	

File	Entity	Description
	place/department_metro/Bourgogne/frefr	
	place/department_metro_uppercase/Bourgogne/frefr	
	place/department_metro/Brittany/frefr	
	place/department_metro_uppercase/Brittany/frefr	
	place/department_metro/Centre/frefr	
	place/department_metro_uppercase/Centre/frefr	
	place/department_metro/ChampagneArdenne/frefr	
	place/department_metro_ uppercase/ChampagneArdenne/frefr	
	place/department_metro/Corsica/frefr	
	place/department_metro_uppercase/Corsica/frefr	
	place/department_metro/FrancheComte/frefr	
	place/department_metro_ uppercase/FrancheComte/frefr	
	place/department_metro/HauteNormandie/frefr	
	place/department_metro_ uppercase/HauteNormandie/frefr	
	place/department_metro/IleDeFrance/frefr	
	place/department_metro_ uppercase/IleDeFrance/frefr	
	place/department_metro/LanguedocRoussillon/frefr	
	place/department_metro_ uppercase/LanguedocRoussillon/frefr	
	place/department_metro/Limousin/frefr	

File	Entity	Description
	place/department_metro_uppercase/Limousin/frefr	
	place/department_metro/Lorraine/frefr	
	place/department_metro_uppercase/Lorraine/frefr	
	place/department_metro/MidiPyrenees/frefr	
	place/department_metro_ uppercase/MidiPyrenees/frefr	
	place/department_metro/NordPasDeCalais/frefr	
	place/department_metro_ uppercase/NordPasDeCalais/frefr	
	place/department_metro/PaysDeLaLoire/frefr	
	place/department_metro_ uppercase/PaysDeLaLoire/frefr	
	place/department_metro/Picardie/frefr	
	place/department_metro_uppercase/Picardie/frefr	
	place/department_metro/PoitouCharentes/frefr	
	place/department_metro_ uppercase/PoitouCharentes/frefr	
	place/department_ metro/ProvenceAlpesCoteDAzur/frefr	
	place/department_metro_ uppercase/ProvenceAlpesCoteDAzur/frefr	
	place/department_metro/RhoneAlpes/frefr	
	place/department_metro_ uppercase/RhoneAlpes/frefr	
	place/department_metro/frefr	

File	Entity	Description
	place/department_metro_uppercase/frefr	French metropolitan departments.
	place/departmentcode_metro/frefr	French metropolitan departments in uppercase.
	place/departmentcode_overseas/frefr	French metropolitan department INSEE codes.
	place/communecode_metro/frefr	French overseas department INSEE codes.
	place/communecode_overseas/frefr	French metropolitan commune INSEE codes.
		French overseas commune INSEE codes.
	place/city/alsace/Bas_Rhin/frefr	Settlements in each French department, in normal or
	place/city_uppercase/alsace/Bas_Rhin/frefr	uppercase.
	place/city/alsace/Haut_Rhin/frefr	
	place/city_uppercase/alsace/Haut_Rhin/frefr	
	place/city/aquitaine/Dordogne/frefr	
	place/city_uppercase/aquitaine/Dordogne/frefr	
	place/city/aquitaine/Gironde/frefr	
	place/city_uppercase/aquitaine/Gironde/frefr	
	place/city/aquitaine/Landes/frefr	
	place/city_uppercase/aquitaine/Landes/frefr	
	place/city/aquitaine/Lot_et_Garonne/frefr	
	place/city_uppercase/aquitaine/Lot_et_ Garonne/frefr	
	place/city/aquitaine/Pyrenees_Atlantiques/frefr	
	place/city_uppercase/aquitaine/Pyrenees_ Atlantiques/frefr	
	place/city/auvergne/Allier/frefr	

File	Entity	Description
	place/city_uppercase/auvergne/Allier/frefr	
	place/city/auvergne/Cantal/frefr	
	place/city_uppercase/auvergne/Cantal/frefr	
	place/city/auvergne/Haute_Loire/frefr	
	place/city_uppercase/auvergne/Haute_Loire/frefr	
	place/city/auvergne/Puy_de_Dome/frefr	
	place/city_uppercase/auvergne/Puy_de_Dome/frefr	
	place/city/basseNormandie/Calvados/frefr	
	place/city_ uppercase/basseNormandie/Calvados/frefr	
	place/city/basseNormandie/Manche/frefr	
	place/city_ uppercase/basseNormandie/Manche/frefr	
	place/city/basseNormandie/Orne/frefr	
	place/city_uppercase/basseNormandie/Orne/frefr	
	place/city/bourgogne/Cote_dOr/frefr	
	place/city_uppercase/bourgogne/Cote_dOr/frefr	
	place/city/bourgogne/Nievre/frefr	
	place/city_uppercase/bourgogne/Nievre/frefr	
	place/city/bourgogne/Saone_et_Loire/frefr	
	place/city_uppercase/bourgogne/Saone_et_ Loire/frefr	
	place/city/bourgogne/Yonne/frefr	
	place/city_uppercase/bourgogne/Yonne/frefr	

File	Entity	Description
	place/city/brittany/Cotes_dArmor/frefr	
	place/city_uppercase/brittany/Cotes_dArmor/frefr	
	place/city/brittany/Finistere/frefr	
	place/city_uppercase/brittany/Finistere/frefr	
	place/city/brittany/Ille_et_Vilaine/frefr	
	place/city_uppercase/brittany/Ille_et_Vilaine/frefr	
	place/city/brittany/Morbihan/frefr	
	place/city_uppercase/brittany/Morbihan/frefr	
	place/city/centre/Cher/frefr	
	place/city_uppercase/centre/Cher/frefr	
	place/city/centre/Eure_et_Loir/frefr	
	place/city_uppercase/centre/Eure_et_Loir/frefr	
	place/city/centre/Indre/frefr	
	place/city_uppercase/centre/Indre/frefr	
	place/city/centre/Indre_et_Loire/frefr	
	place/city_uppercase/centre/Indre_et_Loire/frefr	
	place/city/centre/Loir_et_Cher/frefr	
	place/city_uppercase/centre/Loir_et_Cher/frefr	
	place/city/centre/Loiret/frefr	
	place/city_uppercase/centre/Loiret/frefr	
	place/city/champagneArdenne/Ardennes/frefr	
	place/city_ uppercase/champagneArdenne/Ardennes/frefr	

File	Entity	Description
	place/city/champagneArdenne/Aube/frefr	
	place/city_ uppercase/champagneArdenne/Aube/frefr	
	place/city/champagneArdenne/Marne/frefr	
	place/city_ uppercase/champagneArdenne/Marne/frefr	
	place/city/champagneArdenne/Haute_Marne/frefr	
	place/city_uppercase/champagneArdenne/Haute_ Marne/frefr	
	place/city/corsica/Corse_du_Sud/frefr	
	place/city_uppercase/corsica/Corse_du_Sud/frefr	
	place/city/corsica/Haute_Corse/frefr	
	place/city_uppercase/corsica/Haute_Corse/frefr	
	place/city/francheComte/Doubs/frefr	
	place/city_uppercase/francheComte/Doubs/frefr	
	place/city/francheComte/Jura/frefr	
	place/city_uppercase/francheComte/Jura/frefr	
	place/city/francheComte/Haute_Saone/frefr	
	place/city_uppercase/francheComte/Haute_ Saone/frefr	
	place/city/francheComte/Territoire_de_Belfort/frefr	
	place/city_uppercase/francheComte/Territoire_de_ Belfort/frefr	
	place/city/hauteNormandie/Eure/frefr	

File	Entity	Description
	place/city_uppercase/hauteNormandie/Eure/frefr	
	place/city/hauteNormandie/Seine_Maritime/frefr	
	place/city_uppercase/hauteNormandie/Seine_ Maritime/frefr	
	place/city/ileDeFrance/Seine_et_Marne/frefr	
	place/city_uppercase/ileDeFrance/Seine_et_ Marne/frefr	
	place/city/ileDeFrance/Yvelines/frefr	
	place/city_uppercase/ileDeFrance/Yvelines/frefr	
	place/city/ileDeFrance/Essonne/frefr	
	place/city_uppercase/ileDeFrance/Essonne/frefr	
	place/city/ileDeFrance/Hauts_de_Seine/frefr	
	place/city_uppercase/ileDeFrance/Hauts_de_ Seine/frefr	
	place/city/ileDeFrance/Seine_Saint_Denis/frefr	
	place/city_uppercase/ileDeFrance/Seine_Saint_ Denis/frefr	
	place/city/ileDeFrance/Val_de_Marne/frefr	
	place/city_uppercase/ileDeFrance/Val_de_ Marne/frefr	
	place/city/ileDeFrance/Val_dOise/frefr	
	place/city_uppercase/ileDeFrance/Val_dOise/frefr	
	place/city/ileDeFrance/Paris/frefr	
	place/city_uppercase/ileDeFrance/Paris/frefr	

File	Entity	Description
	place/city/languedocRoussillon/Aude/frefr	
	place/city_ uppercase/languedocRoussillon/Aude/frefr	
	place/city/languedocRoussillon/Gard/frefr	
	place/city_ uppercase/languedocRoussillon/Gard/frefr	
	place/city/languedocRoussillon/Herault/frefr	
	place/city_ uppercase/languedocRoussillon/Herault/frefr	
	place/city/languedocRoussillon/Lozere/frefr	
	place/city_ uppercase/languedocRoussillon/Lozere/frefr	
	place/city/languedocRoussillon/Pyrenees_ Orientales/frefr	
	place/city_ uppercase/languedocRoussillon/Pyrenees_ Orientales/frefr	
	place/city/limousin/Correze/frefr	
	place/city_uppercase/limousin/Correze/frefr	
	place/city/limousin/Creuse/frefr	
	place/city_uppercase/limousin/Creuse/frefr	
	place/city/limousin/Haute_Vienne/frefr	
	place/city_uppercase/limousin/Haute_Vienne/frefr	
	place/city/lorraine/Meurthe_et_Moselle/frefr	
	place/city_uppercase/lorraine/Meurthe_et_	

File	Entity	Description
	Moselle/frefr	
	place/city/lorraine/Meuse/frefr	
	place/city_uppercase/lorraine/Meuse/frefr	
	place/city/lorraine/Moselle/frefr	
	place/city_uppercase/lorraine/Moselle/frefr	
	place/city/lorraine/Vosges/frefr	
	place/city_uppercase/lorraine/Vosges/frefr	
	place/city/midiPyrenees/Ariege/frefr	
	place/city_uppercase/midiPyrenees/Ariege/frefr	
	place/city/midiPyrenees/Aveyron/frefr	
	place/city_uppercase/midiPyrenees/Aveyron/frefr	
	place/city/midiPyrenees/Haute_Garonne/frefr	
	place/city_uppercase/midiPyrenees/Haute_ Garonne/frefr	
	place/city/midiPyrenees/Gers/frefr	
	place/city_uppercase/midiPyrenees/Gers/frefr	
	place/city/midiPyrenees/Lot/frefr	
	place/city_uppercase/midiPyrenees/Lot/frefr	
	place/city/midiPyrenees/Hautes_Pyrenees/frefr	
	place/city_uppercase/midiPyrenees/Hautes_ Pyrenees/frefr	
	place/city/midiPyrenees/Tarn/frefr	
	place/city_uppercase/midiPyrenees/Tarn/frefr	

File	Entity	Description
	place/city/midiPyrenees/Tarn_et_Garonne/frefr	
	place/city_uppercase/midiPyrenees/Tarn_et_ Garonne/frefr	
	place/city/nordPasDeCalais/Nord/frefr	
	place/city_uppercase/nordPasDeCalais/Nord/frefr	
	place/city/nordPasDeCalais/Pas_de_Calais/frefr	
	place/city_uppercase/nordPasDeCalais/Pas_de_ Calais/frefr	
	place/city/paysDeLaLoire/Loire_Atlantique/frefr	
	place/city_uppercase/paysDeLaLoire/Loire_ Atlantique/frefr	
	place/city/paysDeLaLoire/Maine_et_Loire/frefr	
	place/city_uppercase/paysDeLaLoire/Maine_et_ Loire/frefr	
	place/city/paysDeLaLoire/Mayenne/frefr	
	place/city_uppercase/paysDeLaLoire/Mayenne/frefr	
	place/city/paysDeLaLoire/Sarthe/frefr	
	place/city_uppercase/paysDeLaLoire/Sarthe/frefr	
	place/city/paysDeLaLoire/Vendee/frefr	
	place/city_uppercase/paysDeLaLoire/Vendee/frefr	
	place/city/picardie/Aisne/frefr	
	place/city_uppercase/picardie/Aisne/frefr	
	place/city/picardie/Oise/frefr	
	place/city_uppercase/picardie/Oise/frefr	

File	Entity	Description
	place/city/picardie/Somme/frefr	
	place/city_uppercase/picardie/Somme/frefr	
	place/city/poitouCharentes/Charente/frefr	
	place/city_ uppercase/poitouCharentes/Charente/frefr	
	place/city/poitouCharentes/Charente_Maritime/frefr	
	place/city_uppercase/poitouCharentes/Charente_ Maritime/frefr	
	place/city/poitouCharentes/Deux_Sevres/frefr	
	place/city_uppercase/poitouCharentes/Deux_ Sevres/frefr	
	place/city/poitouCharentes/Vienne/frefr	
	place/city_uppercase/poitouCharentes/Vienne/frefr	
	place/city/provenceAlpesCoteDAzur/Alpes_de_ Haute_Provence/frefr	
	place/city_ uppercase/provenceAlpesCoteDAzur/Alpes_de_ Haute_Provence/frefr	
	place/city/provenceAlpesCoteDAzur/Hautes_ Alpes/frefr	
	place/city_ uppercase/provenceAlpesCoteDAzur/Hautes_ Alpes/frefr	
	place/city/provenceAlpesCoteDAzur/Alpes_ Maritimes/frefr	
	place/city_	

File	Entity	Description
	uppercase/provenceAlpesCoteDAzur/Alpes_ Maritimes/frefr	
	place/city/provenceAlpesCoteDAzur/Bouches_du_ Rhone/frefr	
	place/city_ uppercase/provenceAlpesCoteDAzur/Bouches_du_ Rhone/frefr	
	place/city/provenceAlpesCoteDAzur/Var/frefr	
	place/city_ uppercase/provenceAlpesCoteDAzur/Var/frefr	
	place/city/provenceAlpesCoteDAzur/Vaucluse/frefr	
	place/city_ uppercase/provenceAlpesCoteDAzur/Vaucluse/frefr	
	place/city/rhoneAlpes/Ain/frefr	
	place/city_uppercase/rhoneAlpes/Ain/frefr	
	place/city/rhoneAlpes/Ardeche/frefr	
	place/city_uppercase/rhoneAlpes/Ardeche/frefr	
	place/city/rhoneAlpes/Drome/frefr	
	place/city_uppercase/rhoneAlpes/Drome/frefr	
	place/city/rhoneAlpes/Isere/frefr	
	place/city_uppercase/rhoneAlpes/Isere/frefr	
	place/city/rhoneAlpes/Loire/frefr	
	place/city_uppercase/rhoneAlpes/Loire/frefr	
	place/city/rhoneAlpes/Rhone/frefr	
	place/city_uppercase/rhoneAlpes/Rhone/frefr	

File	Entity	Description
	place/city/rhoneAlpes/Savoie/frefr	
	place/city_uppercase/rhoneAlpes/Savoie/frefr	
	place/city/rhoneAlpes/Haute_Savoie/frefr	
	place/city_uppercase/rhoneAlpes/Haute_ Savoie/frefr	
	place/city/frefr	French cities.
	place/city_uppercase/frefr	French cities in uppercase.
place_fregf.ecr	place/city2/fregf place/city2_uppercase/fregf	French Guianan settlement with over 10,000 inhabitants.
	place/canton/fregf	French Guianan settlement with over 10,000 inhabitants, in uppercase.
	place/canton_uppercase/fregf	French Guianan canton.
		French Guianan canton in uppercase.
place_geo_dut.ecr	place/country/dut	Country in Dutch.
	place/country_capital/dut	Country capital in Dutch.
place_geo_eng.ecr	place/region/eng	Regions. For example, Asia-Pacific.
	place/region_uppercase/eng	Regions in uppercase.
	place/continent/eng	Continents. For example, Africa.
	place/continent_uppercase/eng	Continents in uppercase.
	place/ocean/eng	Oceans. For example, Pacific.
	place/ocean_uppercase/eng	Oceans in uppercase.
	place/country/eng	Countries. For example, Australia.
	place/country_uppercase/eng	Countries in uppercase.

File	Entity	Description
	Entry         place/country_capital/eng         place/country_capital_uppercase/eng         place/direction/eng         place/direction_uppercase/eng         place/direction_abb/eng         place/direction_mod/eng         place/direction_mod_uppercase/eng         place/area/eng         place/area_uppercase/eng         place/street_type/eng         place/street_type_uppercase/eng	DescriptionCountry capitals. For example, Canberra.Country capitals in uppercase.Directions. For example, Southwest.Directions in uppercase.Direction abbreviations. For example, SW.Direction modifiers. For example, Southwestern, Central, Downtown.Direction modifiers in uppercase.Areas. For example, Cape, Canyon, Grassland, Peninsula.Areas in uppercase.Street types. For example, Ave, Street, Place.
place_geo_fre.ecr	place/street_type/fre place/street_type_lowercase/fre place/street_type_uppercase/fre place/house_type/fre place/house_type_uppercase/fre place/direction/fre place/direction_uppercase/fre place/direction_abb/fre	<ul> <li>Street types in uppercase.</li> <li>Street types in French. For example, <i>Chauss</i>, <i>Cloitre</i>.</li> <li>Street types in lowercase French. For example, <i>chauss</i>, <i>cloitre</i>.</li> <li>Street types in uppercase French. For example, <i>CHAUSS</i>, <i>CLOITRE</i>.</li> <li>House types in French. For example, <i>Residence</i>, <i>Batiment</i>.</li> <li>House types in uppercase French.</li> <li>Directions in French. For example, <i>Sudouest</i>.</li> <li>Directions in uppercase French.</li> <li>Directions in uppercase French.</li> </ul>

File	Entity	Description
place_gerat.ecr	place/city1/gerat	Austrian settlement with over 100,000 inhabitants.
	place/city1_uppercase/gerat place/city2/gerat place/city2_uppercase/gerat	Austrian settlement with over 100,000 inhabitants, in uppercase. Austrian settlement with between 10,000 and 100,000
	place/state/gerat place/state_uppercase/gerat	inhabitants. Austrian settlement with between 10,000 and 100,000 inhabitants, in uppercase. Austrian state. Austrian state in uppercase.
place_gerde.ecr	place/state/gerde	German states.
	place/state_uppercase/gerde	German states in uppercase.
	place/state_abbrev/gerde	German state abbreviations.
	place/city/state_capital/gerde	German state capitals.
	place/city_uppercase/state_capital/gerde	German state capitals in uppercase.
	place/city/bw/gerde place/city_uppercase/bw/gerde place/city/by/gerde place/city_uppercase/by/gerde place/city/be/gerde place/city_uppercase/be/gerde place/city/bb/gerde place/city_uppercase/bb/gerde place/city/hb/gerde	Settlements in each German state, in normal or uppercase.

File	Entity	Description
	place/city_uppercase/hb/gerde	
	place/city/hh/gerde	
	place/city_uppercase/hh/gerde	
	place/city/he/gerde	
	place/city_uppercase/he/gerde	
	place/city/mv/gerde	
	place/city_uppercase/mv/gerde	
	place/city/ni/gerde	
	place/city_uppercase/ni/gerde	
	place/city/nw/gerde	
	place/city_uppercase/nw/gerde	
	place/city/rp/gerde	
	place/city_uppercase/rp/gerde	
	place/city/sl/gerde	
	place/city_uppercase/sl/gerde	
	place/city/sn/gerde	
	place/city_uppercase/sn/gerde	
	place/city/st/gerde	
	place/city_uppercase/st/gerde	
	place/city/sh/gerde	
	place/city_uppercase/sh/gerde	
	place/city/th/gerde	
	place/city_uppercase/th/gerde	

File	Entity	Description
	place/city1/gerde place/city1_uppercase/gerde place/city/gerde place/city_uppercase/gerde	German settlement with more than 100,000 inhabitants. German settlement with more than 100,000 inhabitants, in uppercase. German cities. German cities in uppercase.
place_hrvhr.ecr	place/city1/hrvhr place/city1_uppercase/hrvhr place/city2/hrvhr place/city2_uppercase/hrvhr place/county/hrvhr place/county_uppercase/hrvhr	<ul> <li>Croatian settlement with over 100,000 inhabitants.</li> <li>Croatian settlement with over 100,000 inhabitants, in uppercase.</li> <li>Croatian settlement with between 10,000 and 100,00 inhabitants.</li> <li>Croatian settlement with between 10,000 and 100,00 inhabitants, in uppercase.</li> <li>Croatian county.</li> <li>Croatian county in uppercase.</li> </ul>
place_hunhu.ecr	place/city1/hunhu place/city1_uppercase/hunhu place/city2/hunhu place/city2_uppercase/hunhu place/county/hunhu place/county_uppercase/hunhu	<ul> <li>Hungarian settlement with over 100,000 inhabitants.</li> <li>Hungarian settlement with over 100,000 inhabitants, in uppercase.</li> <li>Hungarian settlement with between 10,000 and 100,000 inhabitants.</li> <li>Hungarian settlement with between 10,000 and 100,000 inhabitants, in uppercase.</li> <li>Hungarian county.</li> <li>Hungarian county in uppercase.</li> </ul>
place_itait.ecr	place/city1/itait	Italian settlement with over 100,000 inhabitants.

File	Entity	Description
	place/city1_uppercase/itait place/city2/itait	Italian settlement with over 100,000 inhabitants, in uppercase.
	place/city2_uppercase/itait	Italian settlement with between 10,000 and 100,000 inhabitants.
	place/region_abbreviation/itait place/region/itait	<ul><li>Italian settlement with between 10,000 and 100,000 inhabitants, in uppercase.</li><li>2-letter abbreviation for an Italian region. For example</li></ul>
	place/region_uppercase/itait place/municipality/itait	RM (includes SCV and RSM). Italian region.
	place/municipality_uppercase/itait place/island/itait place/island_uppercase/itait place/locality/itait place/locality_uppercase/itait	Italian region in uppercase. Italian municipality. Italian municipality in uppercase. Italian island. Italian island in uppercase. Italian place.
place_jpnjp.ecr	place/prefecture/jpnjp	Italian place in uppercase. Japanese prefectures.
	place/region/jpnjp place/city/aichi/jpnjp place/city/akita/jpnjp place/city/aomori/jpnjp	Japanese regions. Settlements in each Japanese prefecture.
	place/city/chiba/jpnjp place/city/ehime/jpnjp place/city/fukui/jpnjp	

File	Entity	Description
	place/city/fukuoka/jpnjp	
	place/city/fukushima/jpnjp	
	place/city/gifu/jpnjp	
	place/city/gunma/jpnjp	
	place/city/hiroshima/jpnjp	
	place/city/hokkaido/jpnjp	
	place/city/hyogo/jpnjp	
	place/city/ibaraki/jpnjp	
	place/city/ishikawa/jpnjp	
	place/city/iwate/jpnjp	
	place/city/kagawa/jpnjp	
	place/city/kagoshima/jpnjp	
	place/city/kanagawa/jpnjp	
	place/city/kochi/jpnjp	
	place/city/kumamoto/jpnjp	
	place/city/kyoto/jpnjp	
	place/city/mie/jpnjp	
	place/city/miyagi/jpnjp	
	place/city/miyazaki/jpnjp	
	place/city/nagano/jpnjp	
	place/city/nagasaki/jpnjp	
	place/city/nara/jpnjp	
	place/city/niigata/jpnjp	

File	Entity	Description
	place/city/oita/jpnjp	
	place/city/okayama/jpnjp	
	place/city/okinawa/jpnjp	
	place/city/osaka/jpnjp	
	place/city/saga/jpnjp	
	place/city/saitama/jpnjp	
	place/city/shiga/jpnjp	
	place/city/shimane/jpnjp	
	place/city/shizuoka/jpnjp	
	place/city/tochigi/jpnjp	
	place/city/tokushima/jpnjp	
	place/city/tokyo/jpnjp	
	place/city/tottori/jpnjp	
	place/city/toyama/jpnjp	
	place/city/wakayama/jpnjp	
	place/city/yamagata/jpnjp	
	place/city/yamaguchi/jpnjp	
	place/city/yamanashi/jpnjp	
	place/city/jpnjp	Japanese settlements.
	place/misc/jpnjp	Japanese places.
place_kokr.ecr	place/province/korkr	Province of South Korea, in Korean language.
	place/province_DPRK/korkr	Province of North Korea (DPRK) as claimed by South

File	Entity	Description
	place/district/korkr place/city1/korkr place/city_DPRK/korkr place/city2/korkr	<ul> <li>Korea (Republic of Korea), in Korean language.</li> <li>District of South Korea, in Korean language.</li> <li>Settlement in South Korea with over 100,000 inhabitants, in Korean language.</li> <li>Settlement in North Korea (DPRK) as claimed by South Korea (Republic of Korea), in Korean language</li> <li>Settlement in South Korea with between 10,000 and 100,000 inhabitants, in Korean language.</li> </ul>
place_lat_long.ecr	place/lat_long place/utm	Geographical co-ordinate in any format (minimum precision is 1/10 degree or one minute of a degree). Supports the components NS, EW, LAT_DEGREES LAT_DECIMAL, LAT_MINUTES, LAT_SECONDS LONG_DEGREES, LONG_DECIMAL, LONG_ MINUTES, and LONG_SECONDS You can use the lat_long.lua script to process this entity. Geographical co-ordinate written using the Universa Transverse Mercator convention. Supports no components.
place_lavlv.ecr	place/city1/lavlv place/city1_uppercase/lavlv place/city2/lavlv place/city2_uppercase/lavlv place/municipality/lavlv place/municipality_uppercase/lavlv	Latvian settlement with over 100,000 inhabitants. Latvian settlement with over 100,000 inhabitants, in uppercase. Latvian settlement with between 10,000 and 100,000 inhabitants. Latvian settlement with between 10,000 and 100,000 inhabitants, in uppercase.

File	Entity	Description
		Latvian municipality.
		Latvian municipality in uppercase.
place_litlt.ecr	place/city1/litlt place/city1_uppercase/litlt place/city2/litlt place/city2_uppercase/litlt place/county/litlt place/county_uppercase/litlt	Lithuanian settlement with over 100,000 inhabitants. Lithuanian settlement with over 100,000 inhabitants, in uppercase. Lithuanian settlement with between 10,000 and 100,000 inhabitants. Lithuanian settlement with between 10,000 and 100,000 inhabitants, in uppercase. Lithuanian county.
place_mil_engus.ecr	place/mil/engus place/mil_uppercase/engus	Lithuanian county in uppercase. U.S. military places. U.S. military places in uppercase.
place_mulbe.ecr	place/city1/mulbe place/city1_uppercase/mulbe place/city2/mulbe place/city2_uppercase/mulbe place/province/mulbe place/province_uppercase/mulbe place/region/mulbe place/region_uppercase/mulbe	<ul> <li>Belgian settlement with over 100,000 inhabitants.</li> <li>Belgian settlement with over 100,000 inhabitants, in uppercase.</li> <li>Belgian settlement with between 10,000 and 100,000 inhabitants.</li> <li>Belgian settlement with between 10,000 and 100,000 inhabitants, in uppercase.</li> <li>Belgian province.</li> <li>Belgian province in uppercase.</li> <li>Belgian region.</li> <li>Belgian region in uppercase.</li> </ul>

File	Entity	Description
place_mulch.ecr	place/city1/mulch	Swiss settlement with over 100,000 inhabitants.
	place/city1_uppercase/mulch place/city2/mulch	Swiss settlement with over 100,000 inhabitants, in uppercase.
	place/city2_uppercase/mulch	Swiss settlement with between 10,000 and 100,000 inhabitants.
	place/canton/mulch place/canton_uppercase/mulch	Swiss settlement with between 10,000 and 100,000 inhabitants, in uppercase.
	place/canton_abbr/mulch	Swiss canton.
		Swiss canton in uppercase.
		Two-letter abbreviation for a Swiss canton (always uppercase).
place_mullu.ecr	place/city2/mullu	Luxembourgish city.
	place/city2_uppercase/mullu	Luxembourgish city in uppercase.
	place/district/mullu	Luxembourgish district.
	place/district_uppercase/mullu	Luxembourgish district in uppercase.
	place/canton/mullu	Luxembourgish canton.
	place/canton_uppercase/mullu	Luxembourgish canton in uppercase.
place_norno.ecr	place/city1/norno	Norwegian settlement with over 100,000 inhabitants.
	place/city1_uppercase/norno place/city2/norno	Norwegian settlement with over 100,000 inhabitants, in uppercase.
	place/city2_uppercase/norno	Norwegian settlement with between 10,000 and 100,000 inhabitants.
	place/county/norno	Norwegian settlement with between 10,000 and 100,000 inhabitants, in uppercase.
	place/county_uppercase/norno	Norwegian county.

File	Entity	Description
	place/island/norno	Norwegian county in uppercase.
	place/island_uppercase/norno	Norwegian island.
		Norwegian island in uppercase.
place_polpl.ecr	place/city1/polpl	Polish settlement with over 100,000 inhabitants.
	place/city1_uppercase/polpl place/city2/polpl	Polish settlement with over 100,000 inhabitants, in uppercase.
	place/city2_uppercase/polpl	Polish settlement with between 10,000 and 100,000 inhabitants.
	place/province/polpl place/province_uppercase/polpl	Polish settlement with between 10,000 and 100,000 inhabitants, in uppercase.
	place/county/polpl	Polish province.
	place/county_uppercase/polpl	Polish province in uppercase.
	place/province/polpl	Polish county.
	place/province_uppercase/polpl	Polish county in uppercase.
	place/county/polpl	Polish province (in English).
	place/county_uppercase/polpl	Polish province in uppercase (in English).
		Polish county (in English).
		Polish county in uppercase (in English).
place_porbr.ecr	place/city1/porbr	Brazilian settlement with over 100,000 inhabitants.
	place/city1_uppercase/porbr place/city2/porbr	Brazilian settlement with over 100,000 inhabitants, uppercase.
	place/city2_uppercase/porbr	Brazilian settlement with between 10,000 and 100,000 inhabitants.
	place/state/porbr	Brazilian settlement with between 10,000 and

File	Entity	Description
	place/state_uppercase/porbr place/island/porbr place/island_uppercase/porbr	<ul> <li>100,000 inhabitants, in uppercase.</li> <li>Brazilian state.</li> <li>Brazilian state in uppercase.</li> <li>Brazilian island.</li> <li>Brazilian island in uppercase.</li> </ul>
place_porpt.ecr	place/city1/porpt place/city1_uppercase/porpt place/city2/porpt place/city2_uppercase/porpt place/district/porpt place/district_uppercase/porpt place/island/porpt place/island_uppercase/porpt	<ul> <li>Portuguese settlement with over 100,000 inhabitants.</li> <li>Portuguese settlement with over 100,000 inhabitants, in uppercase.</li> <li>Portuguese settlement with between 10,000 and 100,000 inhabitants.</li> <li>Portuguese settlement with between 10,000 and 100,000 inhabitants, in uppercase.</li> <li>Portuguese district.</li> <li>Portuguese district in uppercase.</li> <li>Portuguese island.</li> <li>Portuguese island in uppercase.</li> </ul>
place_rummd.ecr	place/city1/rummd place/city1_uppercase/rummd place/city2/rummd place/city2_uppercase/rummd place/district/rummd place/district_uppercase/rummd	<ul> <li>Moldovan settlement with over 100,000 inhabitants.</li> <li>Moldovan settlement with over 100,000 inhabitants, in uppercase.</li> <li>Moldovan settlement with between 10,000 and 100,000 inhabitants.</li> <li>Moldovan settlement with between 10,000 and 100,000 inhabitants, in uppercase.</li> <li>Moldovan district.</li> </ul>

File	Entity	Description
		Moldovan district in uppercase.
place_rumro.ecr	place/city1/rumro	Romanian settlement with over 100,000 inhabitants.
	place/city1_uppercase/rumro place/city2/rumro place/city2_uppercase/rumro place/county/rumro place/county_uppercase/rumro	Romanian settlement with over 100,000 inhabitants, in uppercase. Romanian settlement with between 10,000 and 100,000 inhabitants. Romanian settlement with between 10,000 and 100,000 inhabitants, in uppercase. Romanian county. Romanian county in uppercase.
place_slksk.ecr	place/city1/slksk place/city1_uppercase/slksk place/city2/slksk place/city2_uppercase/slksk place/region/slksk place/region_uppercase/slksk	<ul> <li>Slovakian settlement with over 100,000 inhabitants.</li> <li>Slovakian settlement with over 100,000 inhabitants, in uppercase.</li> <li>Slovakian settlement with between 10,000 and 100,000 inhabitants.</li> <li>Slovakian settlement with between 10,000 and 100,000 inhabitants, in uppercase.</li> <li>Slovakian region.</li> <li>Slovakian region in uppercase.</li> </ul>
place_slvsi.ecr	place/city1/slvsi place/city1_uppercase/slvsi place/city2/slvsi place/city2_uppercase/slvsi	Slovenian settlement with over 100,000 inhabitants. Slovenian settlement with over 100,000 inhabitants, in uppercase. Slovenian settlement with between 10,000 and 100,000 inhabitants. Slovenian settlement with between 10,000 and

File	Entity	Description
		100,000 inhabitants, in uppercase.
place_spaar.ecr	place/city1/spaar	Argentinian settlement with over 100,000 inhabitants
	place/city1_uppercase/spaar place/city2/spaar place/city2_uppercase/spaar place/province/spaar place/province_uppercase/spaar place/island/spaar place/island_uppercase/spaar	<ul> <li>Argentinian settlement with over 100,000 inhabitant in uppercase.</li> <li>Argentinian settlement with between 10,000 and 100,000 inhabitants.</li> <li>Argentinian settlement with between 10,000 and 100,000 inhabitants, in uppercase.</li> <li>Argentinian province.</li> <li>Argentinian province in uppercase.</li> <li>Argentinian island.</li> <li>Argentinian island in uppercase.</li> </ul>
place_spabo.ecr	place/city1/spabo place/city1_uppercase/spabo place/city2/spabo place/city2_uppercase/spabo place/department/spabo place/department_uppercase/spabo place/province/spabo place/province_uppercase/spabo	<ul> <li>Bolivian settlement with over 100,000 inhabitants.</li> <li>Bolivian settlement with over 100,000 inhabitants, in uppercase.</li> <li>Bolivian settlement with between 10,000 and 100,00 inhabitants.</li> <li>Bolivian settlement with between 10,000 and 100,00 inhabitants, in uppercase.</li> <li>Bolivian department.</li> <li>Bolivian department in uppercase.</li> <li>Bolivian province.</li> <li>Bolivian province in uppercase.</li> </ul>
place_spacl.ecr	place/city1/spacl	Chilean settlement with over 100,000 inhabitants.

File	Entity	Description
	place/city1_uppercase/spacl place/city2/spacl	Chilean settlement with over 100,000 inhabitants, in uppercase.
	place/city2_uppercase/spacl	Chilean settlement with between 10,000 and 100,00 inhabitants.
	place/region/spacl place/region_uppercase/spacl	Chilean settlement with between 10,000 and 100,00 inhabitants, in uppercase.
	place/commune/spacl	Chilean region.
	place/commune_uppercase/spacl	Chilean region in uppercase.
		Chilean commune.
		Chilean commune in uppercase.
place_spaco.ecr	place/city1/spaco	Colombian settlement with over 100,000 inhabitants
	place/city1_uppercase/spaco place/city2/spaco	Colombian settlement with over 100,000 inhabitants in uppercase.
	place/city2_uppercase/spaco	Colombian settlement with between 10,000 and 100,000 inhabitants.
	place/department/spaco	Colombian settlement with between 10,000 and 100,000 inhabitants, in uppercase.
	place/department_uppercase/spaco	Colombian department.
		Colombian department in uppercase.
place_spaec.ecr	place/city1/spaec	Ecuadorian settlement with over 100,000 inhabitant
	place/city1_uppercase/spaec place/city2/spaec	Ecuadorian settlement with over 100,000 inhabitant in uppercase.
	place/city2_uppercase/spaec	Ecuadorian settlement with between 10,000 and 100,000 inhabitants.
	place/province/spaec	Ecuadorian settlement with between 10,000 and

File	Entity	Description
	place/province_uppercase/spaec	100,000 inhabitants, in uppercase.
	place/island/spaec	Ecuadorian province.
	place/island_uppercase/spaec	Ecuadorian province in uppercase.
		Ecuadorian island.
		Ecuadorian island in uppercase.
place_spaes.ecr	place/city1/spaes	Spanish settlements with over 100,000 inhabitants.
	place/city1_uppercase/spaes	Spanish settlements with over 100,000 inhabitants,
	place/city2/spaes	uppercase.
	place/city2_uppercase/spaes	Spanish settlements with between 10,000 and 100,000 inhabitants.
	place/region/spaes	Spanish settlements with between 10,000 and 100,000 inhabitants, in uppercase.
	place/region_uppercase/spaes	Region in Spain.
	place/province/spaes	Region in Spain in uppercase.
	place/province_uppercase/spaes	Province in Spain.
	place/island/spaes	Province in Spain in uppercase.
	place/island_uppercase/spaes	Balearic and Canary Islands.
		Balearic and Canary Islands in uppercase.
place_spamx.ecr	place/city1/spamx	Mexican settlements with over 100,000 inhabitants.
	place/city1_uppercase/spamx	Mexican settlements with over 100,000 inhabitants,
	place/city2/spamx	uppercase.
	place/city2_uppercase/spamx	Mexican settlements with between 10,000 and 100,000 inhabitants.
	place/state/spamx	Mexican settlements with between 10,000 and

File	Entity	Description
	place/state_uppercase/spamx place/islands/spamx place/islands_uppercase/spamx	<ul><li>100,000 inhabitants, in uppercase.</li><li>States in Mexico.</li><li>States in Mexico in uppercase.</li><li>Mexican islands.</li><li>Mexican islands in uppercase.</li></ul>
place_spape.ecr	place/city1/spape place/city1_uppercase/spape place/city2/spape place/city2_uppercase/spape place/region/spape place/region_uppercase/spape	<ul> <li>Peruvian settlement with over 100,000 inhabitants.</li> <li>Peruvian settlement with over 100,000 inhabitants, in uppercase.</li> <li>Peruvian settlement with between 10,000 and 100,000 inhabitants.</li> <li>Peruvian settlement with between 10,000 and 100,000 inhabitants, in uppercase.</li> <li>Peruvian region.</li> <li>Peruvian region in uppercase.</li> </ul>
place_spapy.ecr	place/city1/spapy place/city1_uppercase/spapy place/city2/spapy place/city2_uppercase/spapy place/region/spapy place/region_uppercase/spapy place/commune/spapy place/commune_uppercase/spapy	<ul> <li>Paraguayan settlement with over 100,000 inhabitants.</li> <li>Paraguayan settlement with over 100,000 inhabitants, in uppercase.</li> <li>Paraguayan settlement with between 10,000 and 100,000 inhabitants.</li> <li>Paraguayan settlement with between 10,000 and 100,000 inhabitants, in uppercase.</li> <li>Paraguayan region.</li> <li>Paraguayan region in uppercase.</li> <li>Paraguayan commune.</li> </ul>

File	Entity	Description
		Paraguayan commune in uppercase.
place_spauy.ecr	place/city1/spauy	Uruguayan settlement with over 100,000 inhabitant
	place/city1_uppercase/spauy place/city2/spauy place/city2_uppercase/spauy place/department/spauy place/department_uppercase/spauy	Uruguayan settlement with over 100,000 inhabitant in uppercase. Uruguayan settlement with between 10,000 and 100,000 inhabitants. Uruguayan settlement with between 10,000 and 100,000 inhabitants, in uppercase. Uruguayan department.
		Uruguayan department in uppercase.
place_spave.ecr	place/city1/spave place/city1_uppercase/spave place/city2/spave place/city2_uppercase/spave place/region/spave place/region_uppercase/spave place/state/spave place/state_uppercase/spave	Venezuelan settlement with over 100,000 inhabitan Venezuelan settlement with over 100,000 inhabitan in uppercase. Venezuelan settlement with between 10,000 and 100,000 inhabitants. Venezuelan settlement with between 10,000 and 100,000 inhabitants, in uppercase. Venezuelan region. Venezuelan region in uppercase.
	place/island/spave place/island_uppercase/spave	Venezuelan state. Venezuelan state in uppercase. Venezuelan island. Venezuelan island in uppercase.
place_srpme.ecr	place/city1/srpme	Montenegrin settlement with over 100,000

File	Entity	Description
	place/city1_uppercase/srpme	inhabitants.
	place/city2/srpme place/city2_uppercase/srpme	Montenegrin settlement with over 100,000 inhabitants, in uppercase.
	place/municipality/srpme	Montenegrin settlement with between 10,000 and 100,000 inhabitants.
	place/municipality_uppercase/srpme	Montenegrin settlement with between 10,000 and 100,000 inhabitants, in uppercase.
		Montenegrin municipality.
		Montenegrin municipality in uppercase.
place_srprs.ecr	place/city1/srprs	Serbian settlement with over 100,000 inhabitants.
	place/city1_uppercase/srprs place/city2/srprs	Serbian settlement with over 100,000 inhabitants, in uppercase.
	place/city2_uppercase/srprs	Serbian settlement with between 10,000 and 100,00 inhabitants.
	place/district/srprs place/district_uppercase/srprs	Serbian settlement with between 10,000 and 100,00 inhabitants, in uppercase.
		Serbian district.
		Serbian district in uppercase.
place_swese.ecr	place/city1/swese	Swedish settlement with over 100,000 inhabitants.
	place/city1_uppercase/swese	Swedish settlement with over 100,000 inhabitants,
	place/city2/swese	uppercase.
	place/city2_uppercase/swese	Swedish settlement with between 10,000 and 100,000 inhabitants.
	place/county/swese	Swedish settlement with between 10,000 and 100,000 inhabitants, in uppercase.
	place/county_uppercase/swese	

File	Entity	Description
place_turtr.ecr	place/island/swese         place/island_uppercase/swese         place/city1/turtr         place/city1/turtr         place/city1_uppercase/turtr         place/city2_uppercase/turtr         place/city2_uppercase/turtr         place/city1_uttr	Swedish county.         Swedish county in uppercase.         Swedish island.         Swedish island in uppercase.         Turkish settlement with over 100,000 inhabitants.         Turkish settlement with over 100,000 inhabitants, in uppercase.         Turkish settlement with between 10,000 and 100,000 inhabitants.         Turkish settlement with between 10,000 and 100,000 inhabitants.
	place/region_uppercase/turtr place/province/turtr place/province_uppercase/turtr place/district/turtr place/district_uppercase/turtr	inhabitants, in uppercase. Turkish region in uppercase. Turkish province. Turkish province in uppercase. Turkish district. Turkish district in uppercase.
profanity_chi.ecr	profanity/biological/chi profanity/sexual/chi profanity/personal/chi profanity/exclaim/chi	<ul> <li>Potentially offensive term in Chinese pertaining to biological processes (including obscured representations).</li> <li>Potentially offensive term in Chinese pertaining to sex (including obscured representations).</li> <li>Directly insulting term in Chinese (including obscured representations).</li> </ul>

File	Entity	Description
	profanity/chi	Potentially offensive term in Chinese pertaining to exclamation (including obscured representations).
		Any potentially offensive Chinese term (including obscured representations).
		Eduction gives higher scores to matches with a greater tendency to offend.
		The following MinScore parameter values are provided as a guide:
		<ul> <li>MinScore=0.7 removes many weakly offensive terms and phrases</li> </ul>
		<ul> <li>MinScore=1.1 returns moderately-offensive terms and phrases</li> </ul>
		<ul> <li>MinScore=1.3 returns only strongly offensive terms and phrases</li> </ul>
		MinScore=2.5 returns no matches at all
	profanity/phrase/chi	Any potentially offensive Chinese phrase (including obscured representations).
		The following MinScore parameter values are provided as a guide:
		<ul> <li>MinScore=0.7 removes many weakly offensive terms and phrases</li> </ul>
		<ul> <li>MinScore=1.1 returns moderately-offensive terms and phrases</li> </ul>
		<ul> <li>MinScore=1.3 returns only strongly offensive terms and phrases</li> </ul>
		MinScore=3.0 returns no matches at all
profanity_eng.ecr	profanity/blasphemous/eng	Religious term often used for blasphemy (including

File	Entity	Description
	profanity/homophobic/eng	obscured representations).
	profanity/racial/eng profanity/personal/eng	Homophobic term (including obscured representations).
	profanity/sexual/eng	Racial derogatory term (including obscured representations).
	profanity/biological/eng	Personally insulting term. Contains all racial and homophobic offensive terms (including obscured representations).
	profanity/censored/eng	Potentially offensive term pertaining to sex (including obscured representations).
	profanity/eng	Potentially offensive term pertaining to biological processes (including obscured representations).
		Word that appears in the text in a fully-censored format.
		Any potentially-offensive English term (including obscured representations)
		Eduction gives higher scores to matches with a greater tendency to offend.
		The following MinScore parameter values are provided as a guide:
		<ul> <li>MinScore=0.1 removes false matches, for example from URL shorteners</li> </ul>
		<ul> <li>MinScore=0.7 removes many weakly offensive terms and phrases</li> </ul>
		<ul> <li>MinScore=1.1 returns moderately-offensive terms and phrases</li> </ul>
		MinScore=1.3 returns only strongly offensive

File	Entity	Description
		<ul><li>terms and phrases</li><li>MinScore=2.5 returns no matches at all</li></ul>

## S

File	Entity	Description
sentiment_ara.ecr	sentiment/positive/ara	An Arabic phrase that expresses a positive statement. Supports the TOPIC and SENTIMENT components.
	sentiment/negative/ara	An Arabic phrase that expresses a negative statement. Supports the TOPIC and SENTIMENT components.
	sentiment/ara	A positive or negative phrase in Arabic. This entity adds a POSITIVE or NEGATIVE component wrapper to an empty string after the match. You can use this component to determine the sentiment of the phrase. Use this entity when faster performance is desirable.
		HPE recommends that you configure Eduction to allow all duplicates, and set TangibleCharacters to :;@#.
sentiment_chi.ecr	sentiment/positive/chi	A Chinese phrase that expresses a positive statement. Supports the TOPIC and SENTIMENT components.
	sentiment/negative/chi	A Chinese phrase that expresses a negative statement. Supports the TOPIC and SENTIMENT components.
	sentiment/chi	A positive or negative phrase in Chinese. This entity adds a POSITIVE or NEGATIVE component wrapper to an empty string after the match. You can use this component to determine the sentiment of the phrase. Use this entity when faster performance is desirable.
		HPE recommends that you configure Eduction to allow all duplicates, and set TangibleCharacters to :;@#.
sentiment_cze.ecr	sentiment/positive/cze	A Czech phrase that expresses a positive statement. Supports the TOPIC and SENTIMENT components.
	sentiment/negative/cze	A Czech phrase that expresses a negative statement.

File	Entity	Description
		Supports the TOPIC and SENTIMENT components.
	sentiment/cze	A positive or negative phrase in Czech. This entity adds a POSITIVE or NEGATIVE component wrapper to an empty string after the match. You can use this component to determine the sentiment of the phrase. Use this entity when faster performance is desirable.
		HPE recommends that you configure Eduction to allow all duplicates, and set TangibleCharacters to :;@#.
sentiment_dut.ecr	sentiment/positive/dut	A Dutch phrase that expresses a positive statement. Supports the TOPIC and SENTIMENT components.
	sentiment/negative/dut	A Dutch phrase that expresses a negative statement. Supports the TOPIC and SENTIMENT components.
		HPE recommends that you configure Eduction to allow all duplicates, and set TangibleCharacters to :;@#.
sentiment_eng.ecr	sentiment/positive/eng	An English phrase that expresses a positive statement. Supports the TOPIC and SENTIMENT components.
	sentiment/negative/eng	An English phrase that expresses a negative statement. Supports the TOPIC and SENTIMENT components.
	sentiment/eng	A positive or negative phrase in English. This entity adds a POSITIVE or NEGATIVE component wrapper to an empty string after the match. You can use this component to determine the sentiment of the phrase. Use this entity when faster performance is desirable.
		HPE recommends that you configure Eduction to allow all duplicates, and set TangibleCharacters to :;@#.
sentiment_basic_eng.ecr	sentiment/positive/eng	If recall with sentiment_eng.ecr is too low, and your documents are generally short comments, use

File	Entity	Description
	sentiment/negative/eng sentiment/eng	<pre>sentiment_basic_eng.ecr to extract additional matches.This grammar contains carefully-selected lists of positive and negative terms that help determine the sentiment of a document in which sentiment_eng.ecr found no matches.</pre>
		TOPIC and SENTIMENT components are <b>not</b> supported.
		sentiment_basic_eng.ecr contains terms in title case, but research shows that for most data these impair recall, so these are given a lower score. HPE recommends that you set EntityMinScoreN to 0.4 to filter out these terms unless you need them.
sentiment_fre.ecr	sentiment/positive/fre	A French phrase that expresses a positive statement. Supports the TOPIC and SENTIMENT components.
	sentiment/negative/fre	A French phrase that expresses a negative statement. Supports the TOPIC and SENTIMENT components.
	sentiment/fre	A positive or negative phrase in French. This entity adds a POSITIVE or NEGATIVE component wrapper to an empty string after the match. You can use this component to determine the sentiment of the phrase. Use this entity when faster performance is desirable.
		HPE recommends that you configure Eduction to allow all duplicates, and set TangibleCharacters to :;@#.
sentiment_ger.ecr	sentiment/positive/ger	A German phrase that expresses a positive statement. Supports the TOPIC and SENTIMENT components.
	sentiment/negative/ger	A German phrase that expresses a negative statement. Supports the TOPIC and SENTIMENT components.
	sentiment/ger	A positive or negative phrase in German. This entity adds a POSITIVE or NEGATIVE component wrapper to an

File	Entity	Description
		empty string after the match. You can use this component to determine the sentiment of the phrase. Use this entity when faster performance is desirable.
		HPE recommends that you configure Eduction to allow all duplicates, and set TangibleCharacters to :;@#.
sentiment_ita.ecr	sentiment/positive/ita	An Italian phrase that expresses a positive statement. Supports the TOPIC and SENTIMENT components.
	sentiment/negative/ita	An Italian phrase that expresses a negative statement. Supports the TOPIC and SENTIMENT components.
	sentiment/ita	A positive or negative phrase in Italian. This entity adds a POSITIVE or NEGATIVE component wrapper to an empty string after the match. You can use this component to determine the sentiment of the phrase. Use this entity when faster performance is desirable.
		HPE recommends that you configure Eduction to allow all duplicates, and set TangibleCharacters to :;@#.
sentiment_pol.ecr	sentiment/positive/pol	A Polish phrase that expresses a positive statement. Supports the TOPIC and SENTIMENT components.
	sentiment/negative/pol	A Polish phrase that expresses a negative statement. Supports the TOPIC and SENTIMENT components.
	sentiment/pol	A positive or negative phrase in Polish. This entity adds a POSITIVE or NEGATIVE component wrapper to an empty string after the match. You can use this component to determine the sentiment of the phrase. Use this entity when faster performance is desirable.
		HPE recommends that you configure Eduction to allow all duplicates, and set TangibleCharacters to :;@#.

File	Entity	Description
sentiment_por.ecr	sentiment/positive/por sentiment/negative/por sentiment/por	A Portuguese phrase that expresses a positive statement. Supports the TOPIC and SENTIMENT components.
		A Portuguese phrase that expresses a negative statement. Supports the TOPIC and SENTIMENT components.
		A positive or negative phrase in Portuguese. This entity adds a POSITIVE or NEGATIVE component wrapper to an empty string after the match. You can use this component to determine the sentiment of the phrase. Use this entity when faster performance is desirable.
		HPE recommends that you configure Eduction to allow all duplicates, and set TangibleCharacters to :;@#.
sentiment_rus.ecr	sentiment/positive/rus	A Russian phrase that expresses a positive statement. Supports the TOPIC and SENTIMENT components.
	sentiment/negative/rus	A Russian phrase that expresses a negative statement. Supports the TOPIC and SENTIMENT components.
	sentiment/rus	A positive or negative phrase in Russian. This entity adds a POSITIVE or NEGATIVE component wrapper to an empty string after the match. You can use this component to determine the sentiment of the phrase. Use this entity when faster performance is desirable.
		HPE recommends that you configure Eduction to allow all duplicates, and set TangibleCharacters to :;@#.
sentiment_spa.ecr	sentiment/positive/spa	A Spanish phrase that expresses a positive statement. Supports the TOPIC and SENTIMENT components.
	sentiment/negative/spa	A Spanish phrase that expresses a negative statement. Supports the TOPIC and SENTIMENT components.

File	Entity	Description
	sentiment/spa	A positive or negative phrase in Spanish. This entity adds a POSITIVE or NEGATIVE component wrapper to an empty string after the match. You can use this component to determine the sentiment of the phrase. Use this entity when faster performance is desirable.
		HPE recommends that you configure Eduction to allow all duplicates, and set TangibleCharacters to :;@#.
sentiment_tur.ecr	sentiment/positive/tur	A Turkish phrase that expresses a positive statement. Supports the TOPIC and SENTIMENT components.
	sentiment/negative/tur	A Turkish phrase that expresses a negative statement. Supports the TOPIC and SENTIMENT components.
	sentiment/tur	A positive or negative phrase in Turkish. This entity adds a POSITIVE or NEGATIVE component wrapper to an empty string after the match. You can use this component to determine the sentiment of the phrase. Use this entity when faster performance is desirable.
		HPE recommends that you configure Eduction to allow all duplicates, and set TangibleCharacters to :;@#.

## Т

File	Entity	Description
team_american_football.ecr	org/football/us	American Football team in the U.S.
	org/football/ca	Canadian Football team in Canada.
		All synonyms for team names produce the same normalized text (for example, <i>The Bears</i> normalizes to <i>Chicago Bears</i> ) to identify variant team names.
team_baseball.ecr	org/baseball/mlb	Major League baseball team in the U.S. and Canada. All synonyms for team names produce the same normalized text (for example, <i>LA Dodgers</i> normalizes to <i>Los Angeles Dodgers</i> ) to identify variant team names.
team_basketball.ecr	org/basketball/nba	Basketball team in the NBA. All synonyms for team names produce the same normalized text (for example, <i>Sixers</i> normalizes to <i>Philadelphia 76ers</i> ) to identify variant team names.
team_hockey.ecr	org/hockey/nhl	Hockey team in the NHL. All synonyms for team names produce the same normalized text (for example, <i>NJ Devils</i> normalizes to <i>New Jersey Devils</i> ) to identify variant team names.
team_soccer.ecr	org/soccer/us org/soccer/gb	Soccer team in U.S. and Canada (Major League Soccer). Football (soccer) team in the United Kingdom. Set EntityMinScoreN=0.99 to filter out ambiguous names
	org/soccer/de org/soccer/fr	such as <i>Celtic</i> . Football (soccer) team in Germany (current Bundesliga teams). Set EntityMinScoreN=0.99 to filter out

File	Entity	Description
	org/soccer/nl	ambiguous names such as Wolfsburg.
	org/soccer/es	Football (soccer) team in France. Set EntityMinScoreN=0.99 to filter out ambiguous names such as <i>Nice</i> .
	org/soccer/it	Football (soccer) team in the Netherlands. Set EntityMinScoreN=0.99 to filter out ambiguous names such as <i>Ajax</i> .
		Football (soccer) team in Spain (current Primera & Segunda Divisiónes teams). Set EntityMinScoreN=0.99 to filter out ambiguous names such as <i>Barcelona</i> .
		Football (soccer) team in Italy (current teams in Serie A and Serie B). Set EntityMinScoreN=0.99 to filter out ambiguous names such as <i>Inter</i> .
		All synonyms for team names produce the same normalized text (for example, <i>Man United</i> normalizes to <i>Manchester United</i> ) to identify variant team names.
time_chi.ecr	time/time_of_day/chi	A descriptive time of day in Chinese.
	time/time_of_day_simplified/chi	A descriptive time of day in simplified Chinese.
	time/period/chi	An amount of time in Chinese.
	time/period_simplified/chi	An amount of time in simplified Chinese.
	time/alpha_time/chi	Time of the day in Chinese words.
	time/alpha_time_simplified/chi	Time of the day in simplified Chinese words and ASCII
	time/hms/chi	numbers.
	time/hms_simplified/chi	Time in hours and minutes with optional seconds and fractions thereof.
	time/chi	Time in hours and minutes with optional seconds and fractions thereof, in simplified Chinese and ASCII

File	Entity	Description
	time/simplified/chi	numbers.
		Any time of day in Chinese, in a variety of formats.
		Any time of day in simplified Chinese and ASCII numbers, in a variety of formats.
time_eng.ecr	time/time_of_day/eng	A descriptive time of day in English. For example, <i>dawn</i> , <i>morning</i> , <i>Mid-afternoon</i> .
	time/period/eng time/alpha_time/eng	An amount of time. For example, <i>day</i> , <i>quarter</i> , <i>month</i> , <i>decades</i> .
	time/hms/eng	Time of day in English words, for example, <i>4 o'clock</i> , <i>ten past five</i> .
	time/eng	Time in hours and minutes with optional seconds and fractions thereof.
		Any time in English or numeric format. Supported formats include:
		• 20:20 GMT+0100
		• 00:15
		• 4:54
		<ul><li>20:20:20.2020202020202020</li></ul>
		• 04:54 a.m.
		• 02:20 at night
		quarter past midnight
		20 to midnight
		ten past six
		One o'clock
		• 6.10pm
		1.49 in the afternoon

File	Entity	Description
		<ul> <li>noon</li> <li>5:00 UTC+1</li> <li>19:15 Hawaii-Aleutian Time</li> </ul>
time_fre.ecr	time/time_of_day/fre time/period/fre time/alpha_time/fre time/hms/fre time/fre	A descriptive time of day in French. For example, <i>l'aube</i> , <i>Matin</i> . An amount of time. For example, <i>une décennie</i> , <i>un siècle</i> . Time of day in French words. For example, <i>sept heures</i> <i>du matin</i> , <i>trois heures de l'après-midi</i> . Time in hours and minutes with optional seconds and fractions thereof. Any time in French or numeric format. Supported formats include: 20:20 GMT+0100 00:15 4:54 20:20:20.2020202020202020 04:54 du matin 4.54 de la nuit minuit et 15 midi moins vingt 6 heures 20 du soir 1 heure 49 de l'apres midi une heure trente cinq six heures et dix midi 5:00 UTC+1

File	Entity	Description
	time/period/ita	pomeriggio.
	time/alpha_time/ita	An amount of time in Italian. For example, <i>giorno, Mesi</i> , <i>secolo</i> .
	time/hms/ita time/ita	Time of day in Italian words. For example, Sono le 4, 5 y 10 del pomeriggio, mezzanotte meno cinque.
		Time in hours and minutes with optional seconds and fractions thereof.
		Any time in Italian or numeric format. Supported formats include:
		• 20:20 GMT+0100
		• 00:15
		• 4:54
		<ul> <li>20:20:20.2020202020202020</li> </ul>
		4.54 del mattino
		Tre e tre quarti di notte
		un quarto alle sette
		dieci all'una
		sono le due meno cinque
		• 6 e 20
		1 e 49 del pomeriggio
		• 13:35
		• sei e dieci
		Mezzo giorno
		• 5:00 UTC+1
		• 19:15 PDT

File	Entity	Description
time_numeric.ecr	time/hms12 time/hms24	12-hour time in hours and minutes, with optional seconds and fractions.
	time/tz_abbr	24-hour time in hours and minutes, with optional seconds and fractions.
	time/tz_abbr_plus	Standard timezone abbreviations.
		Standard timezone abbreviations with optional +/- hh:mm modifier.
time_por.ecr	time/time_of_day/por time/period/por	A descriptive time of day in Portuguese. For example, manhã, pôr do dol.
	time/alpha_time/por	An amount of time in Portuguese. For example, <i>dia</i> , <i>Mês</i> , <i>séculos.</i>
	time/hms/por	Time of day in Portuguese words. For example, <i>São dez</i> , <i>doze e um quarto da noite, meia-noite menos 15</i> .
	time/por	Time in hours and minutes with optional seconds and fractions thereof.
		Any time in Portugese. Supported formats include:
		• 20:20 GMT+0100
		<ul> <li>00:15</li> </ul>
		• 4:54
		<ul> <li>20:20:20.20202020202020</li> <li>4.54 do monhã</li> </ul>
		<ul><li> 4.54 da manhã</li><li> doze e quarto da noite (Brazilian Portuguese)</li></ul>
		<ul> <li>Goze e quarto da none (Brazinan Portuguese)</li> <li>São vinte e cinco para as cinco da manhã</li> </ul>
		<ul> <li>cinco e vinte da manhã</li> </ul>
		• 1 e 49 da tarde
		• 13:35

File	Entity	Description
time_spa.ecr	time/time_of_day/spa	<ul> <li>seis e dez</li> <li>Meio-dia</li> <li>5:00 UTC+1</li> <li>19:15 PDT</li> <li>7 em ponto</li> <li>A descriptive time of day in Spanish. For example, <i>a la</i></li> </ul>
	time/period/spa time/alpha_time/spa time/hms/spa time/spa	<ul> <li>medianoche, al amanecer.</li> <li>An amount of time in Spanish. For example, década.</li> <li>Time of day in Spanish words. For example, a media mañana.</li> <li>Time in hours and minutes with optional seconds and fractions thereof.</li> <li>Any time in Spanish or numeric format. Supported formats include: <ul> <li>20:20 GMT+0100</li> <li>00:15</li> <li>4:54</li> <li>20:20:20.2020202020202020</li> <li>04:54 de la mañana</li> <li>4.54 por la noche</li> <li>Son las cinco menos veinticinco de la mañana</li> <li>1 y 49 de la tarde</li> <li>13:35</li> <li>seis y diez</li> </ul> </li> </ul>

File	Entity	Description
		<ul> <li>mediodía</li> <li>5:00 UTC+1</li> <li>19:15 PDT</li> <li>7 en punto</li> </ul>
transport_airport.ecr	airport/icao airport/iata	Airport ICAO code. Airport IATA code.
transport_car.ecr	car/make_model	Make and model of car.

## U

File	Entity	Description
university.ecr	org/university	A university.

## Standard Grammar – Source

Eduction includes standard grammar files in source form (XML) and their compiled equivalents (ECR). The source files import compiled Eduction standard grammar files and illustrate sample usage. Customers can modify these XML source files and recompile them to customize a grammar for the needs of an Eduction application. The following table lists public entities defined in the XML source files. It excludes the public entities that are republished from the imported Eduction ECR grammar files.

File	Entity	Description
measure.xml	measure/all/eng	An editable collection of patterns that match length, area, volume, and mass.
money.xml <sup>1</sup>	money/all	All currency amounts.
pci_dss.xml	<pre>pci_dss/person_ name/engus pci_dss/date/engus pci_dss/credit_card/engus pci_dss/bank_ names/engus</pre>	Person names. Dates. Credit and debit card numbers. Bank names.
pii.xml	<pre>pii/person_name/engus pii/phone_number/engus pii/email_address/engus pii/ip_address/engus pii/social_security/engus pii/car_numberplate/engus</pre>	Personal names. Phone numbers. E-mail addresses. IP addresses. Social Security numbers. Car license plate numbers.

<sup>1</sup>When matching symbols in the money entities, the Eduction option MatchWholeWord must be set to 0 (false). Otherwise, when encountering a string such as \$10.70, Eduction will not recognize that \$ is the start of a token. Instead, it looks only for matches starting on the 1 and on the 7, and will not return \$10.70.

File	Entity	Description
	pii/driver_license/engus	Driver's license numbers.
	pii/credit_card/engus	Credit and debit card numbers.
	pii/date/engus	Dates.
	pii/country	Countries.
	pii/state/engus	U.S. states or possessions.
	pii/county/engus	U.S. counties.
	pii/city/engus	U.S. cities.
	pii/address/engus	Geographical addresses.
	pii/zipcode/engus	U.S. zipcodes.
	pii/age/engus	Age.
	pii/gender/engus	Gender.
	pii/race/engus	Race.
	pii/job_title/engus	Job title.
	pii/disease_and_	Disease or medical condition.
	condition/engus	Generic account number with 6-8 digits in a predictable context.
	pii/account_number/engus	Generic license number with specific alphanumeric format.
	pii/license_number/engus	Example URL for a personal Web page (Facebook).
	pii/facebook_url/engus	
place_	place/country/europe	European country in English (and some local languages).
europe.xml	place/country_ uppercase/europe	European country in English and local languages (uppercase).
	place/city1/europe	European settlement with over 100,000 inhabitants, in local language.
		European settlement with over 100,000 inhabitants, in local language (uppercase).
	place/city1_	European settlement with between 10,000 and 100,000 inhabitants, in local language.

File	Entity	Description
	uppercase/europe place/city2/europe place/city2_ uppercase/europe place/region/Europe place/region_ uppercase/Europe	European settlement with between 10,000 and 100,000 inhabitants, in local language (uppercase). High-level administrative division, in local language. High-level administrative division, in local language (uppercase).
place_south_ america.xml	place/country/south_ america place/country_ uppercase/south_america place/city1/south_america place/city1_ uppercase/south_america place/city2_ uppercase/south_america place/island/south_ america place/region/south_ america place/region/south_ america	South American country in English, Spanish, or Portuguese. South American country in English, Spanish, or Portuguese (uppercase). South American settlement with over 100,000 inhabitants, in local language (uppercase). South American settlement with over 100,000 inhabitants, in local language. South American settlement with between 10,000 and 100,000 inhabitants, in local language. South American settlement with between 10,000 and 100,000 inhabitants, in local language (uppercase). South American island, in local language. South American island, in local language (uppercase). High-level administrative division, in local language. High-level administrative division, in local language (uppercase).

File	Entity	Description
retention.xml	retention/admission_date	Admission date.
	retention/discharge_date	Discharge date.
	retention/birth_date	Birth date.
	retention/age/eng	Age.
sample.xml	sample/solar_system	A simple entity for planets of the solar system.
sentiment_ user_chi.xml	sentiment/user_client_ name	You can use these files to modify the sentiment analysis grammar files for the relevant languages to give access to extra domain-specific vocabulary.
	sentiment/user_client_ brand	
	sentiment/user_client_rv1_ name	
	sentiment/user_client_rv1_ brand	
	sentiment/user_third_ party_company_name	
	sentiment/user_third_ party_company_brand	
	sentiment/user_positive_ adjective	
	sentiment/user_negative_ adjective	
	sentiment/user_positive_ noun	
	sentiment/user_negative_ noun	

File	Entity	Description
	sentiment/user_neutral_ noun	
	sentiment/user_positive_ verb	
	sentiment/user_negative_ verb	
	sentiment/user_neutral_ verb	
	sentiment/user_positive_ idiom	
	sentiment/user_negative_ idiom	
sentiment_ user_ara.xml	sentiment/user_positive_ adjective	
sentiment_ user_cze.xml	sentiment/user_negative_ adjective	
sentiment_ user_eng.xml	sentiment/user_neutral_ adjective	
sentiment_ user_fre.xml	sentiment/user_positive_ adverb	
sentiment_ user_ger.xml	sentiment/user_negative_ adverb	
sentiment_ user_ita.xml	sentiment/user_neutral_ adverb	
sentiment_ iser_pol.xml	sentiment/user_positive_ noun	
sentiment_	sentiment/user_negative_	

File	Entity	Description
user_por.xml	noun	
sentiment_ user_rus.xml	sentiment/user_neutral_ noun	
sentiment_ user_spa.xml	sentiment/user_positive_ verb	
sentiment_ user_tur.xml	sentiment/user_negative_ verb	
	sentiment/user_neutral_ verb	
	sentiment/user_positive_ match	
	sentiment/user_negative_ match	
	sentiment/user_good_noun (English only)	

The entities above incorporate the compiled Eduction entities in combination with Eduction XML grammar to create additional entities. The XML illustrates how to use the compiled Eduction entities. You can modify these XML files and compile them into Eduction ECR files that can then be used for specific applications.

The Eduction grammar files have three advantages:

- Allows for fined-grained access to basic entities that include more complex entities. Allows you to customize the complex entities to increase the precision and recall of the matching process.
- Provides both the compiled ECR grammar files as well as source-form XML grammar files that reference them.
- Separate ECR files reduce the memory footprint and file size.

# **Chapter 5: Grammar Reference**

Eduction uses Grammar files to identify and tag entities in documents. They are written in XML in a format specific to Eduction. They are then compiled, using the Eduction command-line tool, into ECR files that Eduction can easily read at runtime. Eduction includes a collection of standard grammar files that make it easy to identify common entities such as names and phone numbers. These are described in .

- "Create and Edit Grammar Files"
- "Example Grammar Files"
- "Eduction Grammar DTD"

# Create and Edit Grammar Files

Compile Grammars	
Eduction Grammar Syntax	
• <grammars></grammars>	
• <include></include>	
• <publish></publish>	
• <grammar></grammar>	
• <extem></extem>	
• <entity></entity>	
entry>	
• <headword></headword>	
• <synonym></synonym>	
• <pattern></pattern>	
Regular Expressions	
Operators	
Quantifiers	
Metacharacters	
Extensions	
Token Properties	

An Eduction grammar defines patterns for matching text in a document. A pattern is a combination of characters and operators. An operator is a sequence of special characters that match text by following the rules associated with the operator.

Pattern	Description	Matches
Smith John	Match either Smith or John	Smith

Pattern	Description	Matches
		John
[0-9]{3}	Match a sequence of three characters in the range 0 through 9	123 456

In the above example, the square bracket operators [] are used to match on any of the characters 0 through 9 and the curly braces {} are used to repeat the previous pattern three times.

Grammars are described using XML. The template that defines the XML that Eduction understands is contained in the file edk.dtd. When writing grammars for Eduction, HPE recommends that you reference edk.dtd at the start of the XML grammar file using the include statement, and that you use a DTD-compatible XML authoring tool to eliminate syntax errors and save time.

Here is an example of a simple Eduction grammar:

```
<?xml version="1.0" encoding="UTF-8"?>
<!DOCTYPE grammars SYSTEM "edk.dtd">
<grammars>
<grammar name="mygrammar">
<grammar name="mygrammar">
<grammars>
</grammars>
</entity name="name" type="public">
<pattern>Smith|John</pattern>
</entity>
<entity name="digits" type="public">
<pattern>[0-9]{3}</pattern>
</grammar>
</grammars>
</grammars>
```

This grammar defines two entities: mygrammar/name and mygrammar/digits.

For a more extensive set of example Eduction grammar files, see "Example Grammar Files" on page 269.

### **Compile Grammars**

After a grammar is written, compile the XML file into an ECR file using the Eduction command-line tool edktool. XML files are easy for people to read, but inefficient for computers to process. edktool transforms the XML file into an ECR file that is efficient for Eduction to use directly. An example of the edktool compile command is:

edktool c mygrammar.xml

This command produces the output file mygrammar.ecr.

### **Eduction Grammar Syntax**

•	<pre>• <grammars></grammars></pre>	
٠	• <include></include>	

• <publish></publish>	
• <grammar></grammar>	
• <extem></extem>	
• <entity></entity>	
• <entry></entry>	
• <headword></headword>	
• <synonym></synonym>	
• <pattern></pattern>	

The tables in this section describe the Eduction grammar syntax defined in the edk.dtd (see "Eduction Grammar DTD" on page 272).

In the tables, terms shown in *italics* are deprecated, but are kept for backward compatibility. The terms in angled brackets <> describe the value that must be inserted. Note that the XML elements, attributes, and values are defined in lower case. Although the Eduction compiler accepts uppercase element and attribute names, this functionality is deprecated, but retained for backward compatibility. The edk.dtd file represents the current definition for Eduction grammar files, and must be followed for all Eduction grammars.

**Note:** Two deprecated elements are missing from the tables below: dictionary and entryset. These are synonymous with grammar and entity respectively, and, although not documented, are retained for backward compatibility.

#### <grammars>

Element: grammars

Child Elements: include, grammar

Description: This is the top-level element in an Eduction grammar.

Example: <grammars version="1.0" debug="true" case="sensitive">

Attribute	Value	Default	Description
version	<version string&gt;</version 	none	An optional character string providing version information for the grammar.
case	sensitive 1/on/yes/true insensitive 0/off/no/false inherited	inherited	Determines whether a match is case sensitive. The value inherited takes the value from the application level, which in the case of Eduction applications is usually sensitive.
debug	true <i>1/on/yes/true</i> false	false	Displays verbose information for the grammars element while edktool compiles the grammar.

Attribute	Value	Default	Description
	0/off/no/false		

#### <include>

Element: include

Child Elements: publish

**Description**: References another Eduction grammar file for inclusion.

Example: <include path="winter\_names.ecr" type="private"/>

Attribute	Value	Default	Description
path	<path to<br="">the grammar file&gt;</path>		A value is required.
type	public private	public	The default setting of public allows entities in included XML grammars to retain their private/public visibility. (Included ECR grammars, by definition of a compiled grammar, only contain public entities.) Setting the type attribute to private hides the included public entities from being visible in the file that includes the grammar.

#### <publish>

Element: publish

Child Elements: <none>

**Description**: Makes a private entity public. The entity can be anywhere in an included XML file chain. Note that private entities cannot be accessed in a compiled ECR file, so that even if the name of the private entity is known, publish is not able to make it public.

Example: <publish name="grammar2/g2e2"/>

Attribute	Value	Default	Description
name	<entity name&gt;</entity 		Makes a private entity in an included XML file public. A value is required.

#### <grammar>

#### Element: grammar

Child Elements: extern, entity

**Description**: Defines a grammar, which is a collection of entities. Entities are used for matching.

Example: <grammar name="grammar1" case="inherited" extend="disallow"
debug="inherited">

Attribute	Value	Default	Description
name	<grammar name&gt;</grammar 		A value is required.
case	sensitive 1/on/yes/true insensitive 0/off/no/false inherited	inherited	Determines whether a match is case sensitive. The value inherited accepts the case matching mode of the grammars parent.
extend	append replace disallow	disallow	Extends or replaces an existing grammar definition, or disallows this if one already exists.
debug	true 1/on/yes/true false 0/off/no/false inherited	inherited	Displays verbose information for the dictionary element during compilation. The value inherited accepts the debug mode of the grammars parent.

#### <extern>

Element: extern

Child Elements: <none>

**Description**: Identifies an external grammar by name so that the entities contained by the grammar do not have to explicitly name the grammar. For example, if another grammar is grammar1 and an entity within it is entity1, then in the current grammar, the entity can be referred to as simply entity1 rather than grammar1/entity1.

Example: <extern name="grammar2"/>

Attribute	Value	Default	Description
name	<grammar name=""></grammar>		Identifies the name of the grammar. A value is required.

#### <entity>

Element: entity

Child Elements: entry, pattern

Description: Defines an entity used for matching.

Example: <entity name="entity1" type="public" case="insensitive" extend="disallow"
debug="true">

Attribute	Value	Default	Description
name	<grammar name&gt;</grammar 		A value is required.
type	public private	private	Defines the entity as public or private.
case	sensitive 1/on/yes/true insensitive 0/off/no/false inherited	inherited	Determines whether a match is case sensitive. The value inherited accepts the case matching mode of the grammars parent.
extend	append replace disallow	disallow	Extends or replaces an existing entity definition.
debug	true 1/on/yes/true false 0/off/no/false inherited	inherited	Displays verbose information for the entity element during compilation. The value inherited accepts the debug mode of the grammar parent.

#### <entry>

Element: entry

Child Elements: headword, synonym

**Description**: An entry represents an individual entry that is matched in an entity. The entry has one or more attributes such as the actual phrase that is returned (the *headword*), the case, and so on.

Example:<entry headword="mat" score=".3" case="inherited" debug="inherited">

Attribute	Value	Default	Description
headword	#CDATA		The dictionary entry. Headword can be an attribute or a subelement, but it must be one or the other.
score	>= 0	1	<ul><li>Can be used to assign any weightings to the matches.</li><li>A score of 1 is the default score.</li><li>A score of 0 always excludes the matching tag from the</li></ul>

Attribute	Value	Default	Description
			results, and can be used to specify exceptions to grammar rules.
			You can use these weightings for a variety of purposes:
			• They can represent the confidence the grammar author has in the accuracy of the match (where a value of 1 represents certainty, and lower values represent lesser confidence).
			<ul> <li>They can represent the importance of a match - for example, in the sentiment grammars the scoring represents the strength of the sentiment in the match.</li> </ul>
			Multiple scores are multiplied. For example, if a match on an entity has a score of 1.5, and that entity is used in another entity that also has a score of 0.4, the resulting score is 0.6.
			If a minimum score is specified during extraction, only those matches with a sufficiently high score are extracted. You can also display the exact scores of any match during extraction.
			<b>Note:</b> Entries and patterns should be assigned a score no lower than 0.01 and no higher than 100.
case	sensitive 1/on/yes/true insensitive 0/off/no/false inherited	inherited	Determines whether a match is case sensitive. The value inherited accepts the case matching mode of the entryset parent.
debug	true 1/on/yes/true false 0/off/no/false inherited	inherited	Displays verbose information for the entry element during compilation. The value inherited accepts the debug mode of the entryset parent.

#### <headword>

Element: headword

Child Elements: <none>

**Description**: A headword is the sequence of characters that produce an entity match.

**Example**: See example in "<entry>" on the previous page.

Attribute	Value	Default	Description
<element contents&gt;</element 	<the headword&gt;</the 		The headword value. Note that if the entry element contains a headword attribute, it cannot have a headword subelement.
case	sensitive 1/on/yes/true insensitive 0/off/no/false inherited	inherited	Determines whether a match is case sensitive. The value inherited accepts the case matching mode of the entry parent.
score	>= 0	1	See description in " <entry>" on page 262.</entry>

#### <synonym>

#### Element: synonym

Child Elements: <none>

**Description**: A synonym is an alternative sequence of characters to a headword. Synonym matching produces an entity match, but returns the headword in place of the matching synonym. For example, if you search for *dog* with the synonym *canine* enabled, matches for *canine* return as if they matched *dog*.

#### Example:

```
<entry headword="Vatican City">
   <synonym>The Vatican</synonym>
   <synonym>Holy See</synonym>
   <synonym>Città del Vaticano</synonym>
   <synonym>Citta del Vaticano</synonym>
```

</entry>

Attribute	Value	Default	Description
<element contents&gt;</element 	<the synonym&gt;</the 		The synonym value.
case	sensitive 1/on/yes/true insensitive 0/off/no/false inherited	inherited	Determines whether a match is case sensitive. The value inherited accepts the case matching mode of the entry parent.

#### <pattern>

#### Element: pattern

Child Elements: <none>

#### **Description**: Defines a pattern used for matching.

Example: <pattern score=".1" case="insensitive" replace="replacechars" insert\_ before="prefix\_" insert\_after="\_suffix">cat</pattern>

Attribute	Value	Default	Description
pattern	<actual pattern=""></actual>		A value is required.
score	>= 0	1	See description in " <entry>" on page 262.</entry>
case	sensitive 1/on/yes/true insensitive 0/off/no/false inherited	inherited	Determines whether a match is case sensitive. The value inherited accepts the case matching mode of the grammars parent.
replace	<text to<br="">replace the match&gt;</text>	<no default&gt;</no 	The matched text is replaced with the specified text.
insert_ before	<text insert<br="" to="">before the match&gt;</text>	<no default&gt;</no 	Matched text is prefixed with the specified text.
insert_ after	<text insert<br="" to="">after the match&gt;</text>	<no default&gt;</no 	Matched text is suffixed with the specified text.
debug	true 1/on/yes/true false 0/off/no/false inherited	inherited	Displays verbose information for the pattern element during compilation. The value inherited accepts the debug mode of the entity parent.

### **Regular Expressions**

This section describes the regular expressions syntax that Eduction supports.

The engine's parser interprets regular expression syntax nearly identically to the UNIX regular expression syntax. The engine's regular expression syntax also includes some extensions for matching substrings.

### Operators

The following table the base regular expression operators available in the Eduction engine and the pattern the operator matches.

Operator	Matched Pattern
λ	Quote the next metacharacter.
^	Match the beginning of a line.
\$	Match the end of a line.
•	Match any character (except newline).
	Alternation.
()	Used for grouping to force operator precedence.
[xy]	The character x or y.
[x-z]	The range of characters between x and z.
[^z]	Any character except z.
	<b>Note:</b> For performance reasons, HPE recommends that you explicitly list all the characters that you want to match, rather than using this operator.

# Quantifiers

Operator	Matched Pattern	
*	Match 0 or more times.	
+	+ Match 1 or more times.	
?	Match 0 or 1 times.	
{n} Match exactly <i>n</i> times.		
{n,}	Match at least <i>n</i> times.	
{n,m}	Match at least $n$ times, but no more than $m$ times.	

### Metacharacters

Operator	Matched Pattern
\t	Match tab.
∖n	Match newline.
\r	Match return.
\f	Match formfeed.
∖a	Match alarm (bell, beep, and so on).

Operator	Matched Pattern
\e	Match escape.
\v	Match vertical tab.
\021	Match octal character (in this example, 21 octal).
\xF0	Match hex character (in this example, F0 hex).
\x{263a}	Match wide hex character (Unicode).
\w	Match word character: [A-Za-z0-9_].
\W	Match non-word character: [^A-Za-z0-9_].
\s	Match whitespace character. This metacharacter also includes $n \text{ and }r: [ t n r].$
\\$	Match non-whitespace character: [^ \t\n\r].
\d	Match digit character: [0-9].
\D	Match non-digit character: [^0-9].
\b	Match word boundary.
\В	Match non-word boundary.
\A	Match start of string (never match at line breaks).
١Z	Match end of string. Never match at line breaks; only match at the end of the final buffer of text submitted for matching.

### Extensions

Operator	Matched Pattern	
(?A:	Match a previously defined entity, which is then copied into the new entity's definition.	
entity)	For example:	
	<pre><include path="number_types_eng.ecr"></include>         <entity name="fracpos" type="private">             <pattern>(?A:number/fracalpha/eng)</pattern>         </entity></pre>	
	Copying an entity improves pattern execution speed, but increases compilation time and memory usage. It is recommended unless the copied entry is large and is copied multiple times.	
(?A^ entity)	Match a previously defined entity, which is then referenced by the new entity. Referencing an entity minimizes the size and memory usage of the grammar, but decreases performance. The performance impact can vary from unnoticeable to	

Operator	Matched Pattern
	significant, depending on the size and structure of the grammar.
(?A! expr)	Match the expression <i>expr</i> but exclude its output. Designates an expression that helps identify an entity, but is not part of it.
	For example:
	<pre><grammars>     <grammar name="person">         <grammar name="person">             <entity name="age" type="public">                 <pattern>(?A!Age:\s)[1-9][0-9]?</pattern>             </entity>             </grammar>         </grammar></grammars> </pre>
	If this grammar is used to search the text
	Name: Simon. Age: 32. Address. 12 Fifth Street, Las Vegas.
	the text 32 is returned but 12 is ignored because it does not have the prefix "Age:", which is matched upon but excluded from the output.
(?A= componen	Define a component within an entity's definition. A component is a named part of an entity.
t:expr)	For example, the following grammar defines areacode and main as components:
	<pre><grammars></grammars></pre>
	<pre><grammar name="number">     <entity name="phone" type="public"></entity></grammar></pre>
	<pattern>(?A=areacode:[0-9]{3})-(?A=main:[0-9]{3}-[0-9]{4})</pattern>
	If the data is as follows
	The phone number is 408-555-1342.
	and the following configuration options are set
	<outputsimplematchinfo>false</outputsimplematchinfo>
	<enablecomponents>true</enablecomponents>
	then the output displays the areacode value 408 and the main value 555-1342 separately.

## **Token Properties**

Caution: Token properties will be deprecated in a future release. Users should use the equivalent

explicit regular expresions instead of token properties.

Operator	Match Pattern
(?A: {properties})	Matches a token that satisfies the list of properties provided. The properties are specified in a comma-separated list of one or more of the following:
	num, alpha_num
	<ul> <li>all_caps, mixed_case, capword</li> </ul>
	Any of these properties can be prefixed with the negation operator '!' for exclusion.

# **Example Grammar Files**

The following sample grammar files contains the gram\_edk\_place.xml grammar.

•	grammar.xml	269
•	grammar_include.xml	. 270
•	Example Grammar File to Match Months	270
•	Simplified Grammar File Containing a Dictionary of Place Names	.271
•	Simplified Grammar File Containing Patterns to Match Times of Day	. 272

### grammar.xml

```
<?xml version="1.0" encoding="UTF-8"?>
<!DOCTYPE grammars SYSTEM "../published/edk.dtd">
<!-- Sample Eduction grammar file showing all elements and attributes in the DTD --
>
<grammars debug="true" case="sensitive">
  <include path="grammar_include.xml" type="private">
    <publish name="grammar2/g2e2"/> <!-- publish previously private entity -->
  </include>
  <grammar name="grammar1" case="inherited" extend="disallow" debug="inherited">
    <extern name="grammar2"/> <!-- removes the need to refer explicitly to grammar2</pre>
-->
    <entity name="entity1" type="public" case="insensitive" extend="disallow"</pre>
debug="true">
    <!-- the following entity definitions are not useful but are provided only to
illustrate the options and combinations of elements and attributes available -->
    <pattern score=".1" case="insensitive" replace="replacechars" insert_</pre>
before="prefix " insert after=" suffix">cat</pattern>
    <pattern score=".2">sat</pattern>
    <entry headword="mat" score=".3" case="inherited" debug="inherited">
      <synonym case="inherited">rug</synonym> <!-- will locate rug but return mat -
->
```

### grammar\_include.xml

### **Example Grammar File to Match Months**

```
<entry headword="apr"/>
      <entry headword="Apr."/>
      <entry headword="apr."/>
      <pattern replace="May">[Mm]ay\.?</pattern>
      <entry headword="June">
         <synonym>Jun</synonym>
         <synonym>Jun.</synonym>
         <synonym>june</synonym>
         <synonym>jun</synonym>
         <synonym>jun.</synonym>
      </entry>
   </entity>
   <entity name="summer_month" type="private" case="insensitive">
      <entry headword="June"/>
      <entry headword="July"/>
      <entry headword="August"/>
      <entry headword="September"/>
   </entity>
   <entity name="month" type="public">
      <pattern>(?A^spring_month)</pattern>
      <pattern>(?A:summer_month)</pattern>
      <entry headword="September"/>
      <entry headword="October"/>
      <entry headword="November"/>
      <entry headword="December"/>
      <pattern>(?A^winter_month)</pattern>
      <!-- spelling mistakes -->
      <entry score="0.5" headword="Febuary"/>
   </entity>
</grammar>
```

```
</grammars>
```

### Simplified Grammar File Containing a Dictionary of Place Names

**Note:** The following grammar file is a simplified version provided for example purposes, rather than actual source code.

```
<entity name="city/spain" type="public">
        <entry headword="Barcelona"/>
        <entry headword="Ciudad Real"/>
        <entry headword="Granada"/>
        <entry headword="Madrid"/>
</entity>
</entity name="city/germany" type="headword">
        <entry headword="Berlin"/>
```

```
<entry headword="Frankfurt"/>
   <entry headword="München"/>
   <entry headword="Leipzig"/>
</entity>
```

# Simplified Grammar File Containing Patterns to Match Times of Day

**Note:** The following grammar file is a simplified version provided for example purposes, rather than actual source code.

```
<entity name="time_24_hour" type="public">
   <pattern>[01][0-9]:[0-5][0-9]</pattern>
   <pattern>2[0-3]:[0-5][0-9]</pattern>
</entity>
<entity name="time_all" type="public">
   <pattern>(?A:time_24_hour)</pattern>
   <entry headword="Midnight"/>
   <entry headword="midnight"/>
   <pattern>([1-9]|10|11|12) ?[ap]\.?m\.?</pattern>
</entity>
```

# **Eduction Grammar DTD**

The XML DTD describing the Eduction grammar (such as, edk.dtd) is as follows:

```
<!ELEMENT grammars (include*, grammar*)>
<!ATTLIST grammars
version CDATA #IMPLIED
case (sensitive|insensitive|inherited) "inherited"
debug (true false) "false"
>
<!ELEMENT include (publish*)>
<!ATTLIST include
path CDATA #REQUIRED
type (private|public) "public"
>
<!ELEMENT publish EMPTY>
<!ATTLIST publish
name CDATA #IMPLIED
>
<!ELEMENT grammar (extern*,entity+)>
<!ATTLIST grammar
name CDATA #REQUIRED
case (sensitive|insensitive|inherited) "inherited"
extend (append|replace|disallow) "disallow"
```

```
debug (true|false|inherited) "inherited"
>
<!ELEMENT extern EMPTY>
<!ATTLIST extern
name CDATA #REQUIRED
>
<!ELEMENT entity (entry*,pattern*)+>
<!ATTLIST entity
name CDATA #REQUIRED
type (private|public) "private"
case (sensitive|insensitive|inherited) "inherited"
extend (append|replace|disallow) "disallow"
debug (true|false|inherited) "inherited"
>
<!ELEMENT entry (headword?,synonym*)>
<!ATTLIST entry
headword CDATA #IMPLIED
score CDATA "1"
case (sensitive|insensitive|inherited) "inherited"
debug (true|false|inherited) "inherited"
>
<!ELEMENT headword (#PCDATA)>
<!ATTLIST headword
score CDATA "1"
case (sensitive|insensitive|inherited) "inherited"
>
<!ELEMENT synonym (#PCDATA)>
<!ATTLIST synonym
case (sensitive|insensitive|inherited) "inherited"
>
<!ELEMENT pattern (#PCDATA)>
<!ATTLIST pattern
score CDATA "1"
case (sensitive|insensitive|inherited) "inherited"
replace CDATA #IMPLIED
insert_before CDATA #IMPLIED
insert_after CDATA #IMPLIED
>
```

User Guide

# **Appendix 1: Eduction Lua Methods Reference**

This section describes the methods and parameters that you can use in your Lua post-processing scripts.

Method	Description
"addComponent"	Adds a new component to the match.
"getComponent"	Returns a specific component.
"getComponentCount"	Returns the total number of components in a match.
"getEntityName"	Returns the name of an entity in a match.
"getMatchedText"	Returns the input text for a match.
"getName"	Returns the name of a component.
"getOffset"	Returns the position of a match (in bytes).
"getOffsetLength"	Returns the position of a match (in characters).
"getOutputText"	Returns the output text for a match.
"getScore"	Returns the score of a match.
"getText"	Returns the text that is matched by a component.
"setEntityName"	Edits an entity name in a match.
"setMatchedText"	Edits the input text for match.
"setName"	Edits the name of a component.
"setOffset"	Edits the position of a match (in bytes).
"setOffsetLength"	Edits the position of a match (in bytes).
"setOutputText"	Assigns a new value to the output text for a match.
"setScore"	Edits the score of a match.
"setText"	Edits the text that is matched by a component.

# addComponent

Adds a new component to the match. For example, if your Eduction task returns an e-mail address as a match, you can use addComponent to extract the text after the @ symbol and add it as a DOMAIN component for the match.

You can also use addComponent to add metadata from other sources. For example, if you have extracted a place name, you can add components called "LATITUDE" and "LONGITUDE", and populate them with data from a different source, regardless of the fact that they were not components of the original text.

### **Syntax**

edkmatch:addComponent(name, offset, offsetLength)

### Arguments

Argument	Description
name	The name of the new component (for example, TOPIC, or SENTIMENT)
offset	The position of the text in the match to use as the new component (in bytes).
offsetLength	The position of the text in the match to use as the new component (in characters).

**Note:** f you are unsure of the correct offset or offsetLength, you can specify offset=0 or offsetLength=0.

### Returns

The new empty component object.

#### **Related Topics**

- "getName" on page 278
- "setName" on page 281
- "getText" on page 280
- "setText" on page 283

# getComponent

The getComponent method returns a specified component object. For example, if you have six components, you can return the fourth component by using edkmatch:getComponent(4).

**Note:** Lua index values start from 1, not from 0 as in most other programming languages. For example, to get the third component object in a list, you must enter edkmatch:getComponent(3).

### **Syntax**

edkmatch:getComponent(index)

### Arguments

Argument	Description
index	The number of the component to get.

### Returns

The component object at the specified index position in the match.

#### **Related Topics**

- "getName" on the next page
- "setName" on page 281
- "getText" on page 280
- "setText" on page 283

# getComponentCount

Returns the total number of components in a match.

### **Syntax**

```
edkmatch:getComponentCount()
```

### Returns

The number of components.

# getEntityName

Gets an entity name from a match.

### **Syntax**

```
edkmatch:getEntityName()
```

### Returns

The name of the entity in a match. You can use "setEntityName" to edit the name.

# getMatchedText

Returns the input text for a particular match, that is, the text **before** any normalization or modification that occurs as part of the extraction process.

### **Syntax**

edkmatch:getMatchedText()

### Returns

The input text for a match. You can use "setMatchedText" to edit the text.

#### **Related Topics**

• "getOutputText" on the next page

# getName

Retrieves the name of a component.

### **Syntax**

```
edkcomponent:getName()
```

### Returns

The component name. You can use "setName" to edit the component name.

# getOffset

Provides information on where in a document a particular match is found.

### **Syntax**

```
edkmatch:getOffset()
```

### Returns

The position of the match, in bytes. You can use "setOffset" to edit this information.

# getOffsetLength

Provides information on where in a document a particular match is found.

### Syntax

edkmatch:getOffsetLength()

### Returns

The position of the match, in characters. You can use "setOffsetLength" to edit this information.

# getOutputText

Returns the output text for a match, that is, the text **after** any normalization or modification that takes place as part of the extraction process.

### Syntax

```
edkmatch:getOutputText()
```

### Returns

The output text of a match. You can use "setOutputText" to edit the text.

#### **Related Topics**

• "getMatchedText" on the previous page

# getScore

Retrieves the score for a match.

### Syntax

```
edkmatch:getScore()
```

### Returns

The score for the match. You can use "setScore" to edit the score.

# getText

Returns the output text that is matched by a particular component.

### Syntax

edkcomponent:getText()

### Returns

The matched text for a specified component. You can use "setText" to edit the text.

# setEntityName

Edits the name of the entity that you retrieved by using "getEntityName".

### **Syntax**

```
edkmatch:setEntityName(new_name)
```

### Arguments

Argument	Description
new_name	The new name for the entity in the match.

### Returns

The new entity name.

# setMatchedText

Edits the input text that you retrieved by using "getMatchedText".

The input text is the text **before** any normalization or modification that takes place as part of the extraction process. By contrast, "setOutputText" enables you to edit the output text after any changes.

### **Syntax**

edkmatch:setMatchedText(new\_text)

### Arguments

Argument	Description
new_text	The new value that you want to assign to the input text.

### Returns

The new input text.

# setName

Edits the name of the component that you retrieved with "getName".

### **Syntax**

edkcomponent:setName(new\_name)

### Arguments

Argument	Description
new_name	The new name for the component.

### Returns

The new component name.

# setOffset

Edits the position of a match in a document.

### **Syntax**

```
edkmatch:setOffset(new_offset)
```

### Arguments

Argument	Description
new_offset	The new position of the match (in bytes).

### Returns

The new position of the match (in bytes).

#### **Related Topics**

• "getOffset" on page 278

# setOffsetLength

Edits the position of a match in a document.

### **Syntax**

edkmatch:setOffsetLength(new\_length)

### Arguments

Argument	Description
new_length	The new position of the match (in characters).

### Returns

The new position of the match (in characters).

# setOutputText

Edits the output text that you retrieved by using "getOutputText".

The output text is the text **after** any normalization or modification that takes place as part of the extraction process. By contrast, "setMatchedText" enables you to edit the input text before any changes are made.

### **Syntax**

edkmatch:setOutputText(new\_text)

### Arguments

Argument	Description
new_text	The new value that you want to assign to the output text for a match.

### Returns

The new output text.

# setScore

Edits the match score that you retrieved with "getScore".

### **Syntax**

```
edkmatch:setScore(new_score)
```

### Arguments

Argument	Description
new_score	The new score for the match.

### Returns

The new score for the match.

# setText

Edits the matched text for a particular component that you retrieved with "getText".

### Syntax

```
edkcomponent:setText(new_text)
```

### Arguments

Argument	Description
new_text	The new matched text for the component.

### Returns

The new matched text for the specified component.

User Guide

# Glossary

### Α

#### **ACI Server**

A server component that runs on the Autonomy Content Infrastructure (ACI).

#### Autonomy Content Infrastructure (ACI)

A technology layer that automates operations on unstructured information for cross enterprise applications, which enables an automated and compatible business-tobusiness, peer-to-peer infrastructure. The ACI allows enterprise applications to understand and process content that exists in unstructured formats, such as e-mail, Web pages, office documents, and Lotus Notes.

#### С

#### chunking

The process of dividing a sentence into a sequence of non-overlapping text regions, or chunks. See also: shallow parsing.

#### compiled grammar

A grammar file that has been compiled from XML into ECR file format using the Eduction command-line tool edktool, so that Eduction can use it directly. See also: XML, ECR file, grammar, standard grammar, user grammar.

#### connector

An HPE fetching solution (for example HTTP Connector, Oracle Connector, File System Connector and so on) that allows you to retrieve information from any type of local or remote repository (for example, a database or a Web site). It imports the fetched documents into IDX or XML file format and indexes them into IDOL server from where you can retrieve them (for example by sending queries to IDOL server).

#### Connector Framework Server (CFS)

Connector Framework Server processes the information that is retrieved by connectors. Connector Framework Server uses KeyView to extract document content and metadata from over 1000 different file types. When the information has been processed, it is sent to an IDOL server or Distributed Index Handler (DIH).

### D

#### database

An IDOL server data pool that stores indexed information. The administrator can set up one or more databases, and specifies how data is fed to the databases. By default IDOL server contains the databases Profile, Agent, Activated, Deactivated, News and Archive.

#### dictionary

An XML file that provides a vocabulary for an entity. Eduction uses the dictionary to scan a document and extract the defined entities that match the search pattern. See also: XML, entity, extraction.

#### DIH (Distributed Index Handler)

The Distributed Index Handler allows you to efficiently split and index extremely large quantities of data into multiple IDOL servers to create a completely scalable solution that delivers high performance and high availability. It provides a flexible way of transparently batching, routing, and categorizing the indexing of internal and external content into the IDOL server.

#### Ε

#### ECR file

ECR is a proprietary format for grammar files that Eduction can easily read at runtime. You

can write grammar files in XML, then use the Eduction command-line tool edktool to compile them into ECR format. See also: XML, compiled grammar.

#### Eduction

The process of extracting entities (patterns of text) from documents.

#### entity

In Eduction, an entity is a word, phrase, or block of information that the Eduction component can match and extract from documents. An entity can be a specific text string, such as a name, or it can be a pattern of text such as an address or phone number. You define the pattern in a grammar, which Eduction uses to find the entities in documents.

#### extraction

Eduction extracts entities from documents based on the rules you have created in your dictionaries and grammars, and returns an XML list of matches, or adds the matches to the source document as new fields. See also: XML, grammar, dictionary.

### F

#### fetch

The process of downloading documents from the repository in which they are stored (such as a local folder, Web site, database, Lotus Domino server, and so on), importing them to IDX format, and indexing them into an IDOL server.

#### fetch task

A group of settings that instruct a connector how to retrieve data from a repository. Connectors can run fetch tasks automatically, or in response to an action.

#### field

Fields define different parts of content in IDOL documents, such as the title, content, and metadata information.

#### G

#### grammar

In Eduction, a grammar is a pattern that defines an entity.

<u>|</u>\_\_\_\_

#### IDOL server

The HPE Intelligent Data Operating Layer (IDOL) server, which integrates unstructured, semi-structured and structured information from multiple repositories through an understanding of the content, delivering a real time environment in which operations across applications and content are automated, removing all the manual processes involved in getting the right information to the right people at the right time.

#### IDX

A structured file format that can be indexed into IDOL server. You can use a connector to import files into this format or you can manually create IDX files.

#### importing

After a document has been downloaded from the repository in which it is stored, it is imported to an IDX or XML file format. This process is called "importing".

#### index

The IDOL server data index contains document content and field information for analysis and retrieval.

#### indexing

The process of storing data in IDOL server. IDOL server stores data in different field types (such as, index, numeric and ordinary fields). It is important to store data in appropriate field types to ensure optimized performance.

### Κ

#### **KeyView**

The IDOL component that extracts data, including text, metadata, and subfiles from over 1,000 different file types.

#### L

#### License Server

License Server enables you to license and run multiple HPE solutions. You must have an HPE License Server on a machine with a known, static, IP address.

#### Lua

An embedded scripting language that you can use to write custom scripts to expand certain IDOL functionality.

#### Luhn algorithm

A formula used to validate identification numbers, such as credit card numbers and social security numbers. The formula checks for errors by performing mathematical operations in the number to calculate a number that must agree with the final digit of the number.

#### Μ

#### metadata

Data that describes and gives information about other data. For example, the metadata for a text document might include information about the author of the document, the date it was written, or a short summary.

### Ρ

#### parsing

The process of analyzing text according to the rules of a formal grammar.

#### pattern

A pattern is a description of the entity you want to extract, that enables Eduction to produce a list of matches based on that pattern. A pattern can explicitly list what Eduction should look for (for example, a list of names), or can specify in general terms what a match should look like (for example, phone numbers). See also: entity, extraction, grammar.

#### polarity scoring

A number, usually between 0.50 and 1.50, that represents the strength of the sentiment in the matched phrase.

#### precision

Precision is the percentage of extracted entities that are true entities. See also: recall.

### R

#### recall

The recall of an extraction is the percentage of matches that are actually returned, out of the total number of matches that should return in theory. See also: precision.

#### regular expressions

A string that allows you to define a particular string pattern in a concise format. In IDOL server, matching in Eduction and Connectors uses regular expressions to define what you want to match.

#### relevance

The similarity that a particular query result has to the initial query. IDOL server assigns

results a percentage relevance score according to how closely it matches the query criteria.

### S

#### sentiment analysis

A form of Eduction that identifies positive and negative sentiment in text.

#### shallow parsing

A form of sentence analysis that identifies the constituent parts of the sentence, such as noun phrases, but not their structure or their role in the sentence. See also: chunking.

#### standard grammar

Eduction includes a set of standard grammars that allow you to extract the most common entities, such as person, place, or company names, legal terms, addresses, dates, and times. See also: entity, compiled grammar, grammar, user grammar.

#### Т

#### tagging

The process of adding extra information to documents. The tag might be a category, or entities returned from Eduction. Tagging usually adds a field to a document, which you can use to search by the name of a tag.

#### tokens

IDOL Server stores document text as a series of tokens. Generally, a token is a word, but it can also include other strings of characters (such as a phone number or e-mail address).

#### U

#### user grammar

XML files created by the user that describe entities that can locate patterns in text using the Eduction grammar language.

### X

#### XML

Extensible Markup Language. XML is a language that defines the different attributes of document content in a format that can be read by humans and machines. In IDOL server, you can index documents in XML format. IDOL server also returns action responses in XML format.

# **Send Documentation Feedback**

If you have comments about this document, you can contact the documentation team by email. If an email client is configured on this system, click the link above and an email window opens with the following information in the subject line:

#### Feedback on User Guide (Eduction 11.1.0)

Just add your feedback to the email and click send.

If no email client is available, copy the information above to a new message in a web mail client, and send your feedback to AutonomyTPFeedback@hpe.com.

We appreciate your feedback!